Framework for Teacher Evaluation

The Teacher Evaluation Process Guide





2015-2016

The Howard County Public School System ii September 2015

Table of Contents

This is an interactive Table of Contents. If you would like to go to any item listed, simply click anywhere on the line it is referenced and you will be taken to that item.

| Background | 1 |
|---|----|
| Overview | 2 |
| Changes in the Teacher Evaluation Process | 2 |
| Exempt and Pilot Teacher Groups 2015-2016 | |
| Frequency of Evaluation | |
| Final Evaluation | |
| Roles, Responsibilities, and Resources | |
| Evaluation Timeline | |
| Observation | |
| | |
| Professional Practice (Domains 1-4) | |
| Domain 1: Planning and Preparation | |
| Domain 2: The Classroom Environment | |
| Domain 3: Instruction | |
| Domain 5: Student Growth | |
| Student Learning Objectives (SLOs) | |
| Teachscape® Reflect System | |
| • | |
| Uploading SLO Artifacts | |
| Observations | |
| Uploading Artifacts for Domain 1 or 4 | |
| Viewing Assessment and Summative Reports | |
| Goal Setting Conference | |
| Final Evaluation Conference | |
| Scoring System | |
| Overall Rating | |
| Evaluation Summary Report Sample | 36 |
| Highly Effective Sample | |
| Highly Effective-Full Summary Sample | |
| Action Plan Process | 43 |
| Timeline for Non-tenured Teachers | 44 |
| Timeline – Year 1 Tenured Teachers | |
| Timeline – Year 2 | 48 |
| Certification Information | 49 |

Table of Contents (cont.)

This is an interactive Table of Contents. If you would like to go to any item listed, simply click anywhere on the line it is referenced and you will be taken to that item.

| Supports for Non-Tenured Teachers | 51 |
|--|----------|
| Professional Learning Opportunities for all Staff | 52 |
| Supplemental Guidance for Evaluating Early Childhood Special Education Teachers | 55 |
| Domain 1: Planning and Preparation Domain 2: The Classroom Environment Domain 3: Instruction Domain 4: Professional Responsibilities | 60 63 |
| Supplemental Guidance for Evaluating Occupational Therapist (OT), Physical Therapist (PT), Speech Language Pathologist (SLP), Vision, Hearing, and Adaptive Physical Education (APE) Staff | 69 |
| Domain 1: Planning and Preparation Domain 2: The Classroom Environment Domain 3: Instruction Domain 4: Professional Responsibilities | 72 74 |
| 2013 Charlotte Danielson <i>The Framework for Teaching Evaluation Instrument</i> | 79 |

Background

In 1997, the Howard County Public School System (HCPSS) implemented *The Framework for Excellence in Teaching and Learning*, a new teacher evaluation system based on Charlotte Danielson's *Framework for Teaching*. The HCPSS version, which added an Interpersonal Skills domain and minor other adjustments to Danielson's original, served as a self-assessment rubric to guide teachers and administrators in goal-setting and reflective practices as part of the professional growth and evaluation process.

In 2007, the *Framework for Excellence in Teaching and Learning* was revised to include clarifying language and the addition of an indicator to underline the HCPSS's commitment to cultural proficiency. Later, a workgroup convened to modify the evaluation process and streamline the forms and evaluation options.

The Maryland Education Reform Act of 2010 created a new expectation for Maryland educators: to demonstrate effectiveness, teachers and principals must show they can successfully improve student learning. The law established that student growth would become a significant factor in the evaluation of teachers and principals. Signaling its commitment to ensuring that all students are college and career ready, the Maryland State Department of Education (MSDE) made the development of a teacher and principal evaluation system central to its Race to the Top Application in May 2010. Under MSDE guidelines, Local Education Agencies (LEAs) were given the choice to use the State's teacher evaluation model or develop their own. MSDE guidelines included the requirement that 50% of a teacher's evaluation be based on evidence of professional practice and 50% on student growth measures. MSDE further clarified that, within student growth, 20% of a teacher's evaluation consists of growth in student learning as measured by the Maryland School Assessment (MSA) (for teachers of state assessed courses grades 4-8). For high school teachers of Maryland High School Assessed (HSA) courses, the HSA must be a component of their evaluation for student growth. This does not apply to co-teachers of HSA courses. In the future, LEAs will transition to the Partnership for Assessment of Readiness for College and Careers (PARCC) assessments to measure student learning in place of the MSA and HSA.

The HCPSS has adopted the 2013 Charlotte Danielson *Framework for Teaching* as the foundation for the professional practice component of the model. Information about the Danielson Framework can be found at http://www.danielsongroup.org. Resources to support the HCPSS Teacher Evaluation Process can be found at https://staff.hcpss.org.

Workgroups consisting of teachers, school administrators, Department of Education staff, and Howard County Educator Association (HCEA) and Howard County Administrators Association (HCAA) representatives took part in designing the HCPSS teacher evaluation model. The HCPSS submitted its model to MSDE in December 2012 and it was subsequently approved. One hundred and twenty teachers across ten schools participated in a pilot of the new teacher evaluation model in the 2012-2013 school year. The evaluation model was refined as a result of the feedback from the pilot schools. The 2013-2014 school year marked the first year of the systemwide implementation of this teacher evaluation process.

Overview

This HCPSS Framework for Teacher Evaluation Process Guide outlines the processes and tools to be used in the teacher evaluation process and includes rubrics that paint a vivid portrait of effective practice. The evaluation process is designed to promote rigorous standards of professional practice and encourage professional learning. When used as the foundation for mentoring, professional learning and evaluation processes, it will assist teachers in becoming more effective practitioners and lead to increased student achievement.

This guide includes explanations of:

- Changes in the Teacher Evaluation Process
- Changes in the HCPSS Teacher Evaluation Process
- The teacher evaluation process
- Teacher observation processes
- The 2013 Charlotte Danielson Framework for Teaching (Domains 1-4)
- Student Growth (Domain 5)
- Teachscape® Reflect System
- Processes for supporting and evaluating teachers who have been rated as ineffective
- Teacher Certification
- Supports for non-tenured staff
- Professional learning opportunities

Changes in the Teacher Evaluation Process

All school districts in Maryland were required to implement a new teacher evaluation system that accounts for both professional practice and student growth in compliance with federal and state mandates. Each district was given the option of developing its own evaluation within certain state mandated guidelines or choosing the MSDE developed evaluation. The HCPSS chose to develop its own evaluation within state mandated guidelines.

The evaluation process assesses professional practice using the 2013 Charlotte Danielson *Framework for Teaching*. This is an update of the framework used to develop the evaluation system previously used in the HCPSS. The use of the 2013 Framework allows us to benefit from ongoing national research on teacher practice and use resources that have been developed across the country to support professional growth.

The HCPSS Teacher Evaluation Process involves goal setting, mid-year review, and final evaluation components. To assist with the processes of setting goals, assessing performance, and demonstrating growth, this document includes the 2013 Charlotte Danielson *The Framework for Teaching Evaluation Instrument*. The instrument contains rubrics to be used in observation and artifact collection that describe the level of teacher performance in each Domain area. The requirements for a new teacher evaluation process align the expectations for effective teacher practice with high expectations for student growth. Student growth is evidenced with multiple data points over a specified period of time in addition to periodic state assessments.

Table 1 shows the evaluation model for all eligible teachers for the 2015-2016 school year. In subsequent years, the Student Growth component will include state mandated assessment data.

Table 1

| | Most Teachers | Percentage |
|-----------------------------|------------------------------------|------------|
| Professional Practice: | Planning and Preparation | 12.5% |
| The Danielson Framework 50% | The Classroom Environment | 12.5% |
| | Instruction | 12.5% |
| | Professional Responsibilities | 12.5% |
| Student Growth 50% | Student Learning Objectives (SLOs) | 25% |
| | Student Learning Objectives (SLOs) | 25% |

For the 50% of the evaluation that measures student growth, this model places the most emphasis on Student Learning Objectives (SLOs) tied to the Maryland College and Career-Ready Standards. SLOs will be selected or generated by teachers in collaboration with evaluators.

Additional Changes

Evaluation Processes

- Every teacher will be evaluated every year. All teachers will be reassessed on student growth goals each year (Domain 5).*
- Classroom observation is the only evaluation option for assessing professional practice in Domains 2 and 3. Teacher provided artifacts will be used to assess Domains 1 and 4
- A teacher's final evaluation consists of his/her level of performance within the 2013 Charlotte Danielson *Framework for Teaching* (50% Domains 1-4) and measures of student growth (50% Domain 5).
- The final evaluation will be determined using a scoring system with weighted ratings for Domains 1-5.
- A teacher's final evaluation will result in a performance rating of highly effective, effective, or ineffective.

Evaluation Tools

- Use of the 2013 Charlotte Danielson *Framework for Teaching* http://danielsongroup.org/framework/ as the foundation for growth in professional practice.
- Use of the 2013 Charlotte Danielson *Framework for Teaching Evaluation Instrument* (rubric) to guide assessment of teacher performance levels within the four domains for professional practice.
- Use of the Teachscape® Reflect System
 https://sso.teachscape.com/web/idp?nexturl=http://login.teachscape.com/web/
 to record the goal setting, mid-year, and final evaluation conferences, receive feedback on targets for growth in professional practice and SLOs, and post data, evidence, and artifacts related to components of student growth and the components of Domains 1 and 4.

Exempt and Pilot Teacher Groups 2015-2016

In the 2015-2016 school year, almost all teaching positions will be evaluated using the process outlined in this guide. The following job categories will **NOT** be included in the HCPSS Teacher Evaluation Process for the 2015-2016 school year:

- Teachers with less than a .5 assignment
- Elementary and Secondary Literacy Coaches
- Elementary Math Coaches
- Alternative Education Teachers
- Pupil Personnel Workers

The following staff will continue using the teacher model that includes one SLO for IEP compliance:

• Secondary Non-Teaching Special Education Instructional Team Leaders/Instructional Support Teachers

The following staff will continue using the 2013 Charlotte Danielson Framework for Teaching http://danielsongroup.org/framework/ for professional practice and pilot staff learning objectives:

• Secondary Non-Teaching Technology Teachers

The following staff members will use the 2013 Charlotte Danielson Framework for Teaching <u>Instructional Specialist Rubrics for Professional Practice</u> and will continue to pilot staff learning objectives:

- Elementary Reading Support Teachers
- Elementary Math Support Teachers
- Secondary Math Instructional Support Teachers

The following staff members will pilot Professional Practice Rubrics adapted in collaboration with the Danielson Group and staff/student learning objectives:

- Psychologists
- School Counselors

Frequency of Evaluation

Teachers will be evaluated on a yearly basis consistent with the terms and conditions set forth in this guide. Principals determine the evaluation cycle of their teachers. The evaluation requirements may need to be modified in any given year based upon circumstances.

Classroom observations of teacher's professional practice will be conducted by non- evaluative and evaluative observers who have completed training that includes identification of teaching behaviors that result in student growth. Classroom observations play a role in the evaluation system, at a minimum, in the following ways:

- An evaluation of a teacher's professional practice will be based on at least two (2) observations during the school year.
- An evaluation report that evaluates a teacher as ineffective includes at least one (1) observation by an individual other than the immediate supervisor.

All tenured teachers will be formally evaluated each year.

On a 3-year evaluation cycle, tenured teachers will be assessed on both professional practice and student growth. Tenured teachers will be evaluated at least once annually in the following ways:

- In the first year of the evaluation cycle, tenured teachers will be evaluated on both professional practice and student growth.
- If in the first year of the evaluation cycle a tenured teacher is determined to be highly effective or effective, then in the second year of the evaluation cycle, the tenured teacher will be evaluated using the professional practice rating from the previous year and student growth based on the most recent available data.
- If in the second year of the evaluation cycle a tenured teacher is determined to be highly effective or effective, then in the third year of the evaluation cycle, the tenured teacher will be evaluated using the professional practice rating from the previous year and student growth based on the most recent available data.
- At the beginning of the fourth year, the evaluation cycle will begin again as described above.
- In any year, a principal may determine or a tenured teacher may request that the evaluation be based on a new review of professional practice along with student growth.

All non-tenured teachers will be formally evaluated each year. During the first three (3) years of a teacher's evaluation cycle, he/she will be assessed in both professional practice and student growth.

Non-tenured teachers and teachers rated as Ineffective.* All non-tenured teachers and tenured teachers rated as ineffective will be assessed annually on student growth and professional practice.

*See pages 45-50 for Action Plan Process

Final Evaluation

The final evaluation report will be completed and shared with the teacher who is the subject of the evaluation.

Prior to the end of the school year, teachers will have access to their evaluation report in the Teachscape® Reflect system prepared by their evaluators within five (5) school days after it is completed, but not later than the last duty day for ten-month teachers. The report will provide an opportunity for written comments and reactions by the teacher who was evaluated and will include a statement that indicates, "The electronic signature of the teacher does not necessarily indicate agreement with the evaluation report."

No evaluation report will be submitted to the Office of Human Resources at the Department of Education, placed in the teacher's file, or otherwise acted upon without a prior conference with the teacher. All evaluation documentation including the Evaluation Summary Report will be housed in the Teachscape® Reflect system. It is not necessary to send copies of final Evaluation Summary Reports to Human Resources. Teachers have access to all evaluation documentation through their Teachscape® Reflect account throughout the school year. Teachers and administrators may download and print the forms for their own records if they choose.

Roles, Responsibilities, and Resources

In most cases the principal is the evaluator for each teacher and must sign off on the final evaluation document. The principal may assign an Assistant Principal to support the evaluation process. The primary evaluator for some staff members may be the appropriate program coordinator (e.g., Psychologists, Reading Support Teachers, Math Support Teachers, Math Instructional Support Teachers)

Process for all teachers in a full evaluation year: Evaluation of Professional Practice (Domains 1-4) and Student Growth (Domain 5) The role of the evaluator/designated evaluator with respect to teachers/staff who are assessed for both professional practice and student growth:

- The evaluator conducts a goal-setting conference at the beginning of year, no later than October 20th.
- In collaboration with the teacher, the evaluator:
- Acknowledges language boldly highlighted on top of teacher workflow that informs whether he/she is in a Full Evaluation or SLO only cycle this year.
- Reviews and approves the teacher's Student Learning Objective(s) (SLOs) which the teacher has completed in the Teachscape® Reflect system.
- The evaluator conducts observations. Observations may be announced or unannounced.
- The evaluator conducts a minimum of two (2) observations for tenured teachers, one each semester.
- The evaluator conducts a minimum of four observations for non-tenured teachers, two (2) each semester. At least one (1) observation may be conducted by curricular program staff.
- The evaluator conducts a mid-year review conference to monitor progress and provide feedback on all goals.
- The evaluator schedules a final evaluation conference with the teacher at the end of the school year.
- No later than five (5) days prior to the final evaluation conference, the teacher finalizes the uploading of artifacts as documentation of their level of performance in each component for Domain 1 (Planning and Preparation) and Domain 4 (Professional Responsibilities) as well as documentation to show student achievement of the SLO targets. Artifacts may be uploaded throughout the school year. At least one (1) artifact for each component in Domains 1 and 4 must be uploaded in the Teachscape® Reflect system.
- The evaluator conducts a final evaluation conference with the teacher to review the artifacts for Domains 1 and 4, the Student Growth components of the evaluation, and the teacher's final Evaluation Summary Report in the Teachscape® Reflect system. All evaluation forms will be stored electronically in the Teachscape® Reflect system. Teachers and administrators may download and print the forms for their own records if they choose.
- The principal and teacher both provide electronic signatures on the final evaluation in the Teachscape® Reflect system. The report will provide an opportunity for written comments and reactions by the teacher who was evaluated and will include a statement that indicates, "The electronic signature of the teacher does not necessarily indicate agreement with the evaluation report."

Process for tenured teachers who are not in a full evaluation year: Evaluation of Student Growth (Domain 5) The role of the evaluator/designated evaluator with respect to teachers who are formally assessed for Student Growth:

- All classroom teacher shall complete annually, in consultation with the primary evaluator, the SLO Form. SLOs are submitted between September 20th and October 20th each year. Revision will be approved by the primary evaluator and finalized within 10 calendar days after mutual agreement is reached, but no later than October 31st.
- In collaboration with the teacher, the evaluator:
- Reviews and approves the teacher's SLOs which the teacher has completed in the Teachscape® Reflect system.
- The evaluator conducts a mid-year evaluation conference to monitor progress and provide feedback.
- The evaluator schedules a final evaluation conference with the teacher at the end of the school year. The teacher uploads documentation to show student achievement of the SLO targets no later than five (5) days prior to the final evaluation conference.
- The evaluator conducts a final evaluation conference with the teacher to review the Student Growth components of the evaluation and also review the teacher's final Evaluation Summary Report in the Teachscape® Reflect system. All evaluation forms will be stored electronically in the Teachscape® Reflect system. Teachers and administrators may download and print the forms for their own records if they choose.
- The principal reviews the final Evaluation Summary Report.

Process for teachers who are out on leave for a significant portion of the school year.

• The principal and teacher both provide electronic signatures on the final evaluation in the Teachscape® Reflect system. The report will provide an opportunity for written comments and reactions by the teacher who was evaluated and will include a statement that indicates, "The electronic signature of the teacher does not necessarily indicate agreement with the evaluation report."

Due to unforeseen circumstances or use of sick, maternity or family leave, a teacher may be out of the classroom for an extended period of time. Situations such as these may make it difficult for school administrators to conduct the required number of observations or create a situation where a substitute teacher provided a significant portion of the instruction for SLO targets in the period between October 1st and March 30th.

.....

In such cases, a principal may choose to defer the teacher's evaluation to the following school year. To accomplish this the principal will:

- Keep the appropriate Administrative Director informed.
- Notify the teacher of the change in his/her evaluation cycle.
- Enter a brief comment on the principal's electronic signature page in the Teachscape® Reflect system indicating the deferral of the evaluation process and related circumstances and have the teacher do the same on his/her electronic signature page. Note that teachers who do not have scores entered for Domain 1 or 4 and/or SLO attainment will likely have a rating of Ineffective on their final Evaluation Summary Report in the Teachscape® Reflect system. The principal's comments should address this.
- Principals may make note of any areas of concern, if needed, in the comment section of the relevant Domain or SLO evaluation screens or the electronic signature page in the Teachscape® Reflect system.

Below are some possible scenarios related to SLOs which may occur and the decision and rationale for how the situation should be handled. Principals with questions or concerns should address those directly with their respective Administrative Director.

Table 2

| Scenario | Decision and Rationale |
|--|--|
| A teacher is hired in November of the current school year in an area where two (2) SLOs are required. | This teacher will be required to complete SLOs for the current school year, but will have a few options as to how this is accomplished. First, s/he may use already collected baseline data for assigned students if the data aligns to the current SLO. It is suggested that if s/he uses a pre-existing SLO and baseline data that s/he administer a short, informal assessment to students to ensure that the baseline is relatively accurate. This teacher may also design his or her own SLO and collect baseline data based on this developed SLO. However, the defined targets should be adjusted to account for the instructional time that a teacher missed with the students; not based on 180 days. |
| A teacher is hired after the LAST day of the first semester in the current school year in an area where two (2) SLOs are required. | Teachers in this scenario will NOT be required to have an SLO count towards their overall evaluation. Their evaluation will be totally comprised of Professional Practice. There will be training modules developed to help late hires understand SLOs; this will be part of their orientation. A teacher who has been transferred and has experience completing SLOs may be allowed to complete SLOs covering a shorter time period (e.g., instructional interval of a marking period). For teachers who choose to complete SLOs, only the attainment categories of "Partial" or "Full" Attainment are possible. |
| A teacher is out on extended leave (i.e., six (6) weeks or longer) that was approved, but unexpected. | An SLO revision form will be developed for such situations that will allow for the teacher and evaluator to revise the SLO upon the teacher's return. The SLO revision form will include options related to either adapting targets and/or revising measures used to demonstrate student growth. |

Evaluation Timeline

Table 3

| Timeline | Action | Admin. | Teacher in a Full Evaluation Year Assessed in Professional Practice and Student Growth | Teacher Assessed in Student Growth Only | Evaluation Document |
|---|--|--|--|---|--|
| Between September 20 th October 20 th | Goal Setting Conference | Affirms whether teacher is in Full or SLO ONLY Evaluation Cycle and reviews and approves SLO(s) | Sets annual SLO targets in collaboration with evaluator. | Creates SLO(s) | Completes SLO Forms in Teachscape® Reflect system |
| Fall Semester | Demonstrate critical attributes through observation; collect artifacts | Observes; collects evidence and artifacts | Prepares for observation(s); collects artifacts; Teachers of PARCC & HSA assessed courses verify student rosters. Implements lessons and assessments; collects student progress data | Teachers of PARCC & HSA assessed courses verify student rosters; Implements lessons and assessments; collects student progress data | Observation Assessment in Teachscape® Reflect |
| By January 31 st | Mid-Year Progress Review | Reviews teacher's progress in Professional Practice and/or Student Learning Objectives | Confirms/ revises goals; reflects on progress towards Student Learning Objectives; brings artifacts and data to support progress | Reflects on progress towards Student Learning Objectives; brings artifacts and data to support progress | Mid-year Review in Teachscape® Reflect system |
| Spring Semester | Demonstrate critical attributes through observation; collect artifacts | Observes; collects artifacts | Prepares for observation(s); collects artifacts | Implements lessons and assessments; collects student progress data | Observation Assessment in Teachscape® Reflect system |
| By the End of the School Year | Final Evaluation Conference | Completes final evaluation using Teachscape® Reflect system and shares the evaluation with the teacher | Presents documentation of professional practice goal achievement, student performance data, and prepares an oral reflection to share with the evaluator | Presents documentation of student performance data; reflects on teaching | 2013 Charlotte Danielson Framework for Teaching Evaluation Instrument; Final Evaluation Form in Teachscape® Reflect system |

Observation

Definition

An observation is defined as a formal assessment of a teacher's performance in Classroom Environment (Domain 2) and Instruction (Domain 3) conducted by the principal, assistant principal, or any other certificated-supervisory personnel as approved by the Superintendent/designee. Classroom observations of teachers' professional practice will be conducted by certificated-supervisory personnel who have completed training that includes identification of teaching behaviors that result in student growth. Teachers will be informed, in writing, if they will be formally evaluated in a given year. Support received from resource teachers, new teacher mentors, discipline-specific support teachers and any other teacher level position will be intended solely for the purpose of helping the teacher improve. Historical options for evaluation (Professional Portfolio, Peer Coaching and Cooperative Program Review) have been replaced by Observation and artifacts as the only form of assessment for Professional Practice (Domains 1-4). The observation typically occurs in a classroom or teaching area in which the teacher facilitates teaching and learning with a group of students. An observation generally should last an entire instructional period. An observation, announced or unannounced, will be conducted with the full knowledge of the teacher.

The Observation Assessment summary report will be accessible in Teachscape® Reflect to the teacher within five (5) school days after the observation. A post-observation conference will be held at the request of the teacher or observer. When the Observation has been confirmed by the observer, the teacher will provide an electronic signature in Teachscape® Reflect by clicking on the "Acknowledge" tab.

Figure 1



A statement will be included that indicates that the signature of the teacher does not necessarily indicate agreement with the Observation Assessment summary report. The individual being observed will have an opportunity to provide written comments and responses by uploading a document in the Teacher Post-Observation Artifacts area of the Observation Assessment or within the box provided at the signature prompt. A teacher receiving an unsatisfactory rating in any component will receive a written explanation of the reasons for the unsatisfactory and written recommendations for improvement.

Description

An announced observation includes:

- A **pre-observation conference** for a discussion of the teacher's proposed lesson or activity and how selected professional learning goals will be addressed. This conference may be a formally scheduled meeting between the teacher and observer or may be a more informal exchange (either verbal or written). The observer and teacher may discuss areas on which to focus that relate to school improvement goals, the teacher's professional goals, and the process that will be used to record data and observations of teacher and student behaviors.
- An *observation of the lesson or activity* consists of a description of observable evidence/data of teacher and student behaviors, followed by alignment of the recorded evidence with the Domains, components, and elements of the 2013 Charlotte Danielson *Framework for Teaching* using the observation workflow in the Teachscape® Reflect system. The evaluator rates the evidence using the 2013 Charlotte Danielson *Framework for Teaching Evaluation Instrument* to determine levels of performance. The observer completes the workflow by identifying areas of strength, areas for growth, recommendations and comments as appropriate.
- A *post-observation conference* will provide the opportunity for the teacher and observer to share reactions to the lesson, reflect, and set goals using the 2013 Charlotte Danielson *Framework for Teaching Evaluation Instrument* and following learning-focused conversation protocols. The observer may offer suggestions for improvement and discuss progress within Professional Practice (Domains 1-4) and Student Growth (Domain 5) as appropriate.

An unannounced observation includes:

• An *observation of the lesson or activity* includes a description of observable evidence/data of teacher and student behaviors, followed by alignment of the recorded evidence with the Domains, components, and elements of the 2013 Charlotte Danielson *Framework for Teaching* using the observation workflow in the Teachscape® Reflect system. The observer rates the evidence using 2013 Charlotte Danielson *The Framework for Teaching Evaluation Instrument* to determine levels of performance. The observer completes the workflow by identifying areas of strength, areas for growth, recommendations and

- comments as appropriate.
- A *post-observation conference* will provide the opportunity for the teacher and observer to share reactions to the lesson, reflect, and set goals, using the 2013 Charlotte Danielson *The Framework for Teaching Evaluation Instrument* and following learning-focused conversation protocols. The observer may offer suggestions for improvement and discuss progress within Professional Practice (Domains 1-4) and Student Growth (Domain 5) as appropriate.

Professional Practice (Domains 1-4)

The 2013 Charlotte Danielson *Framework for Teaching* encompasses Professional Practice across four domains: Planning and Preparation, The Classroom Environment, Instruction, and Professional Responsibilities. Teachers are assessed in all four domains of professional practice during full evaluation years. A rating will be assigned to each Domain area using observation, artifacts, and other qualitative tools that are the basis for decision-making.

The following pages contain the components, elements and examples of evidence/artifacts.

The sample artifacts and evidence listed below are illustrative in nature and **do not** represent a comprehensive list. Artifacts for Domains 1 and 4 will be evaluated based upon the rubrics in the Framework for Teaching Evaluation Instrument.

| Domain 1: Planning and Preparation | | | |
|--|--|--|--|
| Component/Element | Possible Evidence/Artifacts | | |
| 1a. Demonstrating Knowledge of Content and Pedagogy Content knowledge, Prerequisite relationships, Content pedagogy | Unit plans, lesson plans, and/or assignments incorporating best practices Sharing of content knowledge with peers Pre-service and in-service training transcripts Active involvement in Professional Learning Communities (logs, team agendas) A teacher-developed list of common student misperceptions | | |
| 1b. Demonstrating Knowledge of Students Child development, Learning process, Special needs, Student skills, knowledge and proficiency, Interests and cultural heritage | Unit plans, lesson plans, and/or assignments Communication with families Instructional grouping techniques Completed student profile worksheets Index cards with student information Lesson plans reflecting differentiated instruction, awareness of students needing accommodations and developmental and cognitive readiness | | |
| 1c. Setting Instructional Outcomes Value, Sequence and alignment, Clarity, Balance, Suitability for diverse learners | Unit plans and/or lesson plans (show relationship to district curriculum and state standards) Curriculum map Evidence of modified curriculum (intervention plans, IEPs, enrichment) PLC/Team agendas and minutes that include unit/lesson planning notes | | |
| 1d. Demonstrating Knowledge of Resources For classroom, To extend content knowledge, For students | Unit plans and/or lesson plans Evidence of collaboration and learning with peers and colleagues Record of human resources used (i.e., speakers, parent volunteers, civic groups, museums, classroom visitors, field trips) Demonstration/use of school/community resources List of resources with varying levels to accommodate students | | |
| 1e. Designing Coherent Instruction Learning activities, Instructional materials and resources, Instructional groups, Lesson and unit structure | Unit plans and/or lesson plans showing progression of conceptual complexity Curriculum map Teacher and student reflection of lessons, learning, or feedback (written or oral) Intellectually challenging tasks Differentiated materials Meaningful/respectful tasks | | |
| 1f. Designing Student Assessments Congruence with outcomes, Criteria and standards, Formative assessments, Use for planning | Varied assessment techniques meeting all learning styles Performance assessment tasks Rubrics Student-designed assessment Assignments and assessments including standards that are clearly identified | | |

| Domain 2: The Classroom | m Environment |
|--|--|
| Component/Element | Possible Evidence/Artifacts |
| 2a. Creating an Environment of | Interactions between teacher and students and among students |
| Respect and Rapport | |
| Teacher interaction with students, | |
| Student interaction with students | |
| 2b. Establishing a Culture for | Student pride in work |
| Learning | Energy and commitment of the teacher |
| Importance of content, Expectations for | |
| learning and achievement, Student pride in | |
| work | |
| 2c. Managing Classroom Procedures | Efficient functioning of the classroom |
| Instructional groups, Transitions, Materials | Organization of supplies/resources |
| and supplies, Non- instructional duties, | Smooth transitions |
| Supervision of volunteers and | Effective use of adults in the classroom |
| paraprofessionals | |
| 2d. Managing Student Behavior | Student conduct |
| Expectations, Monitoring behavior, | Teacher response to student behavior |
| Response to misbehavior | |
| 2e. Organizing Physical Space | Physical space is conducive to instruction |
| Safety and accessibility, Arrangement of | Safety guidelines/regulations are adhered to |
| furniture and resources | |

| Domain 3: Instruction | |
|--|--|
| Component/Element | Possible Evidence/Artifacts |
| 3a. Communicating with Students Expectations for learning, Directions and procedures, Explanations of content, Use of oral and written language | Clarity of teacher directions and explanations |
| 3b. Using Questioning and Discussion Techniques Quality of questions, Discussion techniques, Student participation | Quality and rigor of teacher and student questions and of the discussion High-level questions posed for all students Various techniques employed to maximize participation |
| 3c. Engaging Students in Learning Activities and assignments, Student groups, Instructional materials and resources, Structure and pacing | Quality of student activities Structure and pacing of the lesson A variety of cooperative/interactive learning processes |
| 3d. Using Assessment in Instruction Assessment criteria, Monitoring of student learning, Feedback to students, Student self-assessment and monitoring | Students receiving effective feedback Students engaged in self- and peer-assessment Teacher monitoring of student learning |
| 3e. Demonstrating Flexibility and Responsiveness Lesson adjustment, Response to students, Persistence | Teacher adjustment to lesson as appropriate Teacher response to student interests |

| Domain 4: Professional Responsibilities | | | |
|---|--|--|--|
| Component/Element | Possible Evidence/Artifacts | | |
| 4a. Reflecting on Teaching Accuracy, Use in future teaching | Post-observation conference discussion notes Written reflection on a lesson taught Lesson plans with reflective notations Pre- and post tests with explanations of student misconceptions Anecdotal records Student survey/feedback on a lesson/unit Audio/video tape of class lesson used for reflection Samples of student work with reflective notes | | |
| 4b. Maintaining Accurate Records Student completion of assignments, Student progress in learning, Non- instructional records | Instructional and non-instructional records Student progress data Anecdotal notes of student participation/responses Grade book Seating chart that is up-to-date Lesson plan book/instructional files Relevant student information | | |
| 4c. Communicating with Families About instructional program, About individual students, Engagement of families in instructional program | Teacher interaction with families at school events Parent newsletter Notes to parents Copies of Emails/letters to parents Homework that invites parent involvement Teacher webpages Parent conference summaries Parent night participation | | |
| 4d. Participating in a Professional Community Relationships with colleagues, Participation i school projects, Involvement in culture of professional inquiry, Service to school | Teacher participation in school events Teacher collaboration with colleagues Meeting agendas/minutes School committee participation/leadership List of school and district committee involvement Log of service to the profession Record of outside activities teacher has sponsored Supplemental assignments Volunteer and supervision activities | | |
| 4e. Growing and Developing Professionally Enhancement of content knowledge and pedagogical skill, Receptivity to feedback from colleagues, Service to the profession | | | |
| 4f. Showing Professionalism Integrity/ethical conduct, Service to students, Advocacy, Decision-making, Compliance with school/district regulations | Teacher conduct in team and faculty meetings Professional organization leadership roles Leadership roles in the school or in the community | | |

The sample artifacts and evidence listed below are illustrative in nature and do not represent a comprehensive list.

| Domain 5: Student Growth | | | |
|--|--|--|--|
| Component/Element | Possible Evidence/Artifacts | | |
| 5a. Increases Proficiency in Common Core State Standards in Literacy Reading, Writing, Speaking and Listening, Differentiation | Student work: Student portfolios/journals Student work folders Classwork and/or group work Student projects | | |
| 5b. Increases Proficiency in Common Core State Standards in Mathematical Practices | Rubrics: Literacy and writing rubrics with samples District approved content rubrics Team created rubrics Teacher created rubrics | | |
| Overarching Habits, Reasoning and Explaining, Modeling and Using Tools, Seeing Structure and Generalizing, Differentiation | Standardized pre- and post-assessments Locally designed quizzes, tests, performance tasks, assignments, and inventories Formative classroom-based assessment tools developed to show | | |
| 5c. Increases Proficiency in Creative Problem Solving in Support of Maryland Stem Standards of Practice Understanding Challenges, Generation of Ideas, Preparation of Action, Application of Technology, Differentiation | growth Common team assessments Authentic and performance-based assessments Online activity data Peer and student self-assessment data Informal checks for understanding | | |
| 5d. Increases Proficiency in Content Assessments, Performance-Based Tasks, Differentiation | Data Discussion Artifacts: Analysis of student work Classroom Focused Improvement Process notes and/or plans Academic behavior data Social/emotional growth data | | |
| | Teacher Artifacts: | | |

Student Learning Objectives (SLOs)

A Student Learning Objective (SLO) is a specific, rigorous, long-term goal for groups of students and represents important learning during an interval of instruction. Student Learning Objectives (SLOs) are developed by teachers at the beginning of an ongoing, frequent collaborative process that continues throughout the instructional interval. SLOs are an integral part of a comprehensive educator effectiveness system because they focus on student learning, promote critical conversations about instruction and assessment, and use evidence of student growth to guide professional learning that targets instructional improvement.

Using a variety of student data and professional experience, teachers set rigorous SLOs for student achievement that are designed to stretch their own professional growth. Teachers will use the SLO Guide to develop a plan for achieving their SLOs.

When possible, the target instructional group for SLOs must be more than ten students and would typically include a class of students. The roster of students for whom assessment data is collected should include students who received instruction from the teacher at the least, between October 1st and March 31st. Teachers who work with small groups of students are encouraged to use performance-based assessments along with other assessment types. The instructional interval may be a significant portion of the school year or a quarter/semester for teachers who teach courses within those timeframes. A blank template for developing an SLO and other resources can be obtained via https://staff.hcpss.org, under "Instruction-Teacher Evaluation." Additionally SLO resources can be found at PreK_12 Instructional Resources Course (you must be logged into Canvas).

In addition to the completed SLO forms, data points and artifacts that teachers should include to demonstrate the attainment of their SLO are:

- all teachers should upload in Teachscape a data sheet, for each SLO, that lists the students identified in the SLO target and includes a minimum of three data points as evidence of SLO target attainment: baseline, mid-year, and end-of-course data
- no more than two (2) additional artifacts or data points per SLO should be uploaded during the year at the request of the principal, at an interval determined by the principal

Teachers of quarter/semester courses will have adapted requirements based on course length.

The Measures of Academic Progress (MAP) Assessment in HCPSS

HCPSS administers MAP in Grades 1-8 as a norm-referenced measure of student growth over time. MAP assessment data, in combination with other data points, provides actionable data about each individual student's learning path. MAP data differs from other data sources used in HCPSS to inform instruction because it is nationally normed and can track student progress throughout a school year and across school years. MAP can help teachers identify instructional levels for students and provide a context for determining how a student may perform in relation to state standards. In this frame, MAP

can help teachers target instruction based on student strengths and needs.

Teachers may use both formative assessments and MAP data to plan for interventions, acceleration, and enrichment. However, the MAP assessments do not include performance-based or constructed response items that indicate students' abilities to apply knowledge to College and Career-Ready Standards.

MAP data should be used in conjunction with other academic data to develop a comprehensive picture of student achievement and to plan appropriate and rigorous instruction.

Teacher Evaluation and MAP

- 1. Teacher SLOs should focus on the curricular objectives being taught. **Teacher SLOs should not be focused on MAP RIT scores**, which is a scale that uses individual item difficulty values to estimate student achievement.
- 2. Artifacts for the SLOs should directly reflect the SLO target. Artifacts should indicate the focus on standards and/or curriculum, rigor (conceptual understanding, procedural fluency and application), application of academic language, complex text, and writing grounded in evidence and explanation. Examples of how MAP supports these shifts in instruction would be appropriate.
- 3. Artifacts that include MAP should demonstrate *how* a teacher uses this assessment information to guide instruction in the classroom with flexible grouping and/or UDL practices. This use would support Domain 1.
- 4. Artifacts that include MAP could also demonstrate *how* a teacher uses the assessment reports to communicate with parents. Data can illustrate student strengths and needs and can help with goal setting practices. This use would support Domain 4.

HCPSS Student Learning Objective Guide

| Component | Description | | |
|---|---|--|--|
| Student Learning Objective | 100% of students in will demonstrate growth towards | | |
| (SLO) | mastery of as measured by | | |
| Population | What is the grade leve | or performance level of the | e students? |
| Learning Content | Describe the specific content focus for this SLO. What Maryland Common Core State Curriculum, Maryland curriculum, or HCPSS curriculum is selected to develop the SLO? What are the essential knowledge and skills that students must know and be able to do to succeed at the next level? | | |
| Instructional Interval | What is the total interv | onal period for this SLO. val of time the teacher will b (e.g., one semester, one year | |
| Evidence of Growth | Describe and explain the process used to monitor student growth during the instructional interval for this SLO. How is student progress for meeting the target assessed? (Best practice involves the use of multiple measures.) Identify the assessments (pre- and post-testing, formative, summative, performance-based) used to measure students' growth toward meeting the target. | | |
| Baseline | Describe and explain the process and information used to create this SLO. Identify specific data sources used in the data analysis process. Identify baseline data for current student performance levels including student group populations. Attach class roster to share students' scores on Beginning-of-the-Year Assignment/Performance Task/Assessment. | | |
| Rationale for Student Learning Objective | Explain the reasoning behind selecting the learning content by describing how the evidence supports the relevance of the SLO to the population of students selected. | | |
| Target | Describe and explain the expectations for student growth for this SLO. *Please note: Students identified by IEP teams as having significant cognitive disabilities will have individual targets. | | |
| Criteria for Effectiveness | Full Attainment | Partial Attainment | Insufficient Attainment |
| | of Target | of Target | of Target |
| | More than 90% of students meet agreed-upon learning targets. | | Less than 75% of students meet agreed-upon learning targets. |
| Strategies | Describe and explain the key instructional strategies selected for implementation to support students in reaching the growth target for this SLO. | | |

Name of Teacher:

School:

HCPSS Student Learning Objective

| Component | Description | | |
|--------------------------------|---|--|---|
| Student Learning Objective | 100% of students in | | strate growth towards |
| (SLO) | mastery of as meas | sured by | |
| Population | | | |
| | | | |
| Learning Content | | | |
| Instructional Interval | | | |
| Evidence of Growth | | | |
| Baseline | | | |
| | | | |
| Rationale for Student Learning | | | |
| Objective | | | |
| Target | | | |
| Criteria for Effectiveness | Full Attainment of Target | Partial Attainment of Target | Insufficient Attainment of Target |
| | | | |
| | More than 90% of | Between 75% and 90% | Less than 75% of |
| | students meet agreed- upon learning targets. | of students meet agreed-upon learning targets. | students meet agreed-upon learning targets. |
| Strategies | | | |
| | | | |
| | | | |
| | | | |

The SLO Guide, form and sample SLOs can be obtained via https://staff.hcpss.org under "Instruction-Teacher evaluation" Additionally SLO resources can be found at PreK_12 Instructional Resources Course (you must be logged into Canvas).

If a rubric is identified in the SLO, it should be uploaded to the Teachscape® Reflect system along with the class roster.

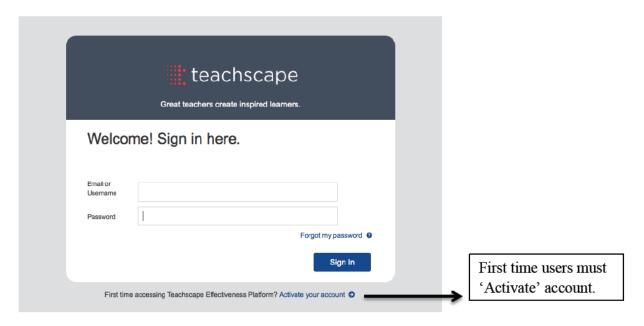
HCPSS Criteria for Approval of SLOs

| Component | Criteria | | | |
|---|--|--|--|--|
| Student Learning Objective (SLO) | The SLO addresses the academic growth of all students in a naturally occurring group (e.g., single class, all students in a given course, all students assigned to a team). | | | |
| Population | The teacher clearly identifies the students who will be covered by the SLO. (NOTE: Small groups mean that one student may have a greater impact on whether or not the teacher attains the target.) | | | |
| Learning Content | The SLO is clearly aligned to the Maryland Common Core State Curriculum, Maryland curriculum, or HCPSS curriculum. The content focus of the SLO is essential knowledge and/or skills that students must know and be able to do to succeed at the next level. | | | |
| Instructional Interval | The SLO describes the total interval of time the teacher will be instructing the students (i.e. one quarter, one semester, one year). | | | |
| Evidence of Growth | The SLO identifies multiple measures that will be used to monitor student growth. (The teacher can describe the assignments/performance tasks/assessments that will be used to measure students' growth toward meeting the target.) | | | |
| Baseline | The teacher has/will have baseline data for current student performance levels and a class roster that lists students' scores on beginning-of-the-year assignments/performance tasks/assessments. | | | |
| Rationale for Student Learning Objective | The reasons for selecting the learning content and the group of students are sound. | | | |
| Target | The target is anchored in baseline data and represents an appropriate amount of student learning for the interval of instruction. If appropriate, the SLO differentiates targets for individuals or groups of students based on baseline data so that all targets are rigorous, yet attainable. Students with significant cognitive disabilities have individual targets. If a rubric is identified in the SLO, it is attached/provided. | | | |
| Criteria for Effectiveness | Full Attainment of Target | Partial Attainment of Target | Insufficient Attainment of Target | |
| | More than 90% of students meet agreed-upon learning targets. | Between 75% and 90% of students meet agreed-upon learning targets. | Less than 75% of students meet agreed-upon learning targets. | |
| Strategies | The key instructional strategies selected for implementation to support students in reaching the growth target for this SLO are pedagogically sound. | | | |

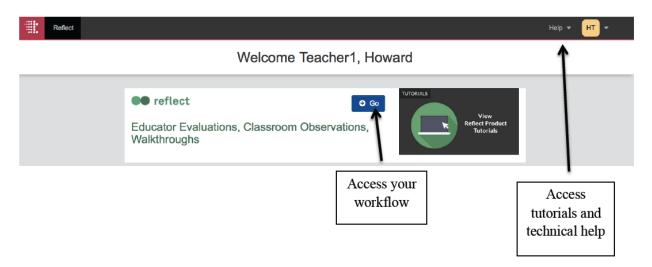
Teachscape® Reflect System

Teachers and principals will use the Teachscape® Reflect system for entering and viewing information with regard to teacher goal-setting, SLOs, mid-year review, lesson observation data/evidence and artifacts (for teachers in a full evaluation cycle), and final evaluation.

1. Visit <u>login.teachscape.com</u> and enter your username and password.

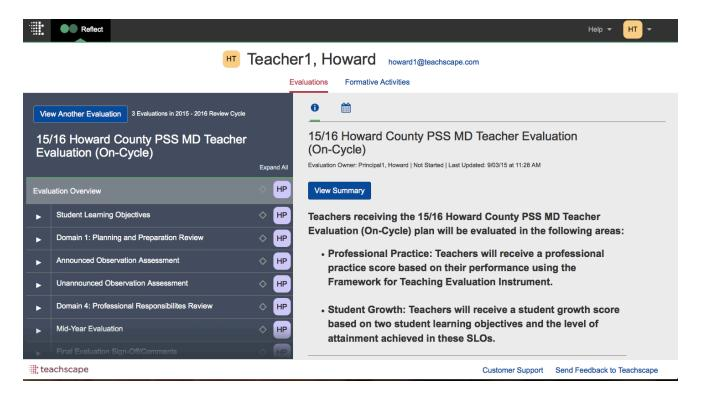


2. From the "Splash page," click on the 'Go' button.

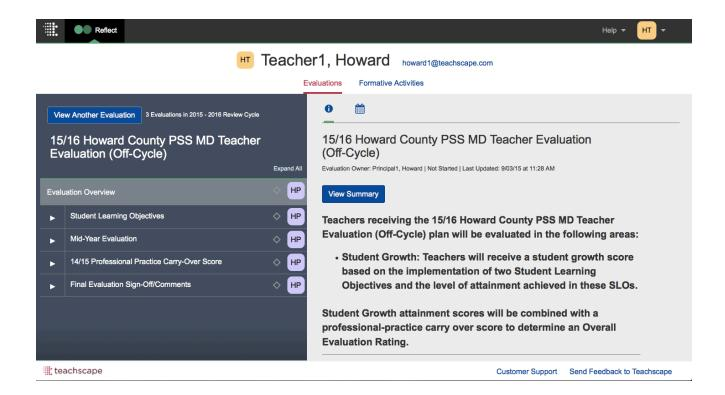


3. Your individual workflow will display on the next page. If you are in a **full evaluation**

cycle, your workflow will look like this:

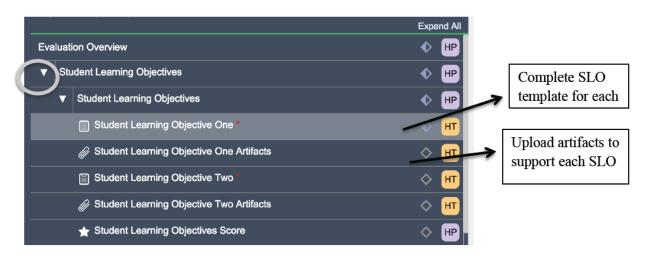


4. If you are in an SLO only year, your workflow will look like this:

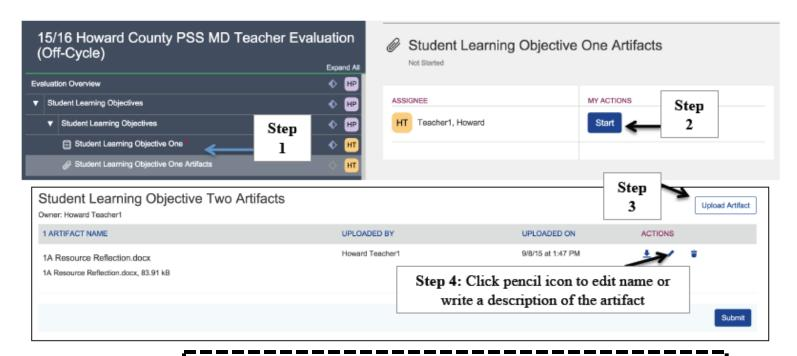


Uploading SLO Artifacts

1. Expand the **arrow** for **Student Learning Objective** to see your options.



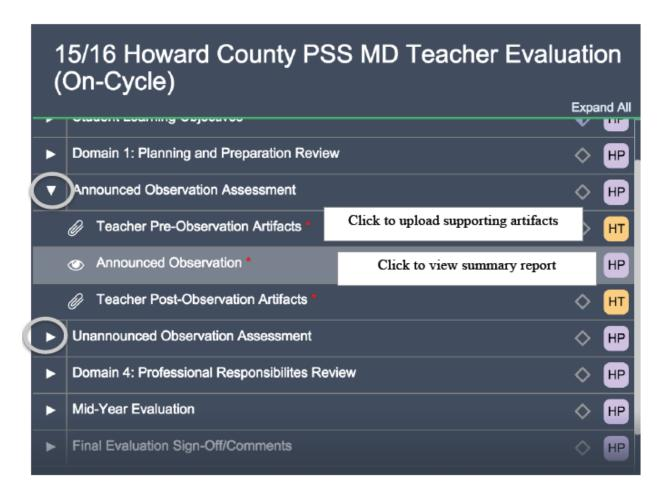
2. To attach SLO artifacts, click *Student Learning Objective One* and then the *blue 'Start' button*. On the next page, click *'Upload Artifact'* and browse your computer for the document you wish to attach. Repeat this process if you have multiple documents to attach.



Do not click "Submit" until all artifacts have been uploaded and no further revisions, deletions or changes to artifacts will be made. You will not be able to make changes once 'submitting' unless the evaluator requests them.

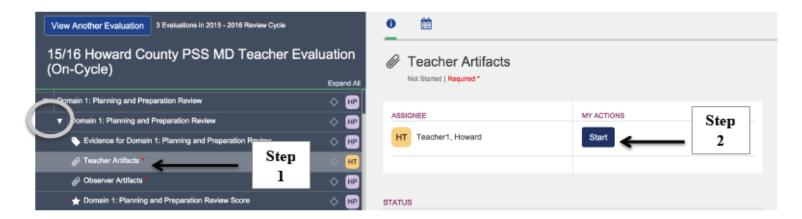
Observations

1. To view a completed observation summary report or upload observation artifacts, click the the arrow for either the 'Announced Observation Assessment' or 'Unannounced Observation Assessment' (whichever applies to your particular observation).

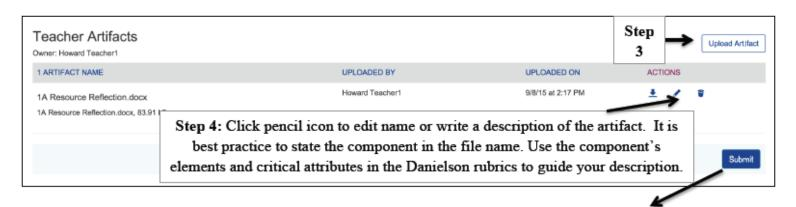


Uploading Artifacts for Domain 1 or 4

1. Click the arrow for *Domain 1: Planning and Preparation Review* or *Domain 4: Professional Responsibilities Review* to expand the options. Then, click *'Teacher Artifacts'* and to see the split screen below. Click the blue *'Start'* button.



2. On the next page, click '*Upload Artifact*' and browse your computer for the document you wish to attach. Repeat this process if you have multiple documents to attach. You will need to repeat this for each component in Domains 1 and 4.

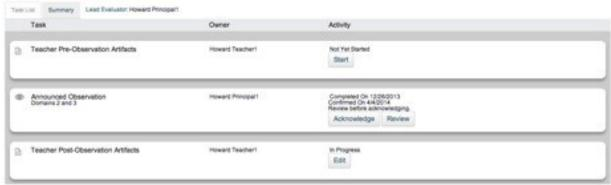


Do not click "Submit" until all artifacts have been uploaded and no further revisions, deletions or changes to any artifacts will be made. Most administrators will have you 'Submit' at the end of year conference.

Viewing Assessment and Summative Reports

1. To view a summary of any of the items in the workflow, click on the workflow and then the "Summary" tab at the top of the assessment. This will display a report on the completed portions of the assessment.

Announced Observation Assessment



2. To view the summative report for the entire workflow, click "Evaluation Summary" at the top of the workflow on your page. This report will update as the pieces of the workflow are completed throughout the year.

2013-14 Howard County Teacher Evaluation: Non-MSA/HSA (Test)

Lead Evaluator: Howard Principal1

Evaluation Summary

Goal Setting Conference

In the goal-setting conference, the teacher and administrator acknowledge that the teacher will be evaluated in all four domains of professional practice. (Teachers in a full evaluation year will be rated in all four domains based on observations and artifacts; all other teachers will carry over a rating for professional practice from the previous observation cycle.) *There is no longer a formal goal setting form in Teachscape*; however, it is an expectation that an initial goal setting conference between an evaluator and a teacher does occur by contractual guidelines.

Primary Goals:

Comments can be written in paragraph or bullet format as determined by the school administrator and teacher

Suggested questions for teachers to focus on as part of their comments:

- What is the teacher's specific area of focus?
- What is the plan or series of steps the teacher will use to accomplish his/her goals?
- How will the teacher plan on measuring progress towards identified goals at the end of year?

Sample Goal Setting Teacher Comments:

An area that I would like to focus on this year is "Domain 4C, Professional Responsibilities-Communicating with Families." I have noticed declining parent participation at school events in recent years, and there are a few things I would like to do to improve in this area such as:

- 3. Develop a weekly "update folder" for parents which covers a variety of items, including explaining specific content covered in my class as well as possible resources for use at home on the Internet for individual support. This folder will be sent home each Friday and signed by parents.
- 4. Make at least one positive phone call home for each of my students during the first two quarters.
- 5. Utilize the eschool newsletter to communicate monthly team information to parents.

To measure my progress, I will keep examples of the updated folder from several students as well as a log to ensure that I have made a positive phone call to each student's home. I will also survey parents mid-way through the year and at the end of the year to determine if they feel these strategies have helped improve communication.

Sample Goal Setting Administrator Comments:

Administrators should provide comments that affirm the teacher's goals. They should also use this as a vehicle to provide comments that identify areas for possible improvement and areas of suggested growth for the teacher.

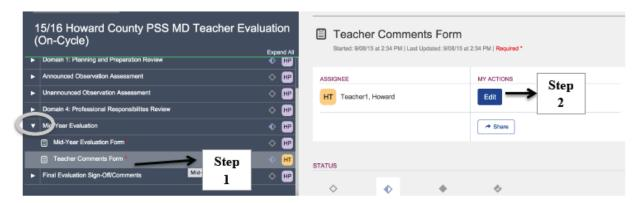
I accept the areas you have set out to improve for this year. You have selected good strategies to support better communication with your families, which are aligned with our school improvement plan. I am sure your efforts will be much appreciated by our families. Please let me know if you need any support from me. I look forward to seeing your progress at our mid-year conference.

Mid-Year Review

At the midpoint of the year, the teacher and administrator should schedule time to review progress toward established goals. At this time, a teacher may share artifacts and other indicators of progress in professional practice or Student Learning Objectives. The principal would share feedback on the teacher's progress and continue to make suggestions for improvement. At this time in consultation with the primary evaluator, SLO targets can be revised.

To Add Mid-Year Teacher Comments:

6. From your workflow, click to expand the arrow for *Mid-Year Evaluation*. Then, select *Teacher Comments Form*. In the split screen, click the blue '*Edit*' button. In the next page, you will be given a text box to compose your comments and a space for your electronic signature.



Sample Mid-Year Teacher Comments:

So far this year, I have been able to make a positive call to all of my students' families, and they have seemed very pleased to hear from me. I had a much larger than normal turnout for parent conferences in November, and many parents commented that they appreciated the consistent communication they had received. I have shared some of the positive notes received from parents indicating their appreciation of the multiple methods of communication.

Sample Mid-Year Administrator Comments:

Thank you for sharing your progress towards supporting your parents and families. Your use of the school newsletter to communicate important ideas has been well received by families. Many parents have commented to me how much they appreciate the positive phone calls about their child from you! The larger turnout at parent conferences was strong evidence to show the progress you are making towards your goal. Continue to look for innovative ways to support our families.

Final Evaluation Conference

Before the end of the year, the teacher and administrator should schedule a time to review progress in professional practice and Student Learning Objectives. At this time, the teacher should share artifacts and other indicators of successful accomplishment of goals.

To Add Final Comments Teacher Comments:

1. From your workflow, click to expand the arrow for *Final Evaluation Sign-Off/Comments Form*. Then, select *Evaluation Comments/Sign-Off: Teacher*. In the split screen, click the blue '*Edit*' button. In the next page, you will be given a text box to compose your comments and a space for your electronic signature.

Sample Final Teacher Comments:

My focus this year was to improve communication with families. I was able to use the eschool newsletter, positive phone calls home, and a weekly folder that was sent home to do this. I was able to make a positive phone call to every family this year (see phone log). Also, I surveyed my students' parents recently and they overwhelmingly felt the communication between us was effective and consistent (see survey results). I feel great about the progress I made to support my students this year and look forward to building upon that progress next year.

Sample Final Administrator Comments:

Your focus on improving communication with families was evident by the artifacts you uploaded: a sample newsletter, phone log, and survey results. Your commitment to providing multiple modalities to communicate with families shows that you value relationships with your students and their families. As you look to next year, continue to explore those modalities and provide relevant information about the instructional program and ways to involve the families in the children's learning. Keep in mind the cultural backgrounds of the families so that you are communicating in the most appropriate manner.

Scoring System

Professional Practice (Domains 1-4) - 50%

Levels of performance ratings with respect to professional practice are based on the points scored on each of the Domains using the 2013 Charlotte Danielson *The Framework for Teaching Evaluation Instrument* as a guide. Data collected from observation, artifacts, demonstration of the critical attributes and the rubric from the 2013 Charlotte Danielson *The Framework for Teaching Evaluation Instrument*, and other qualitative tools and artifacts are taken into account when determining a score. Teachers upload artifacts to the Teachscape® Reflect system as evidence of proficiency within the Domains. *At least one artifact for each component in Domains 1 and 4 must be uploaded in Teachscape*. For professional practice, the scores for each rating category are as follows: *Unsatisfactory* (3 points), *Basic* (6 points), *Proficient* (9 points), and *Distinguished* (12 points). Score for individual components in Domains 1-4 are averaged to obtain an overall domain score.

| Points Contributed to Final Score | | | |
|-----------------------------------|-------|--|--|
| Professional Practice * | 12.5% | | |
| Distinguished (12 points) | 1.5 | | |
| Proficient (9 points) | 1.125 | | |
| Basic (6 points) | 0.75 | | |
| Unsatisfactory (3 points) | 0.375 | | |

^{*} Each Domain is weighted as 12.5%

Student Growth (Domain 5) - 50%

For the Student Growth Domain, the scores for each rating category are: *Insufficient Attainment of Target* (4 points), *Partial Attainment of Target* (8 points), and *Full Attainment of Target* (12 points).

| Points Contributed to Final Score | | | |
|------------------------------------|-----|--|--|
| Student Growth ** 25% | | | |
| Full Attainment (12 points) 3.0 | | | |
| Partial Attainment (8 points) 2.0 | | | |
| Insufficient Attainment (4 points) | 1.0 | | |

^{**} Weighting varies depending on the type of teacher and the number of SLOs. Refer to charts on pp. 6 and 7.

Overall Rating

The overall rating of teacher effectiveness is calculated by adding the points associated with the performance indicated and multiplying it by the percentage weight of that factor. Below is an example of how a teacher's overall effectiveness rating is calculated using the scoring rubric. The final score will result in an overall rating of *Ineffective*, *Effective*, or *Highly Effective*. A summary report of the evidence/artifacts used to inform the ratings must accompany the ratings. A sample follows:

| Domain | Sample Mean Score | Score Contribution | | | |
|--------------------------------|---------------------------|--------------------|--|--|--|
| Professional Practice | | | | | |
| Domain 1: | | | | | |
| Planning and Preparation | 3.5 | | | | |
| Domain 2: | | | | | |
| The Classroom Environment | 2.8 | | | | |
| Domain 3: | | | | | |
| Instruction | 3.3 | | | | |
| Domain 4: | | | | | |
| Professional Responsibilities | 3.67 | | | | |
| Mean Score Domains 1-4 | 3.32 X 1.5 (weight) | 4.98 | | | |
| Student Growth | | | | | |
| Domain 5: | | | | | |
| Student Learning Objective One | Full Attainment = 3.00 | | | | |
| Domain 5: | | | | | |
| Student Learning Objective Two | Partial Attainment = 2.00 | | | | |
| Mean SLO Score | 2.5 X 2 (weight) | 5.00 | | | |
| Final Score | - | 9.98 | | | |
| Overall Rating | Effective | | | | |

| Final Scores for Teacher Effectiveness Ratings | | | |
|--|-------------------------------|--|--|
| Ineffective less than 7 | | | |
| Effective | at least 7 and less than 10.0 | | |
| Highly Effective | 10.0 and above | | |

For teachers in a full evaluation year, (which includes classroom observations) observers will enter scores for Domains 2 and 3 based on evidence collected during observations; evaluators will enter scores for each component in Domains 1 and 4 based on artifacts provided by the teacher and will enter a level of attainment of SLOs. All scores are entered in Teachscape®. All scores are automatically calculated and result in an overall score which is correlated to a rating of Ineffective, Effective or Highly Effective.

Teachers in an evaluation year that does not include observations will receive the previous evaluation cycle's Professional Practice score (or a '*Proficient*' score if they have not yet engaged in a fully evaluation year). This score will be combined with the SLO attainment level scores and result in a overall score which is correlated to a rating of *Ineffective, Effective or Highly Effective*. Click this link to view a podcast explaining the Evaluation Summary Report and Overall Score calculation. http://youtu.be/8RStnfw6PkY

The following three pages are a sample Evaluation Summary Report for your review.

Evaluation Summary Report Sample

Highly Effective Sample

Howard Teacher1 howard1@teachscape.com

14/15 Howard County PSD MD Teacher Evaluation Overall Score: 10.5 Highly Effective

14/15 Howard County PSD MD Teacher Evaluation

Howard County Public School System, MD

14/15 Howard County PSD MD Teacher Evaluation: MSA - Summative

Overall Score

10.5 Highly Effective

3.5 - 6.99 Ineffective 7.00 - 9.99 Effective 10.00 - 12 Highly Effective

Summary Details: Score Weight Rating Band

10.5 10.00 - 12 Highly Effective

Goals: Domain 1-4 (Teacher)

In Progress

Acknowledged on Thu 8/28/2014 - 8:07AM by Howard Principal1

Goals: Domain 1-4 (Evaluator)

Submitted by Howard Principal1 on Fri 9/11/2015 - 2:56PM

State: In Progress

Completed by Kevin Mulroe on Apr 22, 2015 3:32:03 PM Confirmed by Kevin Mulroe on Apr 22, 2015 3:32:21 PM

State: Not Started

State: In Progress

State: In Progress

State: Not Started

Mid-Year Evaluation Form

Submitted by Howard Principal1 on Fri 9/11/2015 - 2:56PM

Completed by Howard Principal1 on Sep 11, 2015 2:55:18 PM

Completed by Howard Principal1 on Sep 11, 2015 2:55:47 PM

Evaluation Sign-Off: Principal

Evaluation Sign-Off: Principal

Howard County: Evaluation Sign-Off (Evaluator)

Electronic Signature

I acknowledge that I have reviewed the content within this evaluation workflow and confirm the information provided is correct *

✓ Yes

Provide full name here to indicate your electronic signature: *

Demo Principal

Comments (Optional)

Evaluation Sign-Off: Teacher

Evaluation Sign-Off: Teacher

Not Started

This report contains CONFIDENTIAL information, which is intended only for the individual named and only for the purpose of communicating a final, end-of-cycle cumulative observation or evaluation score for the named individual. This evaluation summary report should not be used as a mid-cycle indicator of performance, a formative indicator, or be used to estimate projected end-of-cycle values, as the computation will be incomplete and may be misleading until all data is available.

Please see www.teachscape.com/reflect/summaryterms.html for additional terms and conditions regarding this report.

This summary report was generated on Friday, September 11, 2015 at 2:57 PM

Highly Effective-Full Summary Sample

Howard Teacher1 howard1@teachscape.com

14/15 Howard County PSD MD Teacher Evaluation Overall Score: 10.5 Highly Effective

14/15 Howard County PSD MD Teacher Evaluation

Howard County Public School System, MD

14/15 Howard County PSD MD Teacher Evaluation: MSA - Summative

Overall Score

3.5 - 6.99 Ineffective 7.00 - 9.99 Effective 10.00 - 12 Highly Effective

| 0.5 Highly Effective | | | 7.00 - 9.99 Effective 10.00 - 12 Highly Effective |
|--|---------------|--------|--|
| iummary Details: | Score | Weight | Rating Band |
| Overall Effectiveness Score | Score 10.5 | | 3.5 - 6.99 Ineffective 7.00 - 9.99 Effective 10.00 - 12 Highly Effective |
| Professional Practice Contribution - Weighted | Score 4.5 | | |
| Professional Practice Contribution | Score 3 | 1.5 | |
| Domain 1: Planning and Preparation | | | |
| Domain1 - Domain 1: Planning and Preparation Review | | | |
| 1a: Demonstrating Knowledge of Content and Pedagogy | | | |
| 1b: Demonstrating Knowledge of Students | | | |
| 1c: Setting Instructional Outcomes | | | |
| 1d: Demonstrating Knowledge of Resources | | | |
| 1e: Designing Coherent Instruction | | | |
| 1f: Designing Student Assessments | | | |
| Oomain 2: Classroom Environment | Score 2.4 | | |
| Domain 2 - Announced Observation Assessment | Score 2.4 | | |
| 2a: Creating an Environment of Respect and Rapport Announced Observation Assessment | 1 | | |
| 2a: Creating an Environment of Respect and Rapport | | | |

| Howard Teacher Observation 1 | |
|---|--------------|
| 2a: Creating an Environment of Respect and Rapport Howard Teacher Observation 1 copy | |
| 2b: Establishing a Culture for Learning Announced Observation Assessmment | 3 |
| 2b: Establishing a Culture for Learning Howard Teacher Observation 1 | |
| 2b: Establishing a Culture for Learning Howard Teacher Observation 1 copy | |
| 2c: Managing Classroom Procedures Announced Observation Assessmment | 3 |
| 2c: Managing Classroom Procedures Howard Teacher Observation 1 | |
| 2c: Managing Classroom Procedures Howard Teacher Observation 1 copy | |
| 2d: Managing Student Behavior Announced Observation Assessment | 2 |
| 2d: Managing Student Behavior Howard Teacher Observation 1 | |
| 2d: Managing Student Behavior Howard Teacher Observation 1 copy | |
| 2e: Organizing Physical Space Announced Observation Assessmment | 3 |
| 2e: Organizing Physical Space Howard Teacher Observation 1 | |
| 2e: Organizing Physical Space Howard Teacher Observation 1 copy | |
| Domain 2 - Unannounced Observation Assessment | |
| 2a: Creating an Environment of Respect and Rapport | |
| 2b: Establishing a Culture for Learning | |
| 2c: Managing Classroom Procedures | |
| 2d: Managing Student Behavior | |
| 2e: Organizing Physical Space | |
| Domain 3: Instruction | Score 3.6 |
| Domain 3 - Announced Observation Assessment | Score 3.6 |
| 3a: Communicating with Students Announced Observation Assessment | 4 |

3a: Communicating with Students Howard Teacher Observation 1 3a: Communicating with Students Howard Teacher Observation 1 copy 3b: Using Questioning and Discussion Techniques Announced Observation Assessment 3b: Using Questioning and Discussion Techniques Howard Teacher Observation 1 3b: Using Questioning and Discussion Techniques Howard Teacher Observation 1 copy 3c: Engaging Students in Learning Announced Observation Assessmment 3c: Engaging Students in Learning Howard Teacher 3c: Engaging Students in Learning Howard Teacher Observation 1 copy 3d: Using Assessment in Instruction Announced 3 Observation Assessmment 3d: Using Assessment in Instruction Howard Teacher Observation 1 3d: Using Assessment in Instruction Howard Teacher Observation 1 copy 3e: Demonstrating Flexibility and Responsiveness Announced Observation Assessmment 3e: Demonstrating Flexibility and Responsiveness Howard Teacher Observation 1 3e: Demonstrating Flexibility and Responsiveness Howard Teacher Observation 1 copy Domain 3 - Unannounced Observation Assessment 3a: Communicating with Students 3b: Using Questioning and Discussion Techniques 3c: Engaging Students in Learning 3d: Using Assessment in Instruction 3e: Demonstrating Flexibility and Responsiveness Domain 4: Professional Responsibilities Domain 4 - Domain 4: Professional Responsibilities Review 4a: Reflecting on Teaching 4b: Maintaining Accurate Records 4c: Communicating with Families

4d: Participating in the Professional Community

4e: Growing and Developing Professionally

4f: Showing Professionalism

Student Growth Contribution - Weighted

Score
6

Student Growth Contribution

Score
2
3

SLO One Attainment Score

Score
3

SLO Two Attainment Score

Score
3

Goals: Domain 1-4 (Teacher)

In Progress

Acknowledged on Thu 8/28/2014 - 8:07AM by Howard Principal1

Goals: Domain 1-4 (Evaluator)

Submitted by Howard Principal1 on Fri 9/11/2015 - 2:56PM

State: In Progress

Completed by Kevin Mulroe on Apr 22, 2015 3:32:03 PM Confirmed by Kevin Mulroe on Apr 22, 2015 3:32:21 PM

State: Not Started

State: In Progress

State: In Progress

State: Not Started

Mid-Year Evaluation Form

Submitted by Howard Principal1 on Fri 9/11/2015 - 2:56PM

Completed by Howard Principal1 on Sep 11, 2015 2:55:18 PM

Completed by Howard Principal1 on Sep 11, 2015 2:55:47 PM

Evaluation Sign-Off: Principal

Evaluation Sign-Off: Principal

Howard County: Evaluation Sign-Off (Evaluator)

Electronic Signature

I acknowledge that I have reviewed the content within this evaluation workflow and confirm the information provided is correct *

✓ Yes

Provide full name here to indicate your electronic signature: *

Demo Principal

Comments (Optional)

Evaluation Sign-Off: Teacher

Evaluation Sign-Off: Teacher

Not Started

This report contains CONFIDENTIAL information, which is intended only for the individual named and only for the purpose of communicating a final, end-of-cycle cumulative observation or evaluation score for the named individual. This evaluation summary report should not be used as a mid-cycle indicator of performance, a formative indicator, or be used to estimate projected end-of-cycle values, as the computation will be incomplete and may be misleading until all data is available.

Please see www.teachscape.com/reflect/summaryterms.html for additional terms and conditions regarding this report.

This summary report was generated on Friday, September 11, 2015 at 2:57 PM

Action Plan Process

Professional Development and Evaluation of a Teacher who in in danger of being rated ineffective or who Has Been Rated Ineffective – *Non-Tenured* – Year 1, 2, or 3/ Year 1 for tenured teacher from another Maryland School System.

All non-tenured teachers and all teachers rated as ineffective will be evaluated annually on student growth and professional practice.

- The teacher will review, with the administrator, the Goal-Setting Form to address ineffective areas by September 30th.
- Three (3) performance reviews will be conducted during the school year.
- Four (4) or more observations will be conducted by the administrator/evaluator. An evaluation report that evaluates a teacher as ineffective will include at least one (1) observation by an individual other than the immediate supervisor. An observation will provide specific guidance in areas needing improvement and supports, as well as a reasonable timeline to demonstrate improvement in areas marked as ineffective.
- A Plan of Action will be developed.
 - A Plan of Acton may be developed after an unsatisfactory observation or ineffective rating.
 - o A Plan of Action may be developed prior to a recommendation of non-renewal.
 - o All evaluation areas can be considered: Planning and Preparation, The Classroom Environment, Instruction, Professional Responsibilities, and Student Growth.
 - The teacher and other curriculum or system leaders will be included in development of the plan as appropriate.
 - The administrator revises evaluation goals as appropriate by the end of the first semester.
 - Objectives, activities, and a timeline of implementation are included in the plan.
 - o The teacher and administrator review progress towards goals periodically.
 - The administrator develops and reviews the cover letter citing ineffective area(s) and reviews meeting dates with the teacher.
- The evaluation report will be shared with the teacher who is the subject of the evaluation. The teacher will receive a copy of and sign the evaluation report. The signature of the teacher does not necessarily indicate agreement with the evaluation report. An evaluation report will provide for written comments and reactions by the individual being evaluated, which will be attached to the evaluation report.
- The teacher and administrator sign and date all documents.
- The appropriate Administrative Director is involved in the process.

Action Plan Process (cont.)

Timeline for Non-tenured Teachers

By End of First Semester

- An administrator conducts at least two (2) observations.
- An administrator completes the *mid-year review* and reviews the evaluation/progress report with the teacher.
- The principal reviews possible ineffective evaluation with the appropriate Administrative Director.

By April 1st

- The administrator conducts at least two additional observations in the second semester. (Observations may continue until the end of the school year.)
- The administrator completes the *second mid-year review* and reviews the evaluation/progress report with the teacher. An evaluation report that evaluates a teacher as ineffective will include at least one (1) observation by an individual other than the immediate supervisor. An observation will provide specific guidance in areas needing improvement and supports, as well as a reasonable timeline to demonstrate improvement in areas marked as ineffective.
- The principal reviews possible non-tenure continuation with the appropriate Administrative Director.

By the last Board Meeting in April

- The principal recommends non-renewal or second-year non-tenure if the teacher is from another Maryland school system. The Superintendent and appropriate Administrative Director receive copies of the recommendation.
- The principal notifies the teacher in writing.
- The Board of Education takes action at a public meeting.

By May 1st

 The superintendent notifies the teacher of the Board's action to nonrenew or continue non-tenure status for a second year for a teacher from another Maryland school system.

By End of School Year

• The administrator conducts a *final evaluation*.

Prior to the Last Day of School

• The *final evaluation* is shared with the teacher.

For teachers from another Maryland school system, a probationary period (non-tenure) may be extended for a second year if the person does not qualify for tenure at the end of the first year based on established performance evaluation criteria and the employee demonstrates a strong potential for improvement.

Action Plan Process (cont.)

Professional Development and Evaluation of a Tenured Teacher Who Has Been Rated Ineffective – *Year 1*

All non-tenured teachers and all teachers rated as ineffective will be evaluated annually on student growth and professional practice.

Year 1

- The teacher will review, with the administrator, the Goal-Setting Form to address ineffective areas by September 30th.
- Three (3) performance reviews will be conducted during the school year.
- Four (4) or more observations will be conducted by the administrator/evaluator. An evaluation report that evaluates a teacher as ineffective will include at least one (1) observation by an individual other than the immediate supervisor. An observation will provide specific guidance in areas needing improvement and supports as well as a reasonable timeline to demonstrate improvement in areas marked as ineffective.
- A Plan of Action will be developed.
 - A Plan of Action may be developed after an unsatisfactory observation or ineffective rating.
 - o A Plan of Action may be developed prior to recommendation for second-class certification.
 - o All evaluation areas can be considered: Planning and Preparation, The Classroom
 - o Environment, Instruction, Professional Responsibilities, and Student Growth.
 - The teacher and other curriculum or system leaders will be included in development of the plan as appropriate.
 - o The administrator revises evaluation goals as appropriate by end of first semester.
 - Objectives, activities, and a timeline of implementation are included in the plan.
 - o The teacher and administrator review progress towards goals periodically.
 - The administrator develops and reviews the cover letter citing ineffective area(s) and reviews meeting dates with the teacher.
- The evaluation report will be shared with the teacher who is the subject of the evaluation. The teacher will receive a copy of and sign the evaluation report. The signature of the teacher does not necessarily indicate agreement with the evaluation report. An evaluation report will provide for written comments and reactions by the individual being evaluated, which will be attached to the evaluation report.
- The teacher and administrator sign and date all documents.
- The appropriate Administrative Director is involved in the process.

Timeline - Year 1 Tenured Teachers

By End of First Semester

- An administrator conducts at least two (2) observations.
- An administrator completes the *mid-year review* and reviews the evaluation/progress report with the teacher.
- The principal reviews possible ineffective evaluation with the Director.

By April 1st

- An administrator conducts one (1) or more additional observations. (Observations may continue until the end of the school year.)
- An administrator completes the second mid-year review and reviews the evaluation/progress report with the teacher. An evaluation report that evaluates a teacher as ineffective will include at least one observation by an individual other than the immediate supervisor. An observation will provide specific guidance in areas needing improvement and supports, as well as a reasonable timeline to demonstrate improvement in areas marked as ineffective.
- The principal reviews possible second-class recommendation and ineffective evaluation(s) with the appropriate Administrative Director.
- The principal notifies the teacher in writing of possible second-class certification for the following year and of possible salary freeze.

By May 15th

- The administrator conducts one (1) or more additional observations after the notice of possible second-class certification.
- A minimum of four (4) observations is completed.
- If the teacher's performance does not sufficiently improve, the principal may recommend second-class certification and salary freeze to the Superintendent.
- The principal notifies the teacher of the recommendation.

By End of School Year

• The administrator conducts the *final evaluation*.

Prior to the Last Day of School

• The *final evaluation* is shared with the teacher.

Action Plan Process (cont.)

Professional Development and Evaluation of a Tenured Teacher Rated Ineffective – *Year 2*

All non-tenured teachers and all teachers rated as ineffective will be evaluated annually on student growth and professional practice.

Year 2

- The teacher will review, with the administrator, the Goal-Setting Form to address ineffective areas by September 30th.
- Three (3) performance reviews will be conducted during the school year.
- Four (4) or more observations will be conducted by the administrator/evaluator. An evaluation report that evaluates a teacher as ineffective will include at least one (1) observation by an individual other than the immediate supervisor. An observation will provide specific guidance in areas needing improvement and supports as well as a reasonable timeline to demonstrate improvement in areas marked as ineffective.
- A Plan of Action will be developed.
 - A Plan of Action may be developed after an unsatisfactory observation or ineffective rating.
 - o A Plan of Action may be developed prior to recommendation for second-class certification.
 - o All evaluation areas can be considered: Planning and Preparation, The Classroom
 - o Environment, Instruction, Professional Responsibilities, and Student Growth.
 - The teacher and other curriculum or system leaders will be included in development of the plan as appropriate.
 - o The administrator revises evaluation goals as appropriate by end of first semester.
 - Objectives, activities, and a timeline of implementation are included in the plan.
 - o The teacher and administrator review progress towards goals periodically.
 - The administrator develops and reviews the cover letter citing ineffective area(s) and reviews meeting dates with the teacher.
- The evaluation report will be shared with the teacher who is the subject of the evaluation. The teacher will receive a copy of and sign the evaluation report. The signature of the teacher does not necessarily indicate agreement with the evaluation report. An evaluation report will provide for written comments and reactions by the individual being evaluated, which will be attached to the evaluation report.
- The teacher and administrator sign and date all documents.
- The appropriate Administrative Director is involved in the process.

Timeline – Year 2

By End of First Semester

- An administrator conducts at least two observations.
- An administrator completes the *mid-year review* and reviews the evaluation/progress report with the teacher.
- The principal reviews possible ineffective evaluation with the Director.

By April 1st

- The administrator conducts one (1) or more additional observations, (Observations may continue until the end of the school year.)
- The administrator completes the *second mid-year review* and reviews the evaluation/progress report with the teacher. An evaluation report that evaluates a teacher as ineffective will include at least one observation by an individual other than the immediate supervisor. An observation will provide specific guidance in areas needing improvement and supports, as well as a reasonable timeline to demonstrate improvement in areas marked as ineffective.
- The principal reviews possible termination recommendation and/or ineffective evaluations(s) with the appropriate Administrative Director.

By May 15th

- If the teacher's performance does not sufficiently improve, the principal may recommend termination to the Superintendent.
- The principal notifies the teacher of the recommendation.

By End of School Year

• The administrator conducts the *final evaluation*.

Prior to the Last Day of School

• The *final evaluation* is shared with the teacher.

Certification Information

Standard Professional I Certificate (SP1)

- Valid for five (5) years
- Six (6) semester hours of credit are required for renewal
- Renewal credits may be Continual Professional Development (CPD) credits, undergraduate, or graduate credits.
- Reading courses may be required.
 - Teachers certified in English, Administration, or Guidance, or hold the position of Library Media Specialist, Pupil Personnel Services Employee, Reading Specialist, Reading Teacher, Social Worker, School Psychologist, or Speech Pathologist, and have not previously taken three (3) credits in special education, must complete this requirement.
- Professional Development Plan (PDP)
- Any certificate holder that completes requirements for an Advanced Professional certificate (APC) (Master's degree or 36 semester hours of credit; refer to APC requirement), will automatically be placed on an Advanced Professional certificate at the expiration of their Standard Professional I certificate.

Failure to complete renewal requirements by the expiration date of a current certificate will result in conditional certification.

Standard Professional II (SP2)

- Valid for five years
- 36 credits post baccalaureate or a Master's Degree are required for renewal
- 36 credits: 21 must be graduate level, while 15 can be undergraduate or continual professional development (CPD) credits.
- Reading courses may be required.
 - Teachers certified in English, Administration, or Guidance, or hold the position of Library Media Specialist, Pupil Personnel Services Employee, Reading Specialist, Reading Teacher, Social Worker, School Psychologist, or Speech Pathologist, and have not previously taken three (3) credits in special education, must complete this requirement.

Failure to complete renewal requirements by the expiration date of a current certificate will result in conditional certification.

Certification Information (cont.)

Advanced Professional Certificate (APC)

- Valid for five (5) years
- Six (6) semester hours of credit are required for renewal.
- Renewal credits may be Continual Professional Development (CPD) credits, undergraduate, or graduate credits.
- Reading courses may be required.
 - Teachers certified in English, Administration, or Guidance, or hold the position of Library Media Specialist, Pupil Personnel Services Employee, Reading Specialist, Reading Teacher, Social Worker, School Psychologist, or Speech Pathologist, and have not previously taken three (3) credits in special education, must complete this requirement.
- Professional Development Plan (PDP).

Failure to complete renewal requirements by the expiration date of a current certificate will result in conditional certification.

Additional information for teacher certification can be found at http://www.hcpss.org/employees/certification.

Supports for Non-Tenured Teachers

The Comprehensive HCPSS Teacher Induction Program is grounded in the Teacher Program Induction Standards developed by The New Teacher Center and addresses the requirements of COMAR 13A.07.01. The goals of the HCPSS Comprehensive Teacher Induction Program are to increase new teacher performance and retention rates, and promote professional norms of collaboration, ongoing learning, and accountability.

The HCPSS Teacher Induction Program has several components, including a system orientation, mentoring supports from central and school-based staff, and ongoing, high-quality professional learning.

Instructional Mentoring

Novice teachers are carefully matched with an instructional mentor early in the school year and receive consistent support throughout their first year of teaching. Instructional mentors receive extensive training and support to effectively serve new teachers. Instructional mentoring is focused on support for beginning teachers with no prior teaching experience. New teachers determine focus areas with the support of the instructional mentor and participate in non-evaluative classroom observations followed by critical feedback and support meetings. Instructional mentoring serves as one vehicle for applying the 2013 Charlotte Danielson *The Framework for Teaching Evaluation Instrument* to classroom practice.

Teacher Development Liaisons

Every HCPSS school has an identified teacher leader known as the Teacher Development Liaison. The role of this master teacher is to provide ongoing, school-based professional learning opportunities and support for all non-tenured staff aligned with best practices for instruction and the 2013 Charlotte Danielson Framework for Teaching. They coordinate school-based support for non-tenured teachers by facilitating non-tenured teacher meetings at the school site and supporting experienced colleagues who work with new hires.

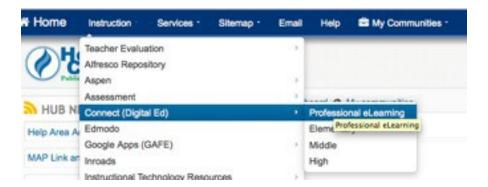
The site-based professional learning includes *Focus on the Framework*, a professional learning series that addresses topics within the 2013 Charlotte Danielson *Framework for Teaching* and targets first and second year teachers. Program innovations include differentiated support for third year non-tenured teachers in the form of online Danielson Self-Paced Modules grounded in the 2013 Charlotte Danielson *Framework for Teaching* available through CANVAS. Register through Electronic Registrar Online (ERO).

Professional Learning Opportunities for all Staff

School-Based Learning

Focus on the Framework Modules: This workshop series will focus on topics based on the 2013 Charlotte Danielson Framework for Teaching (Domains 1-4) and the HCPSS Student Growth (Domain 5). The content is relevant for new employees as well as tenured teachers. The modules are designed to be implemented at the school site and facilitated by the Teacher Development Liaison (TDL). Sessions will include information, resources, and strategies for classroom application of the domains. Resources for these modules are also available for online self-paced learning in CANVAS: Focus on the Framework Participant Resources. Register through Electronic Registrar Online (ERO) for either experience.

Danielson Domains Self-Paced Modules: Self-paced, self-selected professional learning modules aligned with the 2013 Charlotte Danielson Framework for Teaching (Domains 1-4) and the HCPSS Student Growth (Domain 5). These online learning modules offer multiple options for non-tenured and veteran staff to deepen their knowledge of the domains and components that support their professional growth goals. Register through Electronic Registrar Online (ERO) for either experience.



Facilitated School-Based Sessions on the new Teacher Evaluation System: The Office of Teacher and Paraprofessional Development and Support will provide planning and resources for school-based planning teams that support groups of teachers interested in furthering their professional learning with respect to the HCPSS Framework for Teacher Evaluation.

Professional Learning Opportunities for all Staff (cont.)

Systemic Learning Available through Electronic Registrar Online (ERO)

The Framework in Action Level One: This two-day professional learning series is targeted for non-tenured teachers in their first year of employment with HCPSS. The course will deepen teachers' knowledge of the HCPSS Framework for Teacher Evaluation process with respect to Professional Practice. Register through Electronic Registrar Online (ERO).

The Framework in Action Level Two: This three-day professional learning series is targeted for non-tenured teachers in their second year of employment in the HCPSS. Participants develop their capacities to meet the needs of all learners using Cultural Proficiency as a process for exploring common themes of the Danielson Framework such as High Expectations, Cultural Competence, and Equity. Register through Electronic Registrar Online (ERO).

Framework for Teaching Domain courses: This Continuing Professional Development (CPD) course series is based on the 2013 Charlotte Danielson Framework for Teaching domains of Planning and Preparation, The Classroom Environment, Instruction, and Professional Responsibilities. It also includes the HCPSS Student Growth (Domain 5). Course participants engage in a blend of face-to-face, online, and independent work sessions where they will build knowledge and skills in support of the targeted course domain and apply their learnings to their practice. Register through Electronic Registrar Online (ERO).

Danielson Awareness Online course: In this one (1) credit, CPD online professional learning experience, participants will examine the Danielson Framework for Teaching to become familiar with the domains, components, levels of performance, and common themes of the Framework. Through readings and interactive online discussions and activities, participants will deepen their knowledge of the Framework and apply their learning to their teaching practice. This is not appropriate for someone who participated in the *Framework in Action* courses (see above). Register through Electronic Registrar Online (ERO).

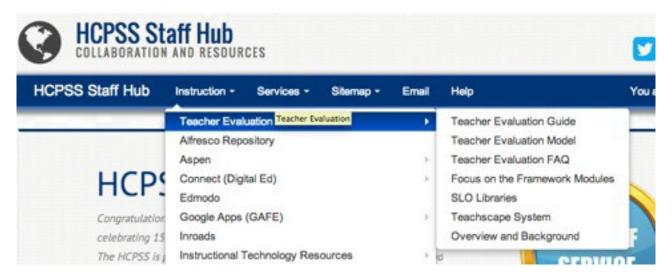
Talk About Teaching e-course: This online course uses Charlotte Danielson's book: Talk About Teaching to engage participants with interactive learning experiences to help them understand and apply the skills of reflective professional conversations. The text, video segments, and interaction with other participants though forums and learning communities in the Corwin Canvas environment provide multiple pathways for enhancing skill in facilitating reflective conversations with teachers. Register through Electronic Registrar Online (ERO).

Continuing Professional Development: Each semester, workshops/courses targeting non-tenured teachers are offered centrally through the Continuing Professional Development (CPD) program. Session content is determined by research in best practices in teacher induction. Additionally, Curriculum, Instruction, and Administration staff design and deliver sessions for new content area teachers throughout the year. Register through Electronic Registrar Online (ERO).

Curriculum, Instruction, and Administration Support (CIA): Curriculum coordinators, instructional facilitators, and resource teachers provide teachers with a variety of supports including: new teacher seminars and workshops, feedback through informal observations, support for lesson/unit planning and instructional delivery, analyzing student data, reflective practice, and technology integration. Instructional Mentors provide critical feedback from observations as well as support instructional planning and development of resources.

Teacher Evaluation Resources

More information can be found on the Teacher Evaluation Tab, which is accessible through the Hub. From here, staff can access an electronic version of the Teacher Evaluation Guide, link to the Teachscape system, and review questions and answers about the Teacher Evaluation Process or submit questions on the FAQ page.



Contact the Division of Teacher and Paraprofessional Development and Support for more information about professional learning opportunities.

Supplemental Guidance for Evaluating Early Childhood Special Education Teachers

Based on the Charlotte Danielson Framework for Teaching

(Preschool and Prekindergarten Special Educators and Infants and Toddlers Program/Early Beginnings Early Intervention Specialists)

This document is intended to provide examples to guide discussions throughout the teacher evaluation process. It includes specific examples for Early Childhood Special Education Teachers as well as relevant evidence, artifacts, and observables.

If no Early Childhood Special Education Teacher evidence, artifacts, or observables are listed (Column 4), refer to the general evidence/artifacts from Danielson (Column 2).

For special educators who provide instruction in home or community settings:

In Domains 2 and 3, the words "student or child" may also include the family member or primary caregiver who is receiving instruction through coaching.

The words "classroom environment" may also refer to the home or community setting.

Domain 1: Planning and Preparation

| Component/Element (Danielson) | Evidence/Artifacts for Teachers (Danielson) | Early Childhood Special Education Teacher Examples (HCPSS) | Early Childhood Special Education Teacher Evidence/Artifacts (HCPSS) | |
|--|--|---|--|--|
| From the Framework for Teacher Evaluation | | _ | Additional examples to those given in the Framework for Teacher Evaluation | |
| 1a. Demonstrating Knowledge of Content and Pedagogy Content knowledge Prerequisite relationships Content pedagogy | Unit plans, lesson plans, and/or assignments incorporating best practices Shared content knowledge with peers Pre-service and in-service training Active involvement in Professional Learning Communities (PLC's) – logs, team agendas A teacher-developed list of common student misconceptions | Nowledge of general education, developmental, and functional curricula Knowledge of a variety of instructional methodologies including: Developmentally appropriate practices including active learning, early literacy, and math instruction Naturalistic teaching strategies including "sabotage," modeling, repetition and expansion, and wait time Family-guided, routinesbased intervention Applied behavior analysis Behavioral principles in naturally occurring activities including planned incidental teaching Traditional early childhood special education including task analysis Visual supports Positive behavioral interventions and supports (PBIS) Universal Designs for Learning (UDL) principles Assistive and adaptive technology Sensory intervention Uses a coaching model to facilitate appropriate intervention strategies in the home and community Knowledge of interventions for specific populations including: Children who are culturally or linguistically diverse Children with multiple disabilities Children with sensory impairments Children who have been abused or neglected | Lesson seeds incorporating best practices Home visit notes/progress notes *Communication with families *IFSP Outcomes (including strategies) | |

| Component/Element (Danielson) | Evidence/Artifacts for Teachers (Danielson) | Early Childhood Special Education Teacher Examples (HCPSS) | Early Childhood Special Education Teacher Evidence/Artifacts (HCPSS) |
|--|---|--|---|
| 1b. Demonstrating Knowledge of Students Child development Learning process Special needs Student skills, knowledge, and proficiency Interests and cultural heritage | Unit plans, lesson plans, and/or assignments incorporating best practices Communication with families Instructional grouping techniques Student profile information Index cards with student information Lesson plans indicating differentiated instruction, awareness of students needing accommodations and readiness skill development | Additional examples Framework for Te Children who are in foster homes Children who are dependent on technology Children who are HIV positive Children who are discharged rom Neonatal Intensive Care Units (NICUs) Children with significant medical needs Parents with special needs (disabilities, substance abuse problems) Teenage parents Children raised by other family members (grandparents, aunts, uncles) Homeless families Selects instructional strategies based on: Developmental level of the child Child's learning style, strengths, and needs Skill or task to be learned Family resources, concerns, and priorities Incorporates child interests or cultural heritage to enhance lessons | _ |
| 1c. Setting Instructional Outcomes Value, sequence and alignment Clarity Balance Suitability for diverse learners | Unit plans and/or lesson plans Curriculum map Evidence of modified curriculum (intervention plans, IEPs, enrichment) PLC/Team agendas and minutes that include unit/lesson planning notes | Collaborates with families and service providers to develop Individualized Family Service Plans (IFSPs) Gathers input from family members and service providers Develops functional outcomes related to the needs of the child and stated in the family's words Identifies family resources, concerns, and priorities (based on Routines-Based Interview) | Lesson seeds Evidence of modified curriculum (IFSPs, IEPs, enrichment) Early Childhood Long Range Planning Guide Family assessment (RBI, SATIRE, SAFER) Home and Community Support Plan |

| Component/Element (Danielson) | Evidence/Artifacts for Teachers (Danielson) | Early Childhood Special Education Teacher Examples (HCPSS) | Early Childhood Special Education Teacher Evidence/Artifacts (HCPSS) | |
|---|---|--|---|--|
| From the Framework for Teacher Evaluation | | Additional examples to those given in the Framework for Teacher Evaluation | | |
| 1d. Demonstrating Knowledge of Resources For classroom To extend content knowledge For students (For families) | Unit plans and/or lesson plans Evidence of collaboration and learning with peers and colleagues Record of human resources (i.e. speakers, parent volunteers, civic groups, museums, classroom visitors, field trips) Demonstration/use of school and community resources List of resources with varying | Determines strategies and activities to meet outcomes Selects criteria, procedures, and timelines to evaluate progress towards outcomes • Collaborates with service providers and families to develop Individualized Education Programs (IEPs) relevant to the child and aligned with the general education curriculum • Collaborates with family to develop a Home and Community Support Plan to address functional outcomes in the home and /or community setting • Designs and implements successful transition plans for children and families who leave the program • Demonstrates knowledge of early intervention service options • Demonstrates knowledge of early intervention strategies • Provides information to families regarding extending learning opportunities related to the curriculum or learning in natural environments • Provides information to families regarding resources for | Lesson seeds Home visit notes/progress notes Communication with families Teacher newsletter or website | |
| 1e. Designing Coherent Instruction | Unit plans and/or lesson plans showing progression of concept complexity | Collaborates with parents and service providers to develop a personalized program for each | Lesson seeds showing progression of concept complexity | |
| Learning activities Instructional materials and resources Instructional groups Lesson and unit structures | Curriculum map Teacher and student reflection of lessons, learning, or feedback (written or oral) | child Completes long and short term planning with other service providers | Home and Community Support Plan | |
| | Intellectually challenging tasks Meaningful/respectful tasks organizer | Plans with other team members using a structured lesson plan which includes learning objectives, key elements of the | | |

| Component/Element (Danielson) | Evidence/Artifacts for Teachers (Danielson) | Early Childhood Special Education Teacher Examples (HCPSS) | Early Childhood Special Education Teacher Evidence/Artifacts (HCPSS) | |
|--|---|--|---|--|
| From the Framework for Teacher Evaluation | | Additional examples to those given in the Framework for Teacher Evaluation | | |
| 1f. Designing Student Assessments Congruence with outcomes Criteria and standards Formative assessments Use for planning | Varied assessment techniques meeting all learning styles Performance assessment tasks Rubrics Student-designed assessment Assignments and assessments including standards that are clearly identified | daily routine, adequate time allocations, activities, materials, and resources • Relates daily instructional objectives and activities to the curriculum, IFSP/IEP, and child's interests • Demonstrates knowledge of instructional content related to: ○ Personal and social development ○ Language & Literacy (including communication)—Mathematical thinking ○ Social studies ○ The arts ○ Physical development and health • Uses materials available in the home or community setting • Demonstrates knowledge of assessment instruments related to: ○ Personal and social development ○ Language & Literacy (including communication) ○ Mathematical thinking ○ Social studies ○ The arts ○ Physical development and health ○ Functional/daily routine skills ○ Learning styles, motivators, and reinforcers • Demonstrates knowledge of assessment procedures: • Collaborative assessment procedures: • Collaborative assessment procedures • Family involvement in the evaluation process • Collaborative report writing • Mandated procedures (federal and state) | Early Childhood Skills Development Guide (ECSDG) Evidence of assessment training for specific instruments (Battelle, RBI, DAY-C) Collaborative Assessment Report | |

| Component/Element (Danielson) | Evidence/Artifacts for Teachers (Danielson) | Early Childhood Special Education Teacher Examples (HCPSS) | Early Childhood Special Education Teacher Evidence/Artifacts (HCPSS) |
|----------------------------------|---|---|--|
| From the Framework j | for Teacher Evaluation | Additional examples Framework for Tea | C |
| | | Demonstrates knowledge of techniques and instruments for family | |

Domain 2: The Classroom Environment

For staff who complete home visits, in this domain "student or child" may also refer to the family or primary caregiver. "Classroom or environment" may also refer to home or community setting.

| Component/Element (Danielson) | Evidence/Artifacts for Teachers (Danielson) | Early Childhood Special Education Teacher Examples (HCPSS) | Early Childhood Special Education Teacher Evidence/Artifacts (HCPSS) | |
|--|--|--|---|--|
| From the Framework | for Teacher Evaluation | Additional examples to those given in the Framework for Teacher Evaluation | | |
| 2a. Creating an Environment of Respect and Rapport Teacher interaction with students Student interaction with students | Interactions between teacher and students and among students | Engages in interactions that demonstrate interest and caring Demonstrates appropriate responses to children that are respectful (both in words and in actions) Creates environment where children are respectful with each other (both in words and in actions) Creates environment where child feels valued, safe, and comfortable to take risks Awareness of child interests, backgrounds, and activities outside of class | Interactions between teacher and primary caregiver Interactions between primary caregiver and child | |
| 2b. Establishing a Culture for Learning Importance of content Expectations for learning and achievement Student pride in work | Student pride in work Energy and commitment of teacher | Conveys genuine enthusiasm for learning activities Establishes and maintains high expectations for the learning of all children Includes a variety of materials in the classroom that are representative of the children's interests and cultural heritage Demonstrates precision in thought and language | • | |

| Component/Element (Danielson) | Evidence/Artifacts for Teachers (Danielson) | Early Childhood Special Education Teacher Examples (HCPSS) | Early Childhood Special Education Teacher Evidence/Artifacts (HCPSS) | | |
|---|---|---|--|--|--|
| From the Framework for Teacher Evaluation | | - | Additional examples to those given in the Framework for Teacher Evaluation | | |
| | | Demonstrates the importance of the content and the process of learning | | | |
| 2c. Managing Classroom Procedures Instructional groups Transitions Materials and supplies Non-instructional duties Supervision of volunteers and paraprofessionals | Efficient functioning of the class Organization of supplies/resources Smooth transitions Effective use of adults in the classroom | Uses a consistent daily routine with established routines and procedures Provides instruction in groupings of varied social complexity (individual, small group, and large group) Provides supports to help children transition from one activity to another Effectively manages the access to and/or distribution of materials Supervises and plans for volunteers, instructional assistants, and temporary employees Uses materials available in the home or community setting | Home visit notes/progress notes Copy of staff schedule (MINC classes | | |
| 2d. Managing Student Behavior Expectations Monitoring behavior Response to misbehavior | Student conduct Teacher response to student behavior | Establishes rules and expectations and teaches them to children Establishes culture of respect even when correcting behavior Maintains an awareness of the whole classroom even when working with individual or small groups of children. Provides positive behavioral supports (preventative, educative, and responsive) Encourages children to solve problems and act independently Collaborates with team members in completing a functional analysis of problem behaviors and developing personalized behavioral plans (as appropriate) Recognizes and provides feedback regarding behavioral strategies employed in the home | Posted class rules/expectations Use of school-wide PBIS strategies PBIS incentive chart posted Copy of Behavior Intervention Plan (BIP) Home visit notes/progress notes | | |

| Component/Element (Danielson) | Evidence/Artifacts for Teachers (Danielson) | Early Childhood Special Education Teacher Examples (HCPSS) | Early Childhood Special Education Teacher Evidence/Artifacts (HCPSS) |
|---|---|--|---|
| From the Framework for Teacher Evaluation | | Additional examples to those given in the Framework for Teacher Evaluation | |
| | | and community settings | |
| 2e. Organizing Physical Space Safety and accessibility, Arrangement of furniture and resources | Physical space is conducive to instruction Safety guidelines/regulations are adhered to | Arranges classroom into safe, accessible, well-defined, and logically located work areas Classroom areas provide adequate work space for individual, small group, and large group activities Provides furniture that is appropriate for the children's sizes and physical needs Labels materials using a variety of labeling strategies and systematically arranges materials Displays materials at child's eye level or at level that is accessible to all children Provides appropriate materials that are varied, multi-cultural, open-ended, authentic, appeal to multiple senses, and promote social interaction Provides suggestions or feedback in the home and/or community setting to increase safety and accessibility | Sample of visual and or written labels for organizing and arranging materials Photos of classroom arrangement and/or visual display of materials |

Domain 3: Instruction

For staff who complete home visits, in this domain "student or child" may also refer to the family or primary caregiver. "Classroom or environment" may also refer to home or community setting.

| Component/Element (Danielson) | Evidence/Artifacts for Teachers (Danielson) | Early Childhood Special Education Teacher Examples (HCPSS) | Early Childhood Special Education Teacher Evidence/Artifacts (HCPSS) |
|---|--|--|---|
| From the Framework for Teacher Evaluation | | Additional examples to those given in the Framework for Teacher Evaluation | |
| 3a. Communicating with Students Expectations for learning Directions and procedures Explanations of content Use of oral and written language | Clarity of teacher directions and explanations | Uses auditory cues, visual supports, and modeling to promote understanding Uses spoken/written language that is clear, correct and matches the child's comprehension levels Provides clear instructions for the activity and models child responses (when appropriate) Presents information with accuracy, clarity, and imagination using precise language Links content being taught to previous knowledge or experiences (provides scaffolding) | |
| 3b. Using Questioning and Discussion Techniques Quality of question Discussion techniques Student participation | Quality and rigor of teacher and student questions and of the discussion High-level questions posed for all students Various techniques employed to maximize participation | Uses a variety of techniques and strategies to promote child communication including: Providing a purpose for communication Labeling and describing Modeling Repeating Restating Expanding Turn-taking and interactive match Using a facilitation hierarchy Using wait time Repairing communication breakdowns Provides opportunities for children to communicate choices and relate experiences Uses differentiated questioning for all children to establish higher-level thinking | • |

| Component/Element (Danielson) | Evidence/Artifacts for Teachers (Danielson) | Early Childhood Special Education Teacher Examples (HCPSS) | Early Childhood Special Education Teacher Evidence/Artifacts (HCPSS) |
|---|---|---|---|
| From the Framework for Teacher Evaluation | | Additional examples to those given in the Framework for Teacher Evaluation | |
| 3c. Engaging Students in Learning Activities and assignments Student groups Instructional materials and resources Structure and pacing | Quality of student activities Structure and pacing of activities A variety of cooperative and/or interactive learning processes | Uses high quality questions to deepen child understanding and encourage reflection Poses questions and engages in discussions where children explain or justify their answers Listens to responses of children and builds upon them for the discussion Encourages all children to participate in discussions at their developmental level Uses high-level coaching techniques while working with families and/or caregivers Clarifying questions Paraphrasing Active listening Waiting and silence Uses a variety of instructional strategies and methodologies Provides key elements of active learning for all children (choice, language, materials, manipulation, and support) Provides planned and purposeful learning activities which are relevant to the children Plans and implements individualized modifications to enhance children's participation and learning Provides learning opportunities that promote active learning (minds and/or bodies); tasks may be challenging but children persist Provides instruction that includes appropriate pacing in a well-designed activity Demonstrates knowledge of | Quality of feedback to family and/or caregiver to promote an appropriate learning environment |
| Instruction Assessment criteria Monitoring of student learning Feedback to students | feedback • Students engaged in self- and peer-assessment | assessment instruments related to: o Personal and social development | |

| Component/Element (Danielson) | Evidence/Artifacts for Teachers | Early Childhood Special Education Teacher | Early Childhood Special Education Teacher Evidence/Artifacts |
|---|--|---|--|
| | (Danielson) | Examples (HCPSS) | (HCPSS) |
| From the Framework for Teacher Evaluation | | Additional examples | _ |
| | T | Framework for Te | acher Evaluation |
| Student self-assessment and monitoring | Teacher monitoring of student learning | Canguage & Literacy (including communication) Mathematical thinking Scientific thinking Social studies The arts Physical development and health Functional/Daily routine skills Learning styles, motivators, and reinforcers Demonstrates knowledge of assessment procedures Collaborative assessment procedures Collaborative report writing Follows mandated procedures (federal and state) for the assessment process Demonstrates knowledge of techniques and instruments for family assessment Uses formative assessments (i.e. entrance ticket/exit ticket) to enhance quality of instruction Adjusts instruction in response to evidence of child learning (during activities or between activities) Seizes "teachable moments" and uses child interests to enrich an activity Provides valuable feedback that is timely, constructive, and guiding for improving performance Adjusts IFSP outcomes in response to child progress as well as family resources, priorities, and concerns | active Evaluation |
| | | | |

| Component/Element (Danielson) | Evidence/Artifacts for Teachers (Danielson) | Early Childhood Special Education Teacher Examples (HCPSS) | Early Childhood Special Education Teacher Evidence/Artifacts (HCPSS) |
|--|---|---|--|
| From the Framework for Teacher Evaluation | | Additional examples to those given in the Framework for Teacher Evaluation | |
| 3e. Demonstrating Flexibility and Responsiveness Lesson adjustment Response to students Persistence | Teacher adjustment to lesson as appropriate Teacher response to student interests | Adjusts personalized programs to meet children's needs Actively involves family members Uses appropriate prompts from prompt hierarchies (most to least; least to most; wait, ask, say, show, do) Provides services in natural environments including home and community based settings | Adjustment to activity based on family and/or caregiver input |

Domain 4: Professional Responsibilities

| Component/Element (Danielson) | Evidence/Artifacts for Teachers (Danielson) | Early Childhood Special Education Teacher Examples (HCPSS) | Early Childhood Special Education Teacher Evidence/Artifacts (HCPSS) |
|---|---|---|---|
| From the Framework j | for Teacher Evaluation | Additional examples to those given in the Framework for Teacher Evaluation | |
| 4a. Reflecting On Teaching Accuracy Use in future teaching | Post-observation conference discussion Written reflection on lesson taught Lesson plans with reflective notes Pre- and post-tests with explanations of student misconceptions Anecdotal notes Student survey/feedback on a lesson/unit Audio/video tape of lesson for reflection (class, home, community setting) Samples of student work with reflective notes | Uses child data to reflect on effectiveness and efficiency of instruction and the extent to which goals are achieved Incorporates best practices to improve instruction | |

| Component/Element (Danielson) | Evidence/Artifacts for Teachers (Danielson) | Early Childhood Special Education Teacher Examples (HCPSS) | Early Childhood Special Education Teacher Evidence/Artifacts (HCPSS) |
|--|---|--|---|
| From the Framework for Teacher Evaluation | | Additional examples to those given in the Framework for Teacher Evaluation | |
| 4b. Maintaining Accurate Records Student completion of assignments Student progress in learning Non-instructional records | Instructional and non-instructional records Student progress data Anecdotal notes of student participation/responses Grade book Seating chart that is up to date Lesson plan book/instructional files Relevant student information | Uses appropriate means to maintain accurate, efficient, and confidential records including the use of technology | Early Intervention Record (EIR) Special Education file |
| 4c. Communicating With Families About instructional program About individual students Encouragement of families in instructional program | Teacher interactions with families at school events Parent newsletter Notes to parents Copies of emails/notes to parents Homework that invites parent involvement Teacher webpage Parent conference summaries Parent night participation | Provides frequent information to parents about the instructional program and child progress Responds to family or caregiver input relating to child's program Engages family members in child's program Completes service coordination activities | Copies of daily note home Home visit notes/progress notes |
| 4d. Participating in a Professional Community Relationships with colleagues Participation in school projects Involvement in culture of professional inquiry Service to school | Teacher participation in school events Teacher collaboration with colleagues Meeting agendas/notes School committee participation/leadership List of school and district committee involvement Service to the profession log Record of outside activities teacher has sponsored Supplemental assignments | Participates in team- or school-wide activities (i.e. Back to School Night, Open House, school concerts) Participates in school committees or workgroups Participates in district level committees or workgroups Participates in community projects and/or activities | • |

| Component/Element (Danielson) | Evidence/Artifacts for Teachers (Danielson) | Early Childhood Special Education Teacher Examples (HCPSS) | Early Childhood Special Education Teacher Evidence/Artifacts (HCPSS) |
|--|--|---|--|
| From the Framework for Teacher Evaluation | | Additional examples to those given in the Framework for Teacher Evaluation | |
| | Volunteer and supervision activities | | |
| 4e. Growing and Developing Professionally Enhancement of content knowledge and pedagogical skills Receptivity to feedback from colleagues Service to the profession | Professional learning transcript Plan for action research National Board Certification Mentoring Supervising student teachers Professional organization membership/involvement Teacher awards Reading and applying learning from current educational literature | Completes professional development activities to improve skills Participates in activities to support and improve school programs | Professional awards (SECAC) |
| Integrity/ethical conduct Service to students Advocacy Decision-making Compliance with school/district regulations | Teacher conduct in team and faculty meetings Professional organization leadership roles Leadership roles in the school or in the community | Maintains confidentiality Communicates with honesty and integrity Advocates for resources to support child's success Collaborates with colleagues and parents to solve problems Develops relationships with other agencies to meet needs of child and family Follows policy and procedures by: Demonstrating understanding of federal regulations regarding early childhood programs Implementing local policies, guidelines, and procedures Implementing Third Party Billing procedures Implementing procedures for reporting child abuse/neglect and bullying | |

Supplemental Guidance for Evaluating Occupational Therapist (OT), Physical Therapist (PT), Speech Language Pathologist (SLP), Vision, Hearing, and Adaptive Physical Education (APE) Staff

Based on the Charlotte Danielson Framework for Teaching

A review of this document prior to the pre-observation conference should assist in generating questions and discussion. Some evidence/artifacts listed in Domains 1 and 4 will be helpful, e.g., progress logs, treatment plans (OT and PT only), IEP goals and objectives, relationship of lesson objectives to IEP, and student background information and needs.

Domain 1: Planning and Preparation

| Component/Element (Danielson) | Evidence/Artifacts for Teachers (Danielson) | Early Childhood Special Education Teacher Examples (HCPSS) | Early Childhood Special Education Teacher Evidence/Artifacts (HCPSS) |
|--|--|--|---|
| From the Framework | for Teacher Evaluation | - | to those given in the eacher Evaluation |
| 1a. Demonstrating Knowledge of Content and Pedagogy Content knowledge Prerequisite relationships Content pedagogy | Unit plans, lesson plans, and/or assignments incorporating best practices Shared content knowledge with peers Pre-service and in-service training Active participation in Professional Learning Communities (PLC's) – logs, team agendas A teacher-developed list of common student misconceptions | | Annual treatment plans (for OT or PT) Lesson plans for Support Service Providers, and/or logs/anecdotal notes that have all required components for discipline and incorporate best practices from discipline OT, PT, and SLP service logs require date; number of minutes; times of day; group/individual; treatment/ evaluation/ other; activity; indication of skilled intervention and at least one signature per page Shared content knowledge with peers Record of pre-service and inservice training Record of active involvement in discipline-specific professional learning (staff) meetings (logs, notes from meetings) as well as PLC Certification (for SLP, OT or PT) from Continuing Education that focuses on content and/or clinical skill development |
| The Demonstrating Knowledge of Students Child development Learning process Special needs Student skills, knowledge, and proficiency Interests and cultural heritage | Unit plans, lesson plans, and/or assignments incorporating best practices Communication with families Instructional grouping techniques Student profile information Index cards with student information Lesson plans indicating differentiated instruction, awareness of students needing accommodations and readiness | • | Treatment plans (OT and PT specifically) that are individualized for each student Record of communication with families Evidence of instructional grouping techniques IEPs, 504 plans, BIPs, and Sensory Plans Pertinent health plans, evacuation plans, and medical records Previous assessment and recent data guiding service delivery |

| Component/Element (Danielson) | Evidence/Artifacts for Teachers (Danielson) | Early Childhood Special Education Teacher Examples (HCPSS) | Early Childhood Special Education Teacher Evidence/Artifacts (HCPSS) |
|---|--|---|---|
| From the Framework j | for Teacher Evaluation | Additional examples Framework for Te | - |
| | skill development | | and treatment/educational planning for student |
| Outcomes Value, sequence and alignment Clarity Balance Suitability for diverse learners | Unit plans and/or lesson plans Curriculum map Evidence of modified curriculum (intervention plans, IEPs, enrichment) PLC/Team agendas and minutes that include unit/lesson planning notes | | IEP goals and objectives for individual students based on / embedded into the Common Core State Standards or school/community participation outcomes Benchmark objectives developmentally appropriate and in sequence Evidence of modified curriculum (intervention plans, IEPs, enrichment) Evidence of therapist/teacher participation in grade or content level teams when appropriate and when schedule permits |
| Id. Demonstrating Knowledge of Resources For classroom To extend content knowledge For students (For families) | Unit plans and/or lesson plans Evidence of collaboration and learning with peers and colleagues Record of human resources (i.e. speakers, parent volunteers, civic groups, museums, classroom visitors, field trips) Demonstration/use of school and community resources List of resources with varying levels to accommodate students | | Logs and treatment plans Evidence of collaboration and learning with peers and colleagues Record of human resources (e.g., colleague that mentors on behalf of students, communication with a student's private practitioner for coordination of services) Demonstration/use of school/community resources Adaptation of classroom activities or materials to enhance student participation and learning |
| 1e. Designing Coherent Instruction Learning activities Instructional materials and resources Instructional groups Lesson and unit structures | Unit plans and/or lesson plans showing progression of concept complexity Curriculum map Teacher and student reflection of lessons, learning, or feedback (written or oral) Intellectually challenging tasks | • | Treatment plans and service logs showing progression of task complexity and/or progression toward student independence Data-driven instruction Teacher and student reflection of lessons, learning, or feedback (written or oral) |

| Component/Element (Danielson) | Evidence/Artifacts for Teachers (Danielson) | Early Childhood Special Education Teacher Examples (HCPSS) | Early Childhood Special Education Teacher Evidence/Artifacts (HCPSS) |
|---|---|--|---|
| From the Framework | for Teacher Evaluation | Additional examples Framework for Te | - |
| | Meaningful/respectful tasks organizer Meaningful/respectful tasks | | Teacher/therapist schedules integrated with the regular school program to meet needs of all students on caseload Activities addressing skills that are needed for achievement of IEP goals and objectives Evidence of activity/task modification to address IEP needs within existing classroom routines Evidence of accommodations as specified in IEPs and 504 plans Record of tasks that are meaningful and respectful |
| 1f. Designing Student Assessments Congruence with outcomes Criteria and standards Formative assessments Use for planning | Varied assessment techniques meeting all learning styles Performance assessment tasks Rubrics Student-designed assessment Assignments and assessments including standards that are clearly identified | | Data collection relating to clearly measurable IEP goals/ objectives Assessment data obtained from a variety of sources (teachers, parents, therapist's observations) Assessment reports that include standardized and informal tools Evidence of selection of appropriate assessment tools for each discipline based on IEP goals and objectives and/or diagnostic questions |

Domain 2: The Classroom Environment

| Component/Element (Danielson) | Evidence/Artifacts for Teachers (Danielson) | Early Childhood Special Education Teacher Examples (HCPSS) | Early Childhood Special Education Teacher Evidence/Artifacts (HCPSS) |
|---|---|---|---|
| From the Framework j | for Teacher Evaluation | Additional examples to those given in the Framework for Teacher Evaluation | |
| 2a. Creating an Environment of Respect and Rapport Teacher interaction with students Student interaction with students | Interactions between teacher and students and among students | Interactions between teacher/ therapist and students and among students | • |
| 2b. Establishing a Culture for Learning | Student pride in work | Student pride in work | • |

| Component/Element (Danielson) | Evidence/Artifacts for Teachers (Danielson) | Early Childhood Special Education Teacher Examples (HCPSS) | Early Childhood Special Education Teacher Evidence/Artifacts (HCPSS) |
|---|--|---|--|
| From the Framework j | for Teacher Evaluation | Additional examples Framework for Te | |
| Importance of content Expectations for learning and achievement Student pride in work | Energy and commitment of teacher | Energy and commitment of the teacher/therapist | |
| 2c. Managing Classroom Procedures Instructional groups Transitions Materials and supplies Non-instructional duties Supervision of volunteers and paraprofessionals | Efficient functioning of the class Organization of supplies/resources Smooth transitions Effective use of adults in the classroom | Efficient delivery of services in the environment in which the therapy/instruction takes place, e.g., community, homes, school (pull-out, push-in, co- teaching, etc.) Organization of supplies/resources Smooth transitions Effective use of adults in learning environments Ongoing consultation with classroom staff to promote carryover of therapeutic training/ instruction Supervision of Certified OT Assistants, Speech/Language Pathologist Assistants, and interns according to protocols | |
| 2d. Managing Student Behavior Expectations Monitoring behavior Response to misbehavior | Student conduct Teacher response to student behavior | Student conduct Teacher/therapist response to student behavior including follow-through of BIP or Sensory Plan (if applicable) Physical space is conductive to | • |
| 2e. Organizing Physical Space Safety and accessibility, Arrangement of furniture and resources | Physical space is conducive to instruction Safety guidelines/regulations are adhered to | Physical space is conducive to instruction (an example is student seating (size and arrangement) that promotes posture, facilitates skill development, and ensures access) Safety guidelines/regulations are adhered to Technology is appropriate to student needs | |

Domain 3: Instruction

| Component/Element (Danielson) | Evidence/Artifacts for Teachers (Danielson) | Early Childhood Special Education Teacher Examples (HCPSS) | Early Childhood Special Education Teacher Evidence/Artifacts (HCPSS) |
|---|--|--|--|
| From the Framework | for Teacher Evaluation | Additional examples Framework for Te | • |
| 3a. Communicating with Students Expectations for learning Directions and procedures Explanations of content Use of oral and written language | Clarity of teacher directions and explanations | Clarity of teacher/therapist directions and explanations Therapist/teacher communication of purpose of activities being done with student or family members Use of visual, auditory, and/or tatual support (picture schedules, Boardmaker pictures, verbal cueing, Braille, tactile map) | • |
| 3b. Using Questioning and Discussion Techniques Quality of question Discussion techniques Student participation | Quality and rigor of teacher and student questions and of the discussion High-level questions posed for all students Various techniques employed to maximize participation | Quality and rigor of teacher/ therapist and student questions and discussions Questions, comments, and discussion levels appropriate to activity or task being addressed and to needs of student (drill and practice of skill, e.g.) Accommodations employed to maximize participation | • |
| 3c. Engaging Students in Learning Activities and assignments Student groups Instructional materials and resources Structure and pacing | Quality of student activities Structure and pacing of activities A variety of cooperative and/or interactive learning processes | Quality of student activities Structure and pacing of the lesson A variety of cooperative/interactive learning processes Therapeutic/instructional activities or requirements differentiated for each student | • |
| 3d. Using Assessment in Instruction Assessment criteria Monitoring of student learning Feedback to students Student self-assessment and monitoring 3e. Demonstrating Flexibility and Responsiveness Lesson adjustment Response to students Persistence | Students receiving effective feedback Students engaged in self- and peer-assessment Teacher monitoring of student learning Teacher adjustment to lesson as appropriate Teacher response to student interests | Students receiving effective feedback Students engaged in self- and peer-assessment Teacher monitoring of student learning Teacher/therapist adjustment to lesson/therapeutic technique based upon changing needs/ skills of student, as appropriate Teacher response to student interests | • |

| Component/Element (Danielson) | Evidence/Artifacts for Teachers (Danielson) | Early Childhood Special Education Teacher Examples (HCPSS) | Early Childhood Special Education Teacher Evidence/Artifacts (HCPSS) |
|---|---|---|---|
| From the Framework for Teacher Evaluation | | Additional examples to those given in the Framework for Teacher Evaluation | |
| | | Evidence of teacher/therapist sensitivity to student's frustration level so as to provide "just right challenge" | |

Domain 4: Professional Responsibilities

| Component/Element (Danielson) | Evidence/Artifacts for Teachers (Danielson) | Early Childhood Special Education Teacher Examples (HCPSS) | Early Childhood Special Education Teacher Evidence/Artifacts (HCPSS) |
|--|---|--|---|
| From the Framewor | k for Teacher Evaluation | Additional examples Framework for Te | |
| 4a. Reflecting On Teaching Accuracy Use in future teaching | Post-observation conference discussion Written reflection on lesson taught Lesson plans with reflective notes Pre- and post-tests with explanations of student misconceptions Anecdotal notes Student survey/feedback on a lesson/unit Audio/video tape of lesson for reflection (class, home, community setting) Samples of student work with reflective notes | | Post-observation conference discussion may include examples of Evidence-Based Practice Written reflection on a lesson taught/service provided Adjustment to treatment plans or lesson plans based upon reflection of intervention and student's responses described in logs Student's feedback on treatment session/lesson Anecdotal records Student survey/feedback o a lesson/treatment session Audio/video tape of lesson/treatment session used for reflection Samples of student work with reflective notes |
| 4b. Maintaining Accurate Records Student completion of assignments Student progress in learning Non-instructional records | Instructional and non-instructional records Student progress data Anecdotal notes of student participation/responses Grade book Seating chart that is up to date | • | Data collection that is clear, measurable, and accurate Input into quarterly progress reports done accurately and in a timely manner Service logs/anecdotal notes completed promptly and professionallyOT, PT, and SLP include all required components (see 1a) |

| Component/Element (Danielson) | Evidence/Artifacts for Teachers (Danielson) | Early Childhood Special Education Teacher Examples (HCPSS) | Early Childhood Special Education Teacher Evidence/Artifacts (HCPSS) |
|--|--|--|--|
| From the Framework | From the Framework for Teacher Evaluation | | s to those given in the eacher Evaluation |
| 4c. Communicating With Families About instructional program About individual students Encouragement of families in instructional program | Lesson plan book/ instructional files Relevant student information Teacher interactions with families at school events Parent newsletter Notes to parents Copies of emails/notes to parents Homework that invites parent involvement Teacher webpage Parent conference summaries Parent night participation | • | Documentation of progress toward IEP goals and objectives Lesson plans/treatment plans that are up-to-date Prompt filing of original reports, assessment protocols, and previous years' service logs into student's Special Education file Medical Assistance billing records for identified students completed in a timely manner Certified OT Assistant process (if applicable) carried out correctly and according to schedule Teacher interaction with families at school events Quarterly progress reports for all objectives addressed Notes to parents Copies of reports, e-mails, notes home that are professionally written Homework/home programs that invite parent involvement (when applicable) Evidence of effective conflict resolution strategies with parents Professional and respectful interactions with parents at school meetings, in phone calls, IEP meetings, etc. |
| 4d. Participating in a Professional Community Relationships with colleagues Participation in school projects Involvement in culture of professional inquiry Service to school | Teacher participation in school events Teacher collaboration with colleagues Meeting agendas/notes School committee participation/leadership | • | Teacher participation in school events if schedule allows Teacher collaboration with colleagues Documentation (e.g., notes) from professional learning (staff) meetings School committee participation/leadership unless teacher/therapist is itinerant |


| Component/Element (Danielson) | Evidence/Artifacts for Teachers (Danielson) | Early Childhood Special Education Teacher Examples (HCPSS) | Early Childhood Special Education Teacher Evidence/Artifacts (HCPSS) |
|---|--|--|--|
| From the Framework | for Teacher Evaluation | _ | to those given in the eacher Evaluation |
| 4e. Growing and Developing Professionally Enhancement of content knowledge and pedagogical skills Receptivity to feedback from | List of school and district committee involvement Service to the profession log Record of outside activities teacher has sponsored Supplemental assignments Volunteer and supervision activities Professional learning transcript Plan for action research National Board Certification | • | Evidence of participation at school-wide or countywide levels Service to the profession log Evidence of supplemental assignments Collaboration with school team to ensure student access and to provide realistic recommendations for adaptations, modifications, and strategies Professional development activities (ERO transcript, certificates, contact hour forms, agendas, etc.) Plan for action research |
| colleagues Service to the profession | Mentoring Supervising student teachers Professional organization membership/involvement Teacher awards Reading and applying learning from current educational literature | | Current licensure Evidence of mentoring Supervising students from discipline-specific university programs Professional organization membership/involvement Nomination or receipt of discipline-specific awards Evidence of applying learning from current discipline-specific literature Evidence of continuing education, workshops, inservices, self-study of professional journals, elearning, etc. |
| 4f. Showing Professionalism Integrity/ethical conduct Service to students Advocacy Decision-making Compliance with school/district regulations | Teacher conduct in team and faculty meetings Professional organization leadership roles Leadership roles in the school or in the community Teacher conduct in team and faculty meetings | • | Teacher/therapist conduct in team and faculty meetings Professional organization leadership roles Leadership roles in the school or in the community Attire that is professional and appropriate to learning environment |

| Component/Element (Danielson) | Evidence/Artifacts for Teachers (Danielson) | Early Childhood Special Education Teacher Examples (HCPSS) | Early Childhood Special Education Teacher Evidence/Artifacts (HCPSS) |
|-------------------------------|--|---|---|
| From the Framework j | for Teacher Evaluation | Additional examples to those given in the Framework for Teacher Evaluation | |
| | Professional organization leadership roles Leadership roles in the school or in the community | | Thorough knowledge of procedures related to the HC IEP, including Eligibility and/or Re- evaluation, Present Level, Impact Statement, Special Considerations, Supplementary Aids and Services, Goals and Objectives, Services, and Progress Reports |



THE FRAMEWORK FOR TEACHING EVALUATION INSTRUMENT

2013 EDITION



CHARLOTTE DANIELSON



The Danielson Group

PO Box 7553 • Princeton, NJ 08543 USA (609) 921-2366 (phone) (609) 497-3952 (fax)

Copyright © 2013 The Danielson Group. All rights reserved. First edition 2011. ISBN: 978-0615597829

The Framework for Teaching Evaluation Instrument (2013) is available in PDF format from the Danielson Group website. Any educator may download this file and use the print version in his or her own setting.

However, The Framework for Teaching Evaluation Instrument (2013) may not be incorporated into any third-party software system. The Danielson Group has entered into an exclusive agreement with Teachscape for the digital rights to publish and distribute software products based upon The Framework for Teaching Evaluation Instrument (2013). As such, Teachscape and only Teachscape can incorporate the content of The Framework for Teaching Evaluation Instrument (2013) in its software products. Any direct or indirect attempts by any other company to publish this instrument would constitute a violation of Teachscape's contractual rights, and be deemed to be an illegal expropriation of Charlotte Danielson's intellectual property rights.

THE FRAMEWORK FOR TEACHING EVALUATION INSTRUMENT

2013 EDITION

CHARLOTTE DANIELSON

.....

TABLE OF CONTENTS

| Introduction | 3 |
|--------------|----|
| Domain 1 | 7 |
| Domain 2 | 33 |
| Domain 3 | 57 |
| Domain 4 | 85 |

The Framework for Teaching identifies those aspects of a teacher's responsibilities that have been documented through empirical studies and theoretical research as promoting improved student learning. While the Framework is not the only possible description of practice, these responsibilities seek to define what teachers should know and be able to do in the exercise of their profession.

The 1996 Edition

First published by ASCD in 1996, Enhancing Professional Practice: A Framework for Teaching was an outgrowth of the research compiled by Educational Testing Service (ETS) for the development of Praxis III: Classroom Performance Assessments, an observation-based evaluation of first-year teachers used for the purpose of licensing. The Framework extended this work by examining current research to capture the skills of teaching required not only by novice teachers but by experienced practitioners as well.

The Framework quickly found wide acceptance by teachers, administrators, policymakers, and academics as a comprehensive description of good teaching, including levels of performance—unsatisfactory, basic, proficient, and distinguished—for each of its 22 components.

The 2007 Edition

The 2007 edition of the Framework, also published by ASCD as *Enhancing Professional Practice: A Framework for Teaching*, incorporated several important enhancements. Most importantly, it reflected educational research that had been conducted since 1996; this was fully described in its Appendix, "The Research Foundation." Moreover, the 2007 edition included frameworks for nonclassroom specialist positions, such as school librarians, nurses, and counselors. These individuals, while typically part of the teacher bargaining unit in a school district, have very different responsibilities from those of classroom teachers. Therefore, they need their own frameworks, tailored to the details of their work. These frameworks were written to reflect the recommendations of their professional organizations, such as the American Association of School Librarians, but organized according to the same structure as that of the Framework for Teaching: Planning and Preparation, The Environment, Delivery of Service (the equivalent of Instruction), and Professional Responsibilities.

The 2007 edition of the Framework for Teaching retained the architecture of the 1996 edition; in both cases, the complex work of teaching is divided into 4 domains and 22 components. Furthermore, each component is composed of several smaller elements, which serve to further define the component. A few of the components were renamed:

- 1c: "Selecting Instructional Goals" was changed to "Setting Instructional Outcomes."
- 1f: "Assessing Student Learning" was revised to "Designing Student Assessments."
- 3a: "Communicating Clearly and Accurately" was revised to "Communicating with Students."
- 3d: "Providing Feedback to Students" was altered to "Using Assessment in Instruction."
- 4d: "Contributing to the School and District" was changed to "Participating in a Professional Community."

INTRODUCTION

Most of these revisions were simple clarifications to the language. In the case of 4d, for example, the original name implied to some people that "Contributing to the School and District" was an additional responsibility, not integral to the work of teaching; whereas the new name, "Participating in a Professional Community," suggests that it is an essential professional obligation.

However, the revisions to 1f and 3d were significant: the 2007 edition clearly assigned the design of student assessments (1f) to Domain 1: Planning and Preparation, and 3d: Using Assessment in Instruction to Domain 3: Instruction. These distinctions were not as apparent in the 1996 edition.

The 2011 Edition

In 2009, the Bill and Melinda Gates Foundation embarked on the large research project, Measures of Effective Teaching (MET), which entailed the video capture of over 23,000 lessons, analyzed according to five observation protocols, with the results of those analyses (together with other measures) correlated to value-added measures of student learning. The aim of the study was to determine which aspects of a teacher's practice were most highly correlated with high levels of student progress.

The Framework for Teaching was one of the models selected for this large-scale study, which involved the (online) training and certification of hundreds of observers for the purpose of rating the quality of teaching in the lessons. In order to fulfill this obligation, it became necessary to supply additional tools to aid in the training of observers, so that they could make accurate and consistent judgments about teaching practice as demonstrated in the large numbers of videotaped lessons. The following additional tools included:

- Rubric language tighter even than that of the 2007 edition of the Framework for Teaching. Furthermore, the levels of performance in the 2011 revision are written at the component, rather than the element, level. While providing less detail, the component-level rubrics capture all the essential information from those at the element level and are far easier to use in evaluation than are those at the element level.
- "Critical attributes" for each level of performance for each component. These critical attributes provide essential guidance for observers in distinguishing between practice at adjacent levels of performance. They are of enormous value in training and in the actual work of observation and evaluation.
- Possible examples for each level of performance for each component. These examples serve to illustrate the meanings of the rubric language. However, they should be regarded for what they are: possible examples. They are not intended to describe all the possible ways in which a certain level of performance might be demonstrated in the classroom; those are, of necessity, particular to each grade and subject. The possible examples simply serve to illustrate what practice might look like in a range of settings.

These enhancements to the Framework for Teaching, while created in response to the demands of the MET study, turned out to be valuable additions to the instrument in all its applications. Practitioners found that the enhancements not only made it easier to determine the level of

performance reflected in a classroom for each component of the Framework, but also contributed to judgments that are more accurate and more worthy of confidence. As the stakes in teacher evaluation become higher, this increased accuracy is absolutely essential.

As with the 2007 edition, there were absolutely no changes to the architecture of the 2011 edition. Therefore, those educators who invested resources in learning the language of the 2007 edition simply gained additional tools to help them in the challenging work of applying the Framework to actual classroom teaching.

The 2013 Edition

The principal reason for releasing the 2013 edition of *The Framework for Teaching Evaluation Instrument* was to respond to the instructional implications of the Common Core State Standards (CCSS). Since the CCSS have been adopted in the vast majority of states, it seemed to make sense to explore what these would mean in the classroom.

The CCSS, when fully implemented, will have a profound effect on education in America. They envision, for literacy and mathematics initially, deep engagement by students with important concepts, skills, and perspectives. They emphasize active, rather than passive, learning by students. In all areas, they place a premium on deep conceptual understanding, thinking and reasoning, and the skill of argumentation (students taking a position and supporting it with logic and evidence).

In particular, the CCSS advocate specific recommendations in different curricular areas:

- In ELA and literacy in all fields, a close reading of text and a greater emphasis on nonfiction works in addition to fiction
- In mathematics, a focus on the principal topics in each grade level, with growing fluency and skill in the application of mathematical concepts

To the extent that the CCSS deal with what students should learn in school so they will be prepared for college and careers, the biggest implications are in the areas of curriculum and assessment. Educators and policymakers must revise their curricula and their classroom and district assessments, and must locate instructional materials to support the new learning.

But teachers will also have to acquire new instructional skills in order to bring the CCSS to life for their students. Teaching for deep conceptual understanding, for argumentation, and for logical reasoning have not, after all, been high priorities in most school districts or preparation programs. In most classrooms, students don't take an active role in their own learning, nor do they (respectfully) challenge the thinking of their classmates. All of this will represent a major departure, and therefore a major challenge, for many teachers.

But educators who are familiar with the Framework for Teaching will recognize much in the philosophy of the CCSS that is similar to the underlying concepts of the Framework. After all, the centerpiece of the Framework is student engagement, which is defined not as "busy" or "on task," but as "intellectually active." Learning activities for students may be "hands-on," but they should always be "minds-on." Furthermore, the hallmark of distinguished-level practice in the Framework is that

INTRODUCTION

teachers have been able to create a community of learners, in which students assume a large part of the responsibility for the success of a lesson; they make suggestions, initiate improvements, monitor their own learning against clear standards, and serve as resources to one another.


However, despite a deep shared philosophy of teaching and learning between the CCSS and the Framework, there are some specific additions that can be made to the rubric language to bring it into complete alignment; those have been added, particularly in the following domains:

- Domain 1—1c: Setting Instructional Outcomes, 1e: Designing Coherent Instruction, and 1f: Designing Student Assessments
- Domain 3—3a: Communicating with Students, 3b: Using Questioning and Discussion Techniques, 3c: Engaging Students in Learning, and 3d: Using Assessment in Instruction

But because the Framework is a generic instrument, applying to all disciplines, and the CCSS are discipline specific, many of the enhancements to the Framework are located in the possible examples, rather than in the rubric language or critical attributes for each level of performance.

Attentive readers who are deeply familiar with the Framework may notice some slight modifications to the language of the rubrics themselves; this has been done, as in previous revisions, in the interests of clarity. Teaching is highly complex work, and describing it is also challenging; as we receive feedback on confusing words and phrases, we try to improve the wording to minimize ambiguity. But educators who have become familiar with the 2011 version of the Framework, who "speak that language" and may have completed the online training and assessment program produced by Teachscape, should know that none of the revisions would alter the assessments of teaching represented in the videotaped lessons.

DOMAIN 1



PLANNING AND PREPARATION

DOMAIN 1 • PLANNING AND PREPARATION



1a DEMONSTRATING KNOWLEDGE OF CONTENT AND PEDAGOGY

In order to guide student learning, teachers must have command of the subjects they teach. They must know which concepts and skills are central to a discipline and which are peripheral; they must know how the discipline has evolved into the 21st century, incorporating issues such as global awareness and cultural diversity. Accomplished teachers understand the internal relationships within the disciplines they teach, knowing which concepts and skills are prerequisite to the understanding of others. They are also aware of typical student misconceptions in the discipline and work to dispel them. But knowledge of the content is not sufficient; in advancing student understanding, teachers must be familiar with the particularly pedagogical approaches best suited to each discipline.

The elements of component 1a are:

Knowledge of content and the structure of the discipline

Every discipline has a dominant structure, with smaller components or strands, as well as central concepts and skills.

Knowledge of prerequisite relationships

Some disciplines—for example, mathematics—have important prerequisites; experienced teachers know what these are and how to use them in designing lessons and units.

Knowledge of content-related pedagogy

Different disciplines have "signature pedagogies" that have evolved over time and been found to be most effective in teaching.

Indicators include:

- Lesson and unit plans that reflect important concepts in the discipline
- Lesson and unit plans that accommodate prerequisite relationships among concepts and skills
- Clear and accurate classroom explanations
- Accurate answers to students' questions
- Feedback to students that furthers learning
- · Interdisciplinary connections in plans and practice

POSSIBLE EXAMPLES

UNSATISFACTORY · LEVEL 1

In planning and practice, the teacher makes content errors or does not correct errors made by students. The teacher displays little understanding of prerequisite knowledge important to student learning of the content. The teacher displays little or no understanding of the range of pedagogical approaches suitable to student learning of the content.

BASIC • LEVEL 2

The teacher is familiar with the important concepts in the discipline but displays a lack of awareness of how these concepts relate to one another. The teacher indicates some awareness of prerequisite learning, although such knowledge may be inaccurate or incomplete. The teacher's plans and practice reflect a limited range of pedagogical approaches to the discipline or to the students.

- The teacher makes content errors.
- The teacher does not consider prerequisite relationships when planning.
- The teacher's plans use inappropriate strategies for the discipline.
- The teacher's understanding of the discipline is rudimentary.
- The teacher's knowledge of prerequisite relationships is inaccurate or incomplete.
- Lesson and unit plans use limited instructional strategies, and some are not suitable to the content.

- The teacher says, "The official language of Brazil is Spanish, just like other South American countries."
- The teacher says, "I don't understand why the math book has decimals in the same unit as fractions."
- The teacher has his students copy dictionary definitions each week to help them learn to spell difficult words.
- And others...

- The teacher plans lessons on area and perimeter independently of one another, without linking the concepts together.
- The teacher plans to forge ahead with a lesson on addition with regrouping, even though some students have not fully grasped place value.
- The teacher always plans the same routine to study spelling: pretest on Monday, copy the words five times each on Tuesday and Wednesday, test on Friday.
- · And others...

PROFICIENT • LEVEL 3

The teacher displays solid knowledge of the important concepts in the discipline and how these relate to one another. The teacher demonstrates accurate understanding of prerequisite relationships among topics. The teacher's plans and practice reflect familiarity with a wide range of effective pedagogical approaches in the subject.

- The teacher can identify important concepts of the discipline and their relationships to one another.
- The teacher provides clear explanations of the content.
- The teacher answers students' questions accurately and provides feedback that furthers their learning.
- Instructional strategies in unit and lesson plans are entirely suitable to the content.

DISTINGUISHED • LEVEL 4

The teacher displays extensive knowledge of the important concepts in the discipline and how these relate both to one another and to other disciplines. The teacher demonstrates understanding of prerequisite relationships among topics and concepts and understands the link to necessary cognitive structures that ensure student understanding. The teacher's plans and practice reflect familiarity with a wide range of effective pedagogical approaches in the discipline and the ability to anticipate student misconceptions.

- The teacher cites intra- and interdisciplinary content relationships.
- The teacher's plans demonstrate awareness of possible student misconceptions and how they can be addressed.
- The teacher's plans reflect recent developments in content-related pedagogy.

- The teacher's plan for area and perimeter invites students to determine the shape that will yield the largest area for a given perimeter.
- The teacher has realized her students are not sure how to use a compass, and so she plans to have them practice that skill before introducing the activity on angle measurement.
- The teacher plans to expand a unit on civics by having students simulate a court trial.
- And others...

- In a unit on 19th-century literature, the teacher incorporates information about the history of the same period.
- Before beginning a unit on the solar system, the teacher surveys the students on their beliefs about why it is hotter in the summer than in the winter.
- · And others...

DOMAIN 1 • PLANNING AND PREPARATION



DEMONSTRATING KNOWLEDGE OF STUDENTS

Teachers don't teach content in the abstract; they teach it to students. In order to ensure *student* learning, therefore, teachers must know not only their content and its related pedagogy but also the students to whom they wish to teach that content. In ensuring student learning, teachers must appreciate what recent research in cognitive psychology has confirmed, namely, that students learn through active intellectual engagement with content. While there are patterns in cognitive, social, and emotional developmental stages typical of different age groups, students learn in their individual ways and may have gaps or misconceptions that the teacher needs to uncover in order to plan appropriate learning activities. In addition, students have lives beyond school—lives that include athletic and musical pursuits, activities in their neighborhoods, and family and cultural traditions. Students whose first language is not English, as well as students with other special needs, must be considered when a teacher is planning lessons and identifying resources to ensure that all students will be able to learn.

The elements of component 1b are:

Knowledge of child and adolescent development

Children learn differently at different stages of their lives.

Knowledge of the learning process

Learning requires active intellectual engagement.

Knowledge of students' skills, knowledge, and language proficiency

What students are able to learn at any given time is influenced by their level of knowledge and skill.

Knowledge of students' interests and cultural heritage

Children's backgrounds influence their learning.

Knowledge of students' special needs

Children do not all develop in a typical fashion.

Indicators include:

- Formal and informal information about students gathered by the teacher for use in planning instruction
- Student interests and needs learned by the teacher for use in planning
- · Teacher participation in community cultural events
- Teacher-designed opportunities for families to share their heritages
- Database of students with special needs

CRITICAL ATTRIBUTES

POSSIBLE EXAMPLES

UNSATISFACTORY . LEVEL 1

The teacher displays minimal understanding of how students learn—and little knowledge of their varied approaches to learning, knowledge and skills, special needs, and interests and cultural heritages—and does not indicate that such knowledge is valuable.

BASIC • LEVEL 2

The teacher displays generally accurate knowledge of how students learn and of their varied approaches to learning, knowledge and skills, special needs, and interests and cultural heritages, yet may apply this knowledge not to individual students but to the class as a whole.

- The teacher does not understand child development characteristics and has unrealistic expectations for students.
- The teacher does not try to ascertain varied ability levels among students in the class.
- The teacher is not aware of students' interests or cultural heritages.
- The teacher takes no responsibility to learn about students' medical or learning disabilities.
- The teacher cites developmental theory but does not seek to integrate it into lesson planning.
- The teacher is aware of the different ability levels in the class but tends to teach to the "whole group."
- The teacher recognizes that students have different interests and cultural backgrounds but rarely draws on their contributions or differentiates materials to accommodate those differences.
- The teacher is aware of medical issues and learning disabilities with some students but does not seek to understand the implications of that knowledge.
- The lesson plan includes a teacher presentation for an entire 30-minute period to a group of 7-year-olds.
- The teacher plans to give her ELL students the same writing assignment she gives the rest of the class.
- The teacher plans to teach his class Christmas carols, despite the fact that he has four religions represented among his students.
- And others...

- The teacher's lesson plan has the same assignment for the entire class in spite of the fact that one activity is beyond the reach of some students.
- In the unit on Mexico, the teacher has not incorporated perspectives from the three Mexican-American children in the class.
- Lesson plans make only peripheral reference to students' interests.
- The teacher knows that some of her students have IEPs, but they're so long that she hasn't read them yet.
- And others...

PROFICIENT • LEVEL 3

The teacher understands the active nature of student learning and attains information about levels of development for groups of students. The teacher also purposefully acquires knowledge from several sources about groups of students' varied approaches to learning, knowledge and skills, special needs, and interests and cultural heritages.

- The teacher knows, for groups of students, their levels of cognitive development.
- The teacher is aware of the different cultural groups in the class.
- The teacher has a good idea of the range of interests of students in the class.
- The teacher has identified "high," "medium," and "low" groups of students within the class.
- The teacher is well informed about students' cultural heritages and incorporates this knowledge in lesson planning.
- The teacher is aware of the special needs represented by students in the class.

DISTINGUISHED • LEVEL 4

The teacher understands the active nature of student learning and acquires information about levels of development for individual students. The teacher also systematically acquires knowledge from several sources about individual students' varied approaches to learning, knowledge and skills, special needs, and interests and cultural heritages.

- The teacher uses ongoing methods to assess students' skill levels and designs instruction accordingly.
- The teacher seeks out information from all students about their cultural heritages.
- The teacher maintains a system of updated student records and incorporates medical and/or learning needs into lesson plans.

- The teacher creates an assessment of students' levels of cognitive development.
- The teacher examines previous years' cumulative folders to ascertain the proficiency levels of groups of students in the class.
- The teacher administers a student interest survey at the beginning of the school year.
- The teacher plans activities using his knowledge of students' interests.
- The teacher knows that five of her students are in the Garden Club; she plans to have them discuss horticulture as part of the next biology lesson.
- The teacher realizes that not all of his students are Christian, and so he plans to read a Hanukkah story in December.
- The teacher plans to ask her Spanish-speaking students to discuss their ancestry as part of their social studies unit on South America.
- And others...

- The teacher plans his lesson with three different follow-up activities, designed to meet the varied ability levels of his students.
- The teacher plans to provide multiple project options; each student will select the project that best meets his or her individual approach to learning.
- The teacher encourages students to be aware of their individual reading levels and make independent reading choices that will be challenging but not too difficult.
- The teacher attends the local Mexican heritage day, meeting several of his students' extended family members.
- The teacher regularly creates adapted assessment materials for several students with learning disabilities.
- · And others...

DOMAIN 1 • PLANNING AND PREPARATION



SETTING INSTRUCTIONAL OUTCOMES

Teaching is a purposeful activity; even the most imaginative activities are directed toward certain desired learning. Therefore, establishing instructional outcomes entails identifying exactly what students will be expected to learn; the outcomes describe not what students will do, but what they will learn. The instructional outcomes should reflect important learning and must lend themselves to various forms of assessment through which all students will be able to demonstrate their understanding of the content. Insofar as the outcomes determine the instructional activities, the resources used, their suitability for diverse learners, and the methods of assessment employed, they hold a central place in domain 1.

Learning outcomes may be of a number of different types: factual and procedural knowledge, conceptual understanding, thinking and reasoning skills, and collaborative and communication strategies. In addition, some learning outcomes refer to dispositions; it's important not only that students learn to read but also, educators hope, that they will *like* to read. In addition, experienced teachers are able to link their learning outcomes with outcomes both within their discipline and in other disciplines.

The elements of component 1c are:

Value, sequence, and alignment

Outcomes represent significant learning in the discipline reflecting, where appropriate, the Common Core State Standards.

Clarity

Outcomes must refer to what students will learn, not what they will do, and must permit viable methods of assessment.

Balance

Outcomes should reflect different types of learning, such as knowledge, conceptual understanding, and thinking skills.

Suitability for diverse students

Outcomes must be appropriate for all students in the class.

Indicators include:

- Outcomes of a challenging cognitive level
- Statements of student learning, not student activity
- Outcomes central to the discipline and related to those in other disciplines
- Outcomes permitting assessment of student attainment
- · Outcomes differentiated for students of varied ability

POSSIBLE EXAMPLES

UNSATISFACTORY • LEVEL 1

The outcomes represent low expectations for students and lack of rigor, and not all of these outcomes reflect important learning in the discipline. They are stated as student activities, rather than as outcomes for learning. Outcomes reflect only one type of learning and only one discipline or strand and are suitable for only some students.

BASIC • LEVEL 2

Outcomes represent moderately high expectations and rigor. Some reflect important learning in the discipline and consist of a combination of outcomes and activities. Outcomes reflect several types of learning, but the teacher has made no effort at coordination or integration. Outcomes, based on global assessments of student learning, are suitable for most of the students in the class.

· Outcomes lack rigor.

- Outcomes do not represent important learning in the discipline.
- · Outcomes are not clear or are stated as activities.
- Outcomes are not suitable for many students in the class.
- Outcomes represent a mixture of low expectations and rigor.
- Some outcomes reflect important learning in the discipline.
- · Outcomes are suitable for most of the class.

A learning outcome for a fourth-grade class is to make a poster illustrating a poem.

- All the outcomes for a ninth-grade history class are based on demonstrating factual knowledge.
- The topic of the social studies unit involves the concept of revolutions, but the teacher expects his students to remember only the important dates of battles.
- Despite the presence of a number of ELL students in the class, the outcomes state that all writing must be grammatically correct.
- None of the science outcomes deals with the students' reading, understanding, or interpretation of the text.
- And others...

- Outcomes consist of understanding the relationship between addition and multiplication and memorizing facts.
- The reading outcomes are written with the needs of the "middle" group in mind; however, the advanced students are bored, and some lower-level students are struggling.
- Most of the English Language Arts outcomes are based on narrative.
- · And others...

PROFICIENT • LEVEL 3

Most outcomes represent rigorous and important learning in the discipline and are clear, are written in the form of student learning, and suggest viable methods of assessment. Outcomes reflect several different types of learning and opportunities for coordination, and they are differentiated, in whatever way is needed, for different groups of students.

DISTINGUISHED • LEVEL 4

All outcomes represent high-level learning in the discipline. They are clear, are written in the form of student learning, and permit viable methods of assessment. Outcomes reflect several different types of learning and, where appropriate, represent both coordination and integration. Outcomes are differentiated, in whatever way is needed, for individual students.

- · Outcomes represent high expectations and rigor.
- Outcomes are related to "big ideas" of the discipline.
- Outcomes are written in terms of what students will learn rather than do.
- Outcomes represent a range of types: factual knowledge, conceptual understanding, reasoning, social interaction, management, and communication.
- Outcomes, differentiated where necessary, are suitable to groups of students in the class.
- The teacher's plans reference curricular frameworks or blueprints to ensure accurate sequencing.
- The teacher connects outcomes to previous and future learning.
- Outcomes are differentiated to encourage individual students to take educational risks.

- One of the learning outcomes is for students to "appreciate the aesthetics of 18th-century English poetry."
- The outcomes for the history unit include some factual information, as well as a comparison of the perspectives of different groups in the run-up to the Revolutionary War.
- The learning outcomes include students defending their interpretation of the story with citations from the text.
- And others...

- The teacher encourages his students to set their own goals; he provides them a taxonomy of challenge verbs to help them strive to meet the teacher's higher expectations of them.
- Students will develop a concept map that links previous learning goals to those they are currently working on.
- · Some students identify additional learning.
- The teacher reviews the project expectations and modifies some goals to be in line with students' IEP objectives.
- One of the outcomes for a social studies unit addresses students analyzing the speech of a political candidate for accuracy and logical consistency.
- · And others...

DOMAIN 1 • PLANNING AND PREPARATION



DEMONSTRATING KNOWLEDGE OF RESOURCES

Student learning is enhanced by a teacher's skillful use of resources. Some of these are provided by the school as "official" materials; others are secured by teachers through their own initiative. Resources fall into several different categories: those used in the classroom by students, those available beyond the classroom walls to enhance student learning, resources for teachers to further their own professional knowledge and skill, and resources that can provide noninstructional assistance to students. Teachers recognize the importance of discretion in the selection of resources, selecting those that align directly with the learning outcomes and will be of most use to the students. Accomplished teachers also ensure that the selection of materials and resources is appropriately challenging for every student; texts, for example, are available at various reading levels to make sure all students can gain full access to the content and successfully demonstrate understanding of the learning outcomes. Furthermore, expert teachers look beyond the school for resources to bring their subjects to life and to assist students who need help in both their academic and nonacademic lives.

The elements of component 1d are:

Resources for classroom use

Materials must align with learning outcomes.

Resources to extend content knowledge and pedagogy

Materials that can further teachers' professional knowledge must be available.

Resources for students

Materials must be appropriately challenging.

Indicators include:

- · Materials provided by the district
- Materials provided by professional organizations
- · A range of texts
- · Internet resources
- Community resources
- Ongoing participation by the teacher in professional education courses or professional groups
- · Guest speakers

POSSIBLE EXAMPLES

UNSATISFACTORY . LEVEL 1

The teacher is unaware of resources to assist student learning beyond materials provided by the school or district, nor is the teacher aware of resources for expanding one's own professional skill.

BASIC • LEVEL 2

The teacher displays some awareness of resources beyond those provided by the school or district for classroom use and for extending one's professional skill but does not seek to expand this knowledge.

- The teacher uses only district-provided materials, even when more variety would assist some students.
- The teacher does not seek out resources available to expand her own skill.
- Although the teacher is aware of some student needs, he does not inquire about possible resources.
- The teacher uses materials in the school library but does not search beyond the school for resources.
- The teacher participates in content-area workshops offered by the school but does not pursue other professional development.
- The teacher locates materials and resources for students that are available through the school but does not pursue any other avenues.

- For their unit on China, the students find all of their information in the district-supplied textbook.
- The teacher is not sure how to teach fractions but doesn't know how he's expected to learn it by himself.
- A student says, "It's too bad we can't go to the nature center when we're doing our unit on the environment."
- In the literacy classroom, the teacher has provided only narrative works.
- And others...

- For a unit on ocean life, the teacher really needs more books, but the school library has only three for him to borrow. He does not seek out others from the public library.
- The teacher knows she should learn more about literacy development, but the school offered only one professional development day last year.
- The teacher thinks his students would benefit from hearing about health safety from a professional; he contacts the school nurse to visit his classroom.
- In the second-grade math class, the teacher misuses base 10 blocks in showing students how to represent numbers.
- · And others...

The teacher displays awareness of resources beyond those provided by the school or district, including those on the Internet, for classroom use and for extending one's professional skill, and seeks out such resources.

DISTINGUISHED • LEVEL 4

The teacher's knowledge of resources for classroom use and for extending one's professional skill is extensive, including those available through the school or district, in the community, through professional organizations and universities, and on the Internet.

- Texts are at varied levels.
- Texts are supplemented by guest speakers and field experiences.
- · The teacher facilitates the use of Internet resources.
- · Resources are multidisciplinary.
- The teacher expands her knowledge through professional learning groups and organizations.
- The teacher pursues options offered by universities.
- The teacher provides lists of resources outside the classroom for students to draw on.

- Texts are matched to student skill level.
- The teacher has ongoing relationships with colleges and universities that support student learning.
- The teacher maintains a log of resources for student reference.
- The teacher pursues apprenticeships to increase discipline knowledge.
- The teacher facilitates student contact with resources outside the classroom.

- The teacher provides her fifth graders a range of nonfiction texts about the American Revolution so that regardless of their reading level, all students can participate in the discussion of important concepts.
- The teacher takes an online course on literature to expand her knowledge of great American writers.
- The ELA lesson includes a wide range of narrative and informational reading materials.
- The teacher distributes a list of summer reading materials that will help prepare his eighth graders' transition to high school.
- And others...

- The teacher is not happy with the out-of-date textbook; his students will critique it and write their own material for social studies.
- The teacher spends the summer at Dow Chemical learning more about current research so that she can expand her knowledge base for teaching chemistry.
- The teacher matches students in her Family and Consumer Science class with local businesses; the students spend time shadowing employees to understand how their classroom skills might be used on the job.
- · And others...

DOMAIN 1 • PLANNING AND PREPARATION



DESIGNING COHERENT INSTRUCTION

Designing coherent instruction is the heart of planning, reflecting the teacher's knowledge of content and of the students in the class, the intended outcomes of instruction, and the available resources. Such planning requires that educators have a clear understanding of the state, district, and school expectations for student learning and the skill to translate these into a coherent plan. It also requires that teachers understand the characteristics of the students they teach and the active nature of student learning. Educators must determine how best to sequence instruction in a way that will advance student learning through the required content. Furthermore, such planning requires the thoughtful construction of lessons that contain cognitively engaging learning activities, the incorporation of appropriate resources and materials, and the intentional grouping of students. Proficient practice in this component recognizes that a well-designed instruction plan addresses the learning needs of various groups of students; one size does not fit all. At the distinguished level, the teacher plans instruction that takes into account the specific learning needs of each student and solicits ideas from students on how best to structure the learning. This plan is then implemented in domain 3.

The elements of component 1e are:

Learning activities

Instruction is designed to engage students and advance them through the content.

Instructional materials and resources

Aids to instruction are appropriate to the learning needs of the students.

Instructional groups

Teachers intentionally organize instructional groups to support student learning.

Lesson and unit structure

Teachers produce clear and sequenced lesson and unit structures to advance student learning.

Indicators include:

- · Lessons that support instructional outcomes and reflect important concepts
- Instructional maps that indicate relationships to prior learning
- Activities that represent high-level thinking
- · Opportunities for student choice
- · Use of varied resources
- Thoughtfully planned learning groups
- · Structured lesson plans

POSSIBLE EXAMPLES

UNSATISFACTORY · LEVEL 1

Learning activities are poorly aligned with the instructional outcomes, do not follow an organized progression, are not designed to engage students in active intellectual activity, and have unrealistic time allocations. Instructional groups are not suitable to the activities and offer no variety.

BASIC • LEVEL 2

Some of the learning activities and materials are aligned with the instructional outcomes and represent moderate cognitive challenge, but with no differentiation for different students. Instructional groups partially support the activities, with some variety. The lesson or unit has a recognizable structure; but the progression of activities is uneven, with only some reasonable time allocations.

- Learning activities are boring and/or not well aligned to the instructional goals.
- Materials are not engaging or do not meet instructional outcomes.
- · Instructional groups do not support learning.
- Lesson plans are not structured or sequenced and are unrealistic in their expectations.
- · Learning activities are moderately challenging.
- Learning resources are suitable, but there is limited variety.
- Instructional groups are random, or they only partially support objectives.
- Lesson structure is uneven or may be unrealistic about time expectations.

- After his ninth graders have memorized the parts of the microscope, the teacher plans to have them fill in a worksheet.
- The teacher plans to use a 15-year-old textbook as the sole resource for a unit on communism.
- The teacher organizes her class in rows, seating the students alphabetically; she plans to have students work all year in groups of four based on where they are sitting.
- The teacher's lesson plans are written on sticky notes in his gradebook; they indicate: lecture, activity, or test, along with page numbers in the text.
- And others...

- After a mini-lesson, the teacher plans to have the whole class play a game to reinforce the skill she taught.
- The teacher finds an atlas to use as a supplemental resource during the geography unit.
- The teacher always lets students self-select a working group because they behave better when they can choose whom to sit with.
- The teacher's lesson plans are well formatted, but the timing for many activities is too short to actually cover the concepts thoroughly.
- The plan for the ELA lesson includes only passing attention to students' citing evidence from the text for their interpretation of the short story.
- · And others...

Most of the learning activities are aligned with the instructional outcomes and follow an organized progression suitable to groups of students. The learning activities have reasonable time allocations; they represent significant cognitive challenge, with some differentiation for different groups of students and varied use of instructional groups.

- Learning activities are matched to instructional outcomes.
- Activities provide opportunity for higher-level thinking.
- The teacher provides a variety of appropriately challenging materials and resources.
- Instructional student groups are organized thoughtfully to maximize learning and build on students' strengths.
- The plan for the lesson or unit is well structured, with reasonable time allocations.

- Activities permit student choice.
- Learning experiences connect to other disciplines.
- The teacher provides a variety of appropriately challenging resources that are differentiated for students in the class.

DISTINGUISHED • LEVEL 4

The sequence of learning activities follows a coherent sequence, is aligned to instructional goals, and

is designed to engage students in high-level cogni-

tive activity. These are appropriately differentiated for

individual learners. Instructional groups are varied ap-

propriately, with some opportunity for student choice.

Lesson plans differentiate for individual student needs.

- The teacher reviews her learning activities with a reference to high-level "action verbs" and rewrites some of the activities to increase the challenge level.
- The teacher creates a list of historical fiction titles that will expand her students' knowledge of the age of exploration.
- The teacher plans for students to complete a project in small groups; he carefully selects group members by their reading level and learning style.
- The teacher reviews lesson plans with her principal; they are well structured, with pacing times and activities clearly indicated.
- The fourth-grade math unit plan focuses on the key concepts for that level.
- · And others...

- The teacher's unit on ecosystems lists a variety of challenging activities in a menu; the students choose those that suit their approach to learning.
- While completing their projects, the students will have access to a wide variety of resources that the teacher has coded by reading level so that students can make the best selections.
- After the cooperative group lesson, the students will reflect on their participation and make suggestions.
- The lesson plan clearly indicates the concepts taught in the last few lessons; the teacher plans for his students to link the current lesson outcomes to those they previously learned.
- The teacher has contributed to a curriculum map that organizes the ELA Common Core State Standards in tenth grade into a coherent curriculum.
- And others...

DOMAIN 1 • PLANNING AND PREPARATION



DESIGNING STUDENT ASSESSMENTS

Good teaching requires both assessment of learning and assessment for learning. Assessments of learning ensure that teachers know that students have learned the intended outcomes. These assessments must be designed in such a manner that they provide evidence of the full range of learning outcomes; that is, the methods needed to assess reasoning skills are different from those for factual knowledge. Furthermore, such assessments may need to be adapted to the particular needs of individual students; an ESL student, for example, may need an alternative method of assessment to allow demonstration of understanding. Assessment for learning enables a teacher to incorporate assessments directly into the instructional process and to modify or adapt instruction as needed to ensure student understanding. Such assessments, although used during instruction, must be designed as part of the planning process. These formative assessment strategies are ongoing and may be used by both teachers and students to monitor progress toward understanding the learning outcomes.

The elements of component 1f are:

Congruence with instructional outcomes

Assessments must match learning expectations.

Criteria and standards

Expectations must be clearly defined.

Design of formative assessments

Assessments for learning must be planned as part of the instructional process.

Use for planning

Results of assessment guide future planning.

Indicators include:

- Lesson plans indicating correspondence between assessments and instructional outcomes
- · Assessment types suitable to the style of outcome
- Variety of performance opportunities for students
- Modified assessments available for individual students as needed
- Expectations clearly written with descriptors for each level of performance
- Formative assessments designed to inform minute-to-minute decision making by the teacher during instruction

POSSIBLE EXAMPLES

UNSATISFACTORY • LEVEL 1

Assessment procedures are not congruent with instructional outcomes and lack criteria by which student performance will be assessed. The teacher has no plan to incorporate formative assessment in the lesson or unit.

BASIC • LEVEL 2

Assessment procedures are partially congruent with instructional outcomes. Assessment criteria and standards have been developed, but they are not clear. The teacher's approach to using formative assessment is rudimentary, including only some of the instructional outcomes.

- Assessments do not match instructional outcomes.
- Assessments lack criteria.
- · No formative assessments have been designed.
- Assessment results do not affect future plans.
- Only some of the instructional outcomes are addressed in the planned assessments.
- · Assessment criteria are vague.
- Plans refer to the use of formative assessments, but they are not fully developed.
- Assessment results are used to design lesson plans for the whole class, not individual students.

- The teacher marks papers on the foundation of the U.S. Constitution mostly on grammar and punctuation; for every mistake, the grade drops from an A to a B, a B to a C, etc.
- The teacher says, "What's the difference between formative assessment and the test I give at the end of the unit?"
- The teacher says, "The district gave me this entire curriculum to teach, so I just have to keep moving."
- And others...

- The district goal for the unit on Europe is for students to understand geopolitical relationships; the teacher plans to have the students memorize all the country capitals and rivers.
- The plan indicates that the teacher will pause to "check for understanding" but does not specify a clear process for accomplishing that goal.
- A student asks, "If half the class passed the test, why are we all reviewing the material again?"
- And others...

All the instructional outcomes may be assessed by the proposed assessment plan; assessment methodologies may have been adapted for groups of students. Assessment criteria and standards are clear. The teacher has a well-developed strategy for using formative assessment and has designed particular approaches to be used.

- All the learning outcomes have a method for assessment.
- Assessment types match learning expectations.
- Plans indicate modified assessments when they are necessary for some students.
- · Assessment criteria are clearly written.
- Plans include formative assessments to use during instruction.
- Lesson plans indicate possible adjustments based on formative assessment data.
- The teacher knows that his students will have to write a persuasive essay on the state assessment; he plans to provide them with experiences developing persuasive writing as preparation.
- The teacher has worked on a writing rubric for her research assessment; she has drawn on multiple sources to be sure the levels of expectation will be clearly defined.
- The teacher creates a short questionnaire to distribute to his students at the end of class; using their responses, he will organize the students into different groups during the next lesson's activities.
- Employing the formative assessment of the previous morning's project, the teacher plans to have five students work on a more challenging one while she works with six other students to reinforce the previous morning's concept.
- · And others...


DISTINGUISHED • LEVEL 4

All the instructional outcomes may be assessed by the proposed assessment plan, with clear criteria for assessing student work. The plan contains evidence of student contribution to its development. Assessment methodologies have been adapted for individual students as the need has arisen. The approach to using formative assessment is well designed and includes student as well as teacher use of the assessment information.

- Assessments provide opportunities for student choice.
- Students participate in designing assessments for their own work.
- Teacher-designed assessments are authentic, with real-world application as appropriate.
- Students develop rubrics according to teacherspecified learning objectives.
- Students are actively involved in collecting information from formative assessments and provide input.
- To teach persuasive writing, the teacher plans to have his class research and write to the principal on an issue that is important to the students: the use of cell phones in class.
- The students will write a rubric for their final project on the benefits of solar energy; the teacher has shown them several sample rubrics, and they will refer to those as they create a rubric of their own.
- After the lesson the teacher plans to ask students to rate their understanding on a scale of 1 to 5; the students know that their rating will indicate their activity for the next lesson.
- The teacher has developed a routine for her class; students know that if they are struggling with a math concept, they sit in a small group with her during workshop time.
- And others...

DOMAIN 2 • THE CLASSROOM ENVIRONMENT

DOMAIN 2



THE CLASSROOM ENVIRONMENT

DOMAIN 2 • THE CLASSROOM ENVIRONMENT



CREATING AN ENVIRONMENT OF RESPECT AND RAPPORT

An essential skill of teaching is that of managing relationships with students and ensuring that relationships among students are positive and supportive. Teachers create an environment of respect and rapport in their classrooms by the ways they interact with students and by the interactions they encourage and cultivate among students. An important aspect of respect and rapport relates to how the teacher responds to students and how students are permitted to treat one another. Patterns of interactions are critical to the overall tone of the class. In a respectful environment, all students feel valued, safe, and comfortable taking intellectual risks. They do not fear put-downs or ridicule from either the teacher or other students.

"Respect" shown to the teacher by students should be distinguished from students complying with standards of conduct and behavior. Caring interactions among teachers and students are the hall-mark of component 2a (Creating an Environment of Respect and Rapport); while adherence to the established classroom rules characterizes success in component 2d (Managing Student Behavior).

The elements of component 2a are:

Teacher interactions with students, including both words and actions

A teacher's interactions with students set the tone for the classroom. Through their interactions, teachers convey that they are interested in and care about their students.

Student interactions with other students, including both words and actions

As important as a teacher's treatment of students is, how students are treated by their classmates is arguably even more important to students. At its worst, poor treatment causes students to feel rejected by their peers. At its best, positive interactions among students are mutually supportive and create an emotionally healthy school environment. Teachers not only model and teach students how to engage in respectful interactions with one another but also acknowledge such interactions.

Indicators include:

- · Respectful talk, active listening, and turn-taking
- Acknowledgment of students' backgrounds and lives outside the classroom
- Body language indicative of warmth and caring shown by teacher and students
- Physical proximity
- Politeness and encouragement
- Fairness

POSSIBLE EXAMPLES CRI

UNSATISFACTORY • LEVEL 1

Patterns of classroom interactions, both between teacher and students and among students, are mostly negative, inappropriate, or insensitive to students' ages, cultural backgrounds, and developmental levels. Student interactions are characterized by sarcasm, put-downs, or conflict. The teacher does not deal with disrespectful behavior.

BASIC • LEVEL 2

Patterns of classroom interactions, both between teacher and students and among students, are generally appropriate but may reflect occasional inconsistencies, favoritism, and disregard for students' ages, cultures, and developmental levels. Students rarely demonstrate disrespect for one another. The teacher attempts to respond to disrespectful behavior, with uneven results. The net result of the interactions is neutral, conveying neither warmth nor conflict.

- The teacher is disrespectful toward students or insensitive to students' ages, cultural backgrounds, and developmental levels.
- Student body language indicates feelings of hurt, discomfort, or insecurity.
- The teacher displays no familiarity with, or caring about, individual students.
- The teacher disregards disrespectful interactions among students.
- The quality of interactions between teacher and students, or among students, is uneven, with occasional disrespect or insensitivity.
- The teacher attempts to respond to disrespectful behavior among students, with uneven results.
- The teacher attempts to make connections with individual students, but student reactions indicate that these attempts are not entirely successful.

- A student slumps in his chair following a comment by the teacher.
- Students roll their eyes at a classmate's idea; the teacher does not respond.
- Many students talk when the teacher and other students are talking; the teacher does not correct them
- Some students refuse to work with other students.
- The teacher does not call students by their names.
- And others...

- Students attend passively to the teacher, but tend to talk, pass notes, etc. when other students are talking.
- A few students do not engage with others in the classroom, even when put together in small groups.
- Students applaud halfheartedly following a classmate's presentation to the class.
- The teacher says, "Don't talk that way to your classmates," but the student shrugs her shoulders.
- And others...

Teacher-student interactions are friendly and demonstrate general caring and respect. Such interactions are appropriate to the ages, cultures, and developmental levels of the students. Interactions among students are generally polite and respectful, and students exhibit respect for the teacher. The teacher responds successfully to disrespectful behavior among students. The net result of the interactions is polite, respectful, and business-like, though students may be somewhat cautious about taking intellectual risks.

- Talk between teacher and students and among students is uniformly respectful.
- The teacher successfully responds to disrespectful behavior among students.
- Students participate willingly, but may be somewhat hesitant to offer their ideas in front of classmates.
- The teacher makes general connections with individual students.
- Students exhibit respect for the teacher.

DISTINGUISHED • LEVEL 4

Classroom interactions between teacher and students and among students are highly respectful, reflecting genuine warmth, caring, and sensitivity to students as individuals. Students exhibit respect for the teacher and contribute to high levels of civility among all members of the class. The net result is an environment where all students feel valued and are comfortable taking intellectual risks.

- The teacher demonstrates knowledge and caring about individual students' lives beyond the class and school.
- There is no disrespectful behavior among students.
- When necessary, students respectfully correct one another.
- Students participate without fear of put-downs or ridicule from either the teacher or other students.
- The teacher respects and encourages students' efforts.

- The teacher greets students by name as they enter the class or during the lesson.
- The teacher gets on the same level with students, kneeling, for instance, beside a student working at a desk.
- Students attend fully to what the teacher is saying.
- Students wait for classmates to finish speaking before beginning to talk.
- Students applaud politely following a classmate's presentation to the class.
- Students help each other and accept help from each other.
- The teacher and students use courtesies such as "please," "thank you," and "excuse me."
- The teacher says, "Don't talk that way to your classmates," and the insults stop.
- And others...

- The teacher inquires about a student's soccer game last weekend (or extracurricular activities or hobbies).
- Students say "Shhh" to classmates who are talking while the teacher or another student is speaking.
- Students clap enthusiastically for one another's presentations for a job well done.
- The teacher says, "That's an interesting idea, Josh, but you're forgetting..."
- A student questions a classmate, "Didn't you mean ______?" and the classmate reflects and responds, "Oh, maybe you are right!"
- · And others...

DOMAIN 2 • THE CLASSROOM ENVIRONMENT



ESTABLISHING A CULTURE FOR LEARNING

A "culture for learning" refers to the atmosphere in the classroom that reflects the educational importance of the work undertaken by both students and teacher. It describes the norms that govern the interactions among individuals about the activities and assignments, the value of hard work and perseverance, and the general tone of the class. The classroom is characterized by high cognitive energy, by a sense that what is happening there is important, and by a shared belief that it is essential, and rewarding, to get it right. There are high expectations for all students; the classroom is a place where the teacher and students value learning and hard work.

Teachers who are successful in creating a culture for learning know that students are, by their nature, intellectually curious, and that one of the many challenges of teaching is to direct the students' natural energy toward the content of the curriculum. They also know that students derive great satisfaction, and a sense of genuine power, from mastering challenging content in the same way they experience pride in mastering, for example, a difficult physical skill.

Part of a culture of hard work involves precision in thought and language; teachers whose classrooms display such a culture insist that students use language to express their thoughts clearly. An insistence on precision reflects the importance placed, by both teacher and students, on the quality of thinking; this emphasis conveys that the classroom is a business-like place where important work is being undertaken. The classroom atmosphere may be vibrant, even joyful, but it is not frivolous.

DOMAIN 2 • THE CLASSROOM ENVIRONMENT

The elements of component 2b are:

Importance of the content and of learning

In a classroom with a strong culture for learning, teachers convey the educational value of what the students are learning.

Expectations for learning and achievement

In classrooms with robust cultures for learning, all students receive the message that although the work is challenging, they are capable of achieving it if they are prepared to work hard. A manifestation of teachers' expectations for high student achievement is their insistence on the use of precise language by students.

Student pride in work

When students are convinced of their capabilities, they are willing to devote energy to the task at hand, and they take pride in their accomplishments. This pride is reflected in their interactions with classmates and with the teacher.

Indicators include:

- Belief in the value of what is being learned
- High expectations, supported through both verbal and nonverbal behaviors, for both learning and participation
- Expectation of high-quality work on the part of students
- Expectation and recognition of effort and persistence on the part of students
- High expectations for expression and work products

POSSIBLE EXAMPLES

UNSATISFACTORY . LEVEL 1

The classroom culture is characterized by a lack of teacher or student commitment to learning, and/or little or no investment of student energy in the task at hand. Hard work and the precise use of language are not expected or valued. Medium to low expectations for student achievement are the norm, with high expectations for learning reserved for only one or two students.

The teacher conveys that there is little or no purpose for the work, or that the reasons for doing it are due to external factors.

- The teacher conveys to at least some students that the work is too challenging for them.
- Students exhibit little or no pride in their work.
- Students use language incorrectly; the teacher does not correct them.

BASIC • LEVEL 2

The classroom culture is characterized by little commitment to learning by the teacher or students. The teacher appears to be only "going through the motions," and students indicate that they are interested in the completion of a task rather than the quality of the work. The teacher conveys that student success is the result of natural ability rather than hard work, and refers only in passing to the precise use of language. High expectations for learning are reserved for those students thought to have a natural aptitude for the subject.

- The teacher's energy for the work is neutral, neither indicating a high level of commitment nor ascribing the need to do the work to external forces.
- The teacher conveys high expectations for only some students.
- Students exhibit a limited commitment to complete the work on their own; many students indicate that they are looking for an "easy path."
- The teacher's primary concern appears to be to complete the task at hand.
- The teacher urges, but does not insist, that students use precise language.

The teacher tells students that they're doing a lesson because it's in the book or is district-mandated.

- The teacher says to a student, "Why don't you try this easier problem?"
- Students turn in sloppy or incomplete work.
- Many students don't engage in an assigned task, and yet the teacher ignores their behavior.
- Students have not completed their homework; the teacher does not respond.
- And others...

- The teacher says, "Let's get through this."
- The teacher says, "I think most of you will be able to do this."
- Students consult with one another to determine how to fill in a worksheet, without challenging one another's thinking.
- The teacher does not encourage students who are struggling.
- Only some students get right to work after an assignment is given or after entering the room.
- And others...

The classroom culture is a place where learning is valued by all; high expectations for both learning and hard work are the norm for most students. Students understand their role as learners and consistently expend effort to learn. Classroom interactions support learning, hard work, and the precise use of language.

- The teacher communicates the importance of the content and the conviction that with hard work all students can master the material.
- The teacher demonstrates a high regard for students' abilities.
- The teacher conveys an expectation of high levels of student effort.
- Students expend good effort to complete work of high quality.
- The teacher insists on precise use of language by students.
- The teacher says, "This is important; you'll need to speak grammatical English when you apply for a job."
- The teacher says, "This idea is really important! It's central to our understanding of history."
- The teacher says, "Let's work on this together; it's hard, but you all will be able to do it well."
- The teacher hands a paper back to a student, saying, "I know you can do a better job on this." The student accepts it without complaint.
- Students get to work right away when an assignment is given or after entering the room.
- And others...

DISTINGUISHED • LEVEL 4

The classroom culture is a cognitively busy place, characterized by a shared belief in the importance of learning. The teacher conveys high expectations for learning for all students and insists on hard work; students assume responsibility for high quality by initiating improvements, making revisions, adding detail, and/or assisting peers in their precise use of language.

- The teacher communicates passion for the subject.
- The teacher conveys the satisfaction that accompanies a deep understanding of complex content.
- Students indicate through their questions and comments a desire to understand the content.
- Students assist their classmates in understanding the content.
- Students take initiative in improving the quality of their work.
- Students correct one another in their use of language.
- The teacher says, "It's really fun to find the patterns for factoring polynomials."
- A student says, "I don't really understand why it's better to solve this problem that way."
- A student asks a classmate to explain a concept or procedure since he didn't quite follow the teacher's explanation.
- Students question one another on answers.
- A student asks the teacher for permission to redo a piece of work since she now sees how it could be strengthened.
- · And others...

DOMAIN 2 • THE CLASSROOM ENVIRONMENT



MANAGING CLASSROOM PROCEDURES

A smoothly functioning classroom is a prerequisite to good instruction and high levels of student engagement. Teachers establish and monitor routines and procedures for the smooth operation of the classroom and the efficient use of time. Hallmarks of a well-managed classroom are that instructional groups are used effectively, noninstructional tasks are completed efficiently, and transitions between activities and management of materials and supplies are skillfully done in order to maintain momentum and maximize instructional time. The establishment of efficient routines, and teaching students to employ them, may be inferred from the sense that the class "runs itself."

The elements of component 2c are:

Management of instructional groups

Teachers help students to develop the skills to work purposefully and cooperatively in groups or independently, with little supervision from the teacher.

Management of transitions

Many lessons engage students in different types of activities: large group, small group, independent work. It's important that little time is lost as students move from one activity to another; students know the "drill" and execute it seamlessly.

Management of materials and supplies

Experienced teachers have all necessary materials at hand and have taught students to implement routines for distribution and collection of materials with a minimum of disruption to the flow of instruction.

Performance of classroom routines

Overall, little instructional time is lost in activities such as taking attendance, recording the lunch count, or the return of permission slips for a class trip.

Indicators include:

- · Smooth functioning of all routines
- · Little or no loss of instructional time
- Students playing an important role in carrying out the routines
- · Students knowing what to do, where to move

POSSIBLE EXAMPLES

UNSATISFACTORY . LEVEL 1

Much instructional time is lost due to inefficient classroom routines and procedures. There is little or no evidence of the teacher's managing instructional groups and transitions and/or handling of materials and supplies effectively. There is little evidence that students know or follow established routines.

BASIC • LEVEL 2

Some instructional time is lost due to partially effective classroom routines and procedures. The teacher's management of instructional groups and transitions, or handling of materials and supplies, or both, are inconsistent, leading to some disruption of learning. With regular guidance and prompting, students follow established routines.

- Students not working with the teacher are not productively engaged.
- Transitions are disorganized, with much loss of instructional time.
- There do not appear to be any established procedures for distributing and collecting materials.
- A considerable amount of time is spent off task because of unclear procedures.
- Students not working directly with the teacher are only partially engaged.
- Procedures for transitions seem to have been established, but their operation is not smooth.
- There appear to be established routines for distribution and collection of materials, but students are confused about how to carry them out.
- · Classroom routines function unevenly.

- When moving into small groups, students ask questions about where they are supposed to go, whether they should take their chairs, etc.
- There are long lines for materials and supplies.
- Distributing or collecting supplies is time consuming.
- Students bump into one another when lining up or sharpening pencils.
- At the beginning of the lesson, roll-taking consumes much time and students are not working on anything.
- And others...

- Some students not working with the teacher are off task.
- Transition between large- and small-group activities requires five minutes but is accomplished.
- Students ask what they are to do when materials are being distributed or collected.
- Students ask clarifying questions about procedures.
- Taking attendance is not fully routinized; students are idle while the teacher fills out the attendance form.
- And others...

There is little loss of instructional time due to effective classroom routines and procedures. The teacher's management of instructional groups and transitions, or handling of materials and supplies, or both, are consistently successful. With minimal guidance and prompting, students follow established classroom routines.

- Students are productively engaged during smallgroup or independent work.
- Transitions between large- and small-group activities are smooth.
- Routines for distribution and collection of materials and supplies work efficiently.
- · Classroom routines function smoothly.

DISTINGUISHED • LEVEL 4

Instructional time is maximized due to efficient and seamless classroom routines and procedures. Students take initiative in the management of instructional groups and transitions, and/or the handling of materials and supplies. Routines are well understood and may be initiated by students.

- With minimal prompting by the teacher, students ensure that their time is used productively.
- Students take initiative in distributing and collecting materials efficiently.
- Students themselves ensure that transitions and other routines are accomplished smoothly.

- In small-group work, students have established roles; they listen to one another, summarizing different views, etc.
- Students move directly between large- and small-group activities.
- Students get started on an activity while the teacher takes attendance.
- The teacher has an established timing device, such as counting down, to signal students to return to their desks.
- The teacher has an established attention signal, such as raising a hand or dimming the lights.
- One member of each small group collects materials for the table.
- There is an established color-coded system indicating where materials should be stored.
- Cleanup at the end of a lesson is fast and efficient.
- And others...

- Students redirect classmates in small groups not working directly with the teacher to be more efficient in their work.
- A student reminds classmates of the roles that they are to play within the group.
- A student redirects a classmate to the table he should be at following a transition.
- Students propose an improved attention signal.
- Students independently check themselves into class on the attendance board.
- · And others...

DOMAIN 2 • THE CLASSROOM ENVIRONMENT



MANAGING STUDENT BEHAVIOR

In order for students to be able to engage deeply with content, the classroom environment must be orderly; the atmosphere must feel business-like and productive, without being authoritarian. In a productive classroom, standards of conduct are clear to students; they know what they are permitted to do and what they can expect of their classmates. Even when their behavior is being corrected, students feel respected; their dignity is not undermined. Skilled teachers regard positive student behavior not as an end in itself, but as a prerequisite to high levels of engagement in content.

The elements of component 2d are:

Expectations

It is clear, either from what the teacher says, or by inference from student actions, that expectations for student conduct have been established and that they are being implemented.

Monitoring of student behavior

Experienced teachers seem to have eyes in the backs of their heads; they are attuned to what's happening in the classroom and can move subtly to help students, when necessary, re-engage with the content being addressed in the lesson. At a high level, such monitoring is preventive and subtle, which may make it challenging to observe.

Response to student misbehavior

Even experienced teachers find that their students occasionally violate one or another of the agreed-upon standards of conduct; how the teacher responds to such infractions is an important mark of the teacher's skill. Accomplished teachers try to understand why students are conducting themselves in such a manner (are they unsure of the content? are they trying to impress their friends?) and respond in a way that respects the dignity of the student. The best responses are those that address misbehavior early in an episode, although doing so is not always possible.

Indicators include:

- Clear standards of conduct, possibly posted, and possibly referred to during a lesson
- · Absence of acrimony between teacher and students concerning behavior
- Teacher awareness of student conduct
- · Preventive action when needed by the teacher
- · Absence of misbehavior
- · Reinforcement of positive behavior

CRITICAL ATTRIBUTES

POSSIBLE EXAMPLES

UNSATISFACTORY . LEVEL 1

There appear to be no established standards of conduct, or students challenge them. There is little or no teacher monitoring of student behavior, and response to students' misbehavior is repressive or disrespectful of student dignity.

BASIC • LEVEL 2

Standards of conduct appear to have been established, but their implementation is inconsistent. The teacher tries, with uneven results, to monitor student behavior and respond to student misbehavior.

- The classroom environment is chaotic, with no standards of conduct evident.
- · The teacher does not monitor student behavior.
- Some students disrupt the classroom, without apparent teacher awareness or with an ineffective response.
- The teacher attempts to maintain order in the classroom, referring to classroom rules, but with uneven success.
- The teacher attempts to keep track of student behavior, but with no apparent system.
- The teacher's response to student misbehavior is inconsistent: sometimes harsh, other times lenient.

- Students are talking among themselves, with no attempt by the teacher to silence them.
- An object flies through the air, apparently without the teacher's notice.
- Students are running around the room, resulting in chaos.
- Students use their phones and other electronic devices; the teacher doesn't attempt to stop them.
- And others...

- Classroom rules are posted, but neither the teacher nor the students refer to them.
- The teacher repeatedly asks students to take their seats; some ignore her.
- To one student: "Where's your late pass? Go to the office." To another: "You don't have a late pass? Come in and take your seat; you've missed enough already."
- And others...

Student behavior is generally appropriate. The teacher monitors student behavior against established standards of conduct. Teacher response to student misbehavior is consistent, proportionate, and respectful to students and is effective.

DISTINGUISHED • LEVEL 4

Student behavior is entirely appropriate. Students take an active role in monitoring their own behavior and/or that of other students against standards of conduct. Teacher monitoring of student behavior is subtle and preventive. The teacher's response to student misbehavior is sensitive to individual student needs and respects students' dignity.

- Standards of conduct appear to have been established and implemented successfully.
- Overall, student behavior is generally appropriate.
- · The teacher frequently monitors student behavior.
- The teacher's response to student misbehavior is effective.
- Student behavior is entirely appropriate; any student misbehavior is very minor and swiftly handled.
- The teacher silently and subtly monitors student behavior.
- Students respectfully intervene with classmates at appropriate moments to ensure compliance with standards of conduct.

- Upon a nonverbal signal from the teacher, students correct their behavior.
- The teacher moves to every section of the classroom, keeping a close eye on student behavior.
- The teacher gives a student a "hard look," and the student stops talking to his neighbor.
- · And others...

- A student suggests a revision to one of the classroom rules.
- The teacher notices that some students are talking among themselves and without a word moves nearer to them; the talking stops.
- The teacher speaks privately to a student about misbehavior.
- A student reminds her classmates of the class rule about chewing gum.
- And others...

DOMAIN 2 • THE CLASSROOM ENVIRONMENT



ORGANIZING PHYSICAL SPACE

The use of the physical environment to promote student learning is a hallmark of an experienced teacher. Its use varies, of course, with the age of the students: in a primary classroom, centers and reading corners may structure class activities; while with older students, the position of chairs and desks can facilitate, or inhibit, rich discussion. Naturally, classrooms must be safe (no dangling wires or dangerous traffic patterns), and all students must be able to see and hear what's going on so that they can participate actively. Both the teacher and students must make effective use of electronics and other technology.

The elements of component 2e are:

Safety and accessibility

Physical safety is a primary consideration of all teachers; no learning can occur if students are unsafe or if they don't have access to the board or other learning resources.

Arrangement of furniture and use of physical resources

Both the physical arrangement of a classroom and the available resources provide opportunities for teachers to advance learning; when these resources are used skillfully, students can engage with the content in a productive manner. At the highest levels of performance, the students themselves contribute to the use or adaptation of the physical environment.

Indicators include:

- · Pleasant, inviting atmosphere
- · Safe environment
- · Accessibility for all students
- · Furniture arrangement suitable for the learning activities
- Effective use of physical resources, including computer technology, by both teacher and students

POSSIBLE EXAMPLES

UNSATISFACTORY · LEVEL 1

The classroom environment is unsafe, or learning is not accessible to many. There is poor alignment between the arrangement of furniture and resources, including computer technology, and the lesson activities.

BASIC • LEVEL 2

The classroom is safe, and essential learning is accessible to most students. The teacher makes modest use of physical resources, including computer technology. The teacher attempts to adjust the classroom furniture for a lesson or, if necessary, to adjust the lesson to the furniture, but with limited effectiveness.

- There are physical hazards in the classroom, endangering student safety.
- Many students can't see or hear the teacher or see the board.
- Available technology is not being used even if it is available and its use would enhance the lesson.
- The physical environment is safe, and most students can see and hear the teacher or see the board.
- The physical environment is not an impediment to learning but does not enhance it.
- The teacher makes limited use of available technology and other resources.

- There are electrical cords running around the classroom.
- There is a pole in the middle of the room; some students can't see the board.
- A whiteboard is in the classroom, but it is facing the wall.
- And others...

- The teacher ensures that dangerous chemicals are stored safely.
- The classroom desks remain in two semicircles, requiring students to lean around their classmates during small-group work.
- The teacher tries to use a computer to illustrate a concept but requires several attempts to make the demonstration work.
- · And others...

The classroom is safe, and students have equal access to learning activities; the teacher ensures that the furniture arrangement is appropriate to the learning activities and uses physical resources, including computer technology, effectively.

- The classroom is safe, and all students are able to see and hear the teacher or see the board.
- The classroom is arranged to support the instructional goals and learning activities.
- The teacher makes appropriate use of available technology.

- There are established guidelines concerning where backpacks are left during class to keep the pathways clear; students comply.
- Desks are moved together so that students can work in small groups, or desks are moved into a circle for a class discussion.
- The use of an Internet connection extends the lesson.
- And others...

DISTINGUISHED • LEVEL 4


The classroom environment is safe, and learning is accessible to all students, including those with special needs. The teacher makes effective use of physical resources, including computer technology. The teacher ensures that the physical arrangement is appropriate to the learning activities. Students contribute to the use or adaptation of the physical environment to advance learning.

- Modifications are made to the physical environment to accommodate students with special needs.
- There is total alignment between the learning activities and the physical environment.
- Students take the initiative to adjust the physical environment.
- The teacher and students make extensive and imaginative use of available technology.

- Students ask if they can shift the furniture to better suit small-group work or discussion.
- A student closes the door to shut out noise in the corridor or lowers a blind to block the sun from a classmate's eyes.
- A student suggests an application of the whiteboard for an activity.
- And others...

DOMAIN 3 • INSTRUCTION

DOMAIN 3



INSTRUCTION



COMMUNICATING WITH STUDENTS

Teachers communicate with students for several independent, but related, purposes. First, they convey that teaching and learning are purposeful activities; they make that purpose clear to students. They also provide clear directions for classroom activities so that students know what to do; when additional help is appropriate, teachers model these activities. When teachers present concepts and information, they make those presentations with accuracy, clarity, and imagination, using precise, academic language; where amplification is important to the lesson, skilled teachers embellish their explanations with analogies or metaphors, linking them to students' interests and prior knowledge. Teachers occasionally withhold information from students (for example, in an inquiry science lesson) to encourage them to think on their own, but what information they do convey is accurate and reflects deep understanding of the content. And teachers' use of language is vivid, rich, and error free, affording the opportunity for students to hear language used well and to extend their own vocabularies. Teachers present complex concepts in ways that provide scaffolding and access to students.

The elements of component 3a are:

Expectations for learning

The goals for learning are communicated clearly to students. Even if the goals are not conveyed at the outset of a lesson (for example, in an inquiry science lesson), by the end of the lesson students are clear about what they have been learning.

Directions for activities

Students understand what they are expected to do during a lesson, particularly if students are working independently or with classmates, without direct teacher supervision. These directions for the lesson's activities may be provided orally, in writing, or in some combination of the two, with modeling by the teacher, if it is appropriate.

Explanations of content

Skilled teachers, when explaining concepts and strategies to students, use vivid language and imaginative analogies and metaphors, connecting explanations to students' interests and lives beyond school. The explanations are clear, with appropriate scaffolding, and, where appropriate, anticipate possible student misconceptions. These teachers invite students to be engaged intellectually and to formulate hypotheses regarding the concepts or strategies being presented.

Use of oral and written language

For many students, their teachers' use of language represents their best model of both accurate syntax and a rich vocabulary; these models enable students to emulate such language, making their own more precise and expressive. Skilled teachers seize on opportunities both to use precise, academic vocabulary and to explain their use of it.

Indicators include:

- Clarity of lesson purpose
- Clear directions and procedures specific to the lesson activities
- · Absence of content errors and clear explanations of concepts and strategies
- Correct and imaginative use of language

UNSATISFACTORY . LEVEL 1

The instructional purpose of the lesson is unclear to students, and the directions and procedures are confusing. The teacher's explanation of the content contains major errors and does not include any explanation of strategies students might use. The teacher's spoken or written language contains errors of grammar or syntax. The teacher's academic vocabulary is inappropriate, vague, or used incorrectly, leaving students confused.

At no time during the lesson does the teacher convey to students what they will be learning.

- Students indicate through body language or questions that they don't understand the content being presented.
- The teacher makes a serious content error that will affect students' understanding of the lesson.
- Students indicate through their questions that they are confused about the learning task.
- The teacher's communications include errors of vocabulary or usage or imprecise use of academic language.
- The teacher's vocabulary is inappropriate to the age or culture of the students.

BASIC • LEVEL 2

The teacher's attempt to explain the instructional purpose has only limited success, and/or directions and procedures must be clarified after initial student confusion. The teacher's explanation of the content may contain minor errors; some portions are clear, others difficult to follow. The teacher's explanation does not invite students to engage intellectually or to understand strategies they might use when working independently. The teacher's spoken language is correct but uses vocabulary that is either limited or not fully appropriate to the students' ages or backgrounds. The teacher rarely takes opportunities to explain academic vocabulary.

- The teacher provides little elaboration or explanation about what the students will be learning.
- The teacher's explanation of the content consists of a monologue, with minimal participation or intellectual engagement by students.
- The teacher makes no serious content errors but may make minor ones.
- The teacher's explanations of content are purely procedural, with no indication of how students can think strategically.
- The teacher must clarify the learning task so students can complete it.
- The teacher's vocabulary and usage are correct but unimaginative.
- When the teacher attempts to explain academic vocabulary, it is only partially successful.
- The teacher's vocabulary is too advanced, or too juvenile, for students.
- A student asks, "What are we supposed to be doing?" but the teacher ignores the question.
- The teacher states that to add fractions they must have the same numerator.
- Students have a quizzical look on their faces; some may withdraw from the lesson.
- Students become disruptive or talk among themselves in an effort to follow the lesson.
- The teacher uses technical terms without explaining their meanings.
- The teacher says "ain't."
- And others...

- The teacher mispronounces "_____."
- The teacher says, "And oh, by the way, today we're going to factor polynomials."
- A student asks, "What are we supposed to be doing?" and the teacher clarifies the task.
- A student asks, "What do I write here?" in order to complete a task.
- The teacher says, "Watch me while I show you how to ______," asking students only to listen.
- A number of students do not seem to be following the explanation.
- Students are inattentive during the teacher's explanation of content.
- Students' use of academic vocabulary is imprecise.
- And others...

PROFICIENT • LEVEL 3

The instructional purpose of the lesson is clearly communicated to students, including where it is situated within broader learning; directions and procedures are explained clearly and may be modeled. The teacher's explanation of content is scaffolded, clear, and accurate and connects with students' knowledge and experience. During the explanation of content, the teacher focuses, as appropriate, on strategies students can use when working independently and invites student intellectual engagement. The teacher's spoken and written language is clear and correct and is suitable to students' ages and interests. The teacher's use of academic vocabulary is precise and serves to extend student understanding.

- The teacher states clearly, at some point during the lesson, what the students will be learning.
- The teacher's explanation of content is clear and invites student participation and thinking.
- · The teacher makes no content errors.
- The teacher describes specific strategies students might use, inviting students to interpret them in the context of what they're learning.
- Students engage with the learning task, indicating that they understand what they are to do.
- If appropriate, the teacher models the process to be followed in the task.
- The teacher's vocabulary and usage are correct and entirely suited to the lesson, including, where appropriate, explanations of academic vocabulary.
- The teacher's vocabulary is appropriate to students' ages and levels of development.
- The teacher says, "By the end of today's lesson you're all going to be able to factor different types of polynomials."
- In the course of a presentation of content, the teacher asks students, "Can anyone think of an example of that?"
- The teacher uses a board or projection device for task directions so that students can refer to it without requiring the teacher's attention.
- The teacher says, "When you're trying to solve a math problem like this, you might think of a similar, but simpler, problem you've done in the past and see whether the same approach would work."
- The teacher explains passive solar energy by inviting students to think about the temperature in a closed car on a cold, but sunny, day or about the water in a hose that has been sitting in the sun.
- The teacher uses a Venn diagram to illustrate the distinctions between a republic and a democracy.
- And others...

DISTINGUISHED • LEVEL 4

The teacher links the instructional purpose of the lesson to the larger curriculum; the directions and procedures are clear and anticipate possible student misunderstanding. The teacher's explanation of content is thorough and clear, developing conceptual understanding through clear scaffolding and connecting with students' interests. Students contribute to extending the content by explaining concepts to their classmates and suggesting strategies that might be used. The teacher's spoken and written language is expressive, and the teacher finds opportunities to extend students' vocabularies, both within the discipline and for more general use. Students contribute to the correct use of academic vocabulary.

- If asked, students are able to explain what they are learning and where it fits into the larger curriculum context.
- The teacher explains content clearly and imaginatively, using metaphors and analogies to bring content to life.
- The teacher points out possible areas for misunderstanding.
- The teacher invites students to explain the content to their classmates.
- Students suggest other strategies they might use in approaching a challenge or analysis.
- The teacher uses rich language, offering brief vocabulary lessons where appropriate, both for general vocabulary and for the discipline.
- · Students use academic language correctly.
- The teacher says, "Here's a spot where some students have difficulty; be sure to read it carefully."
- The teacher asks a student to explain the task to other students.
- When clarification about the learning task is needed, a student offers it to classmates.
- The teacher, in explaining the westward movement in U.S. history, invites students to consider that historical period from the point of view of the Native Peoples.
- The teacher asks, "Who would like to explain this idea to us?"
- A student asks, "Is this another way we could think about analogies?"
- A student explains an academic term to classmates.
- The teacher pauses during an explanation of the civil rights movement to remind students that the prefix in- as in inequality means "not" and that the prefix un- also means the same thing.
- A student says to a classmate, "I think that side of the triangle is called the hypotenuse."
- And others...



USING QUESTIONING AND DISCUSSION TECHNIQUES

Questioning and discussion are the only instructional strategies specifically referred to in the Framework for Teaching, a decision that reflects their central importance to teachers' practice. In the Framework it is important that questioning and discussion be used as techniques to deepen student understanding rather than serve as recitation, or a verbal "quiz." Good teachers use divergent as well as convergent questions, framed in such a way that they invite students to formulate hypotheses, make connections, or challenge previously held views. Students' responses to questions are valued; effective teachers are especially adept at responding to and building on student responses and making use of their ideas. High-quality questions encourage students to make connections among concepts or events previously believed to be unrelated and to arrive at new understandings of complex material. Effective teachers also pose questions for which they do not know the answers. Even when a question has a limited number of correct responses, the question, being nonformulaic, is likely to promote student thinking.

Class discussions are animated, engaging all students in important issues and promoting the use of precise language to deepen and extend their understanding. These discussions may be based around questions formulated by the students themselves. Furthermore, when a teacher is building on student responses to questions (whether posed by the teacher or by other students), students are challenged to explain their thinking and to cite specific text or other evidence (for example, from a scientific experiment) to back up a position. This focus on argumentation forms the foundation of logical reasoning, a critical skill in all disciplines.

Not all questions must be at a high cognitive level in order for a teacher's performance to be rated at a high level; that is, when exploring a topic, a teacher might begin with a series of questions of low cognitive challenge to provide a review, or to ensure that everyone in the class is "on board." Furthermore, if questions are at a high level, but only a few students participate in the discussion, the teacher's performance on the component cannot be judged to be at a high level. In addition, during lessons involving students in small-group work, the quality of the students' questions and discussion in their small groups may be considered as part of this component. In order for students to formulate high-level questions, they must have learned how to do so. Therefore, high-level questions from students, either in the full class or in small-group discussions, provide evidence that these skills have been taught.

The elements of component 3b are:

Quality of questions/prompts

Questions of high quality cause students to think and reflect, to deepen their understanding, and to test their ideas against those of their classmates. When teachers ask questions of high quality, they ask only a few of them and provide students with sufficient time to think about their responses, to reflect on the comments of their classmates, and to deepen their understanding. Occasionally, for the purposes of review, teachers ask students a series of (usually low-level) questions in a type of verbal quiz. This technique may be helpful for the purpose of establishing the facts of a historical event, for example, but should not be confused with the use of questioning to deepen students' understanding.

Discussion techniques

Effective teachers promote learning through discussion. A foundational skill that students learn through engaging in discussion is that of explaining and justifying their reasoning and conclusions, based on specific evidence. Teachers skilled in the use of questioning and discussion techniques challenge students to examine their premises, to build a logical argument, and to critique the arguments of others. Some teachers report, "We discussed x," when what they mean is "I said x." That is, some teachers confuse discussion with explanation of content; as important as that is, it's not discussion. Rather, in a true discussion a teacher poses a question and invites all students' views to be heard, enabling students to engage in discussion directly with one another, not always mediated by the teacher. Furthermore, in conducting discussions, skilled teachers build further questions on student responses and insist that students examine their premises, build a logical argument, and critique the arguments of others.

Student participation

In some classes a few students tend to dominate the discussion; other students, recognizing this pattern, hold back their contributions. The skilled teacher uses a range of techniques to encourage all students to contribute to the discussion and enlists the assistance of students to ensure this outcome.

Indicators include:

- Questions of high cognitive challenge, formulated by both students and teacher
- Questions with multiple correct answers or multiple approaches, even when there is a single correct response
- Effective use of student responses and ideas
- Discussion, with the teacher stepping out of the central, mediating role
- Focus on the reasoning exhibited by students in discussion, both in give-and-take with the teacher and with their classmates
- High levels of student participation in discussion

UNSATISFACTORY • LEVEL 1

The teacher's questions are of low cognitive challenge, with single correct responses, and are asked in rapid succession. Interaction between the teacher and students is predominantly recitation style, with the teacher mediating all questions and answers; the teacher accepts all contributions without asking students to explain their reasoning. Only a few students participate in the discussion.

Questions are rapid-fire and convergent, with a single correct answer.

- · Questions do not invite student thinking.
- All discussion is between the teacher and students; students are not invited to speak directly to one another.
- The teacher does not ask students to explain their thinking.
- Only a few students dominate the discussion.

BASIC • LEVEL 2

The teacher's questions lead students through a single path of inquiry, with answers seemingly determined in advance. Alternatively, the teacher attempts to ask some questions designed to engage students in thinking, but only a few students are involved. The teacher attempts to engage all students in the discussion, to encourage them to respond to one another, and to explain their thinking, with uneven results.

- The teacher frames some questions designed to promote student thinking, but many have a single correct answer, and the teacher calls on students quickly.
- The teacher invites students to respond directly to one another's ideas, but few students respond.
- The teacher calls on many students, but only a small number actually participate in the discussion.
- The teacher asks students to explain their reasoning, but only some students attempt to do so.

- All questions are of the "recitation" type, such as "What is 3 x 4?"
- The teacher asks a question for which the answer is on the board; students respond by reading it.
- The teacher calls only on students who have their hands up.
- A student responds to a question with wrong information, and the teacher doesn't follow up.
- And others...

- Many questions are of the "recitation" type, such as "How many members of the House of Representatives are there?"
- The teacher asks, "Who has an idea about this?"
 The usual three students offer comments.
- The teacher asks, "Maria, can you comment on lan's idea?" but Maria does not respond or makes a comment directly to the teacher.
- The teacher asks a student to explain his reasoning for why 13 is a prime number but does not follow up when the student falters.
- · And others...

PROFICIENT • LEVEL 3

While the teacher may use some low-level questions, he poses questions designed to promote student thinking and understanding. The teacher creates a genuine discussion among students, providing adequate time for students to respond and stepping aside when doing so is appropriate. The teacher challenges students to justify their thinking and successfully engages most students in the discussion, employing a range of strategies to ensure that most students are heard.

- The teacher uses open-ended questions, inviting students to think and/or offer multiple possible answers.
- · The teacher makes effective use of wait time.
- Discussions enable students to talk to one another without ongoing mediation by teacher.
- The teacher calls on most students, even those who don't initially volunteer.
- · Many students actively engage in the discussion.
- The teacher asks students to justify their reasoning, and most attempt to do so.

DISTINGUISHED • LEVEL 4

The teacher uses a variety or series of questions or prompts to challenge students cognitively, advance high-level thinking and discourse, and promote metacognition. Students formulate many questions, initiate topics, challenge one another's thinking, and make unsolicited contributions. Students themselves ensure that all voices are heard in the discussion.

- · Students initiate higher-order questions.
- The teacher builds on and uses student responses to questions in order to deepen student understanding.
- · Students extend the discussion, enriching it.
- Students invite comments from their classmates during a discussion and challenge one another's thinking.
- Virtually all students are engaged in the discussion.

- The teacher asks, "What might have happened if the colonists had not prevailed in the American war for independence?"
- The teacher uses the plural form in asking questions, such as "What are some things you think might contribute to ______?"
- The teacher asks, "Maria, can you comment on lan's idea?" and Maria responds directly to lan.
- The teacher poses a question, asking every student to write a brief response and then share it with a partner, before inviting a few to offer their ideas to the entire class.
- The teacher asks students when they have formulated an answer to the question "Why do you think Huck Finn did _____?" to find the reason in the text and to explain their thinking to a neighbor.
- · And others...

- A student asks, "How many ways are there to get this answer?"
- A student says to a classmate, "I don't think I agree with you on this, because..."
- A student asks of other students, "Does anyone have another idea how we might figure this out?"
- A student asks, "What if...?"
- · And others...



ENGAGING STUDENTS IN LEARNING

Student engagement in learning is the centerpiece of the Framework for Teaching; all other components contribute to it. When students are engaged in learning, they are not merely "busy," nor are they only "on task." Rather, they are intellectually active in learning important and challenging content. The critical distinction between a classroom in which students are compliant and busy, and one in which they are engaged, is that in the latter students are developing their understanding through what they do. That is, they are engaged in discussion, debate, answering "what if?" questions, discovering patterns, and the like. They may be selecting their work from a range of (teacher-arranged) choices, and making important contributions to the intellectual life of the class. Such activities don't typically consume an entire lesson, but they are essential components of engagement.

A lesson in which students are engaged usually has a discernible structure: a beginning, a middle, and an end, with scaffolding provided by the teacher or by the activities themselves. Student tasks are organized to provide cognitive challenge, and then students are encouraged to reflect on what they have done and what they have learned. That is, the lesson has closure, in which teachers encourage students to derive the important learning from the learning tasks, from the discussion, or from what they have read. Critical questions for an observer in determining the degree of student engagement are "What are the students being asked to do? Does the learning task involve thinking? Are students challenged to discern patterns or make predictions?" If the answer to these questions is that students are, for example, filling in blanks on a worksheet or performing a rote procedure, they are unlikely to be cognitively engaged.

In observing a lesson, it is essential not only to watch the teacher but also to pay close attention to the students and what they are doing. The best evidence for student engagement is what students are saying and doing as a consequence of what the teacher does, or has done, or has planned. And while students may be physically active (e.g., using manipulative materials in mathematics or making a map in social studies), it is not essential that they be involved in a hands-on manner; it is, however, essential that they be challenged to be "minds-on."

The elements of component 3c are:

Activities and assignments

The activities and assignments are the centerpiece of student engagement, since they determine what it is that students are asked to do. Activities and assignments that promote learning require student thinking that emphasizes depth over breadth and encourage students to explain their thinking.

Grouping of students

How students are grouped for instruction (whole class, small groups, pairs, individuals) is one of the many decisions teachers make every day. There are many options; students of similar background and skill may be clustered together, or the more-advanced students may be spread around into the different groups. Alternatively, a teacher might permit students to select their own groups, or they could be formed randomly.

Instructional materials and resources

The instructional materials a teacher selects to use in the classroom can have an enormous impact on students' experience. Though some teachers are obliged to use a school's or district's officially sanctioned materials, many teachers use these selectively or supplement them with others of their choosing that are better suited to engaging students in deep learning—for example, the use of primary source materials in social studies.

Structure and pacing

No one, whether an adult or a student, likes to be either bored or rushed in completing a task. Keeping things moving, within a well-defined structure, is one of the marks of an experienced teacher. And since much of student learning results from their reflection on what they have done, a well-designed lesson includes time for reflection and closure.

Indicators include:

- Student enthusiasm, interest, thinking, problem solving, etc.
- Learning tasks that require high-level student thinking and invite students to explain their thinking
- Students highly motivated to work on all tasks and persistent even when the tasks are challenging
- Students actively "working," rather than watching while their teacher "works"
- Suitable pacing of the lesson: neither dragged out nor rushed, with time for closure and student reflection

71

POSSIBLE EXAMPLES

UNSATISFACTORY · LEVEL 1

The learning tasks/activities, materials, and resources are poorly aligned with the instructional outcomes, or require only rote responses, with only one approach possible. The groupings of students are unsuitable to the activities. The lesson has no clearly defined structure, or the pace of the lesson is too slow or rushed.

BASIC • LEVEL 2

The learning tasks and activities are partially aligned with the instructional outcomes but require only minimal thinking by students and little opportunity for them to explain their thinking, allowing most students to be passive or merely compliant. The groupings of students are moderately suitable to the activities. The lesson has a recognizable structure; however, the pacing of the lesson may not provide students the time needed to be intellectually engaged or may be so slow that many students have a considerable amount of "downtime."

- Few students are intellectually engaged in the lesson.
- Learning tasks/activities and materials require only recall or have a single correct response or method.
- Instructional materials used are unsuitable to the lesson and/or the students.
- The lesson drags or is rushed.
- Only one type of instructional group is used (whole group, small groups) when variety would promote more student engagement.
- Some students are intellectually engaged in the lesson
- Learning tasks are a mix of those requiring thinking and those requiring recall.
- Student engagement with the content is largely passive; the learning consists primarily of facts or procedures.
- The materials and resources are partially aligned to the lesson objectives.
- Few of the materials and resources require student thinking or ask students to explain their thinking.
- The pacing of the lesson is uneven—suitable in parts but rushed or dragging in others.
- The instructional groupings used are partially appropriate to the activities.
- Most students disregard the assignment given by the teacher; it appears to be much too difficult for them.
- Students fill out the lesson worksheet by copying words from the board.
- Students are using math manipulative materials in a rote activity.
- The teacher lectures for 45 minutes.
- Most students don't have time to complete the assignment; the teacher moves on in the lesson.
- And others...

- Students in only three of the five small groups are figuring out an answer to the assigned problem; the others seem to be unsure how they should proceed.
- Students are asked to fill in a worksheet, following an established procedure.
- There is a recognizable beginning, middle, and end to the lesson.
- The teacher lectures for 20 minutes and provides 15 minutes for the students to write an essay; not all students are able to complete it.
- And others...

PROFICIENT • LEVEL 3

The learning tasks and activities are fully aligned with the instructional outcomes and are designed to challenge student thinking, inviting students to make their thinking visible. This technique results in active intellectual engagement by most students with important and challenging content and with teacher scaffolding to support that engagement. The groupings of students are suitable to the activities. The lesson has a clearly defined structure, and the pacing of the lesson is appropriate, providing most students the time needed to be intellectually engaged.

- Most students are intellectually engaged in the lesson.
- Most learning tasks have multiple correct responses or approaches and/or encourage higher-order thinking.
- Students are invited to explain their thinking as part of completing tasks.
- Materials and resources support the learning goals and require intellectual engagement, as appropriate.
- The pacing of the lesson provides students the time needed to be intellectually engaged.
- The teacher uses groupings that are suitable to the lesson activities.

DISTINGUISHED • LEVEL 4

Virtually all students are intellectually engaged in challenging content through well-designed learning tasks and activities that require complex thinking by students. The teacher provides suitable scaffolding and challenges students to explain their thinking. There is evidence of some student initiation of inquiry and student contributions to the exploration of important content; students may serve as resources for one another. The lesson has a clearly defined structure, and the pacing of the lesson provides students the time needed not only to intellectually engage with and reflect upon their learning but also to consolidate their understanding.

- Virtually all students are intellectually engaged in the lesson.
- Lesson activities require high-level student thinking and explanations of their thinking.
- Students take initiative to improve the lesson by (1) modifying a learning task to make it more meaningful or relevant to their needs,
 (2) suggesting modifications to the grouping patterns used, and/or (3) suggesting modifications or additions to the materials being used.
- Students have an opportunity for reflection and closure on the lesson to consolidate their understanding.
- Five students (out of 27) have finished an assignment early and begin talking among themselves; the teacher assigns a follow-up activity.
- Students are asked to formulate a hypothesis about what might happen if the American voting system allowed for the direct election of presidents and to explain their reasoning.
- Students are given a task to do independently, then to discuss with a table group, followed by a reporting from each table.
- Students are asked to create different representations of a large number using a variety of manipulative materials.
- The lesson is neither rushed nor does it drag.
- And others...

- Students are asked to write an essay in the style of Hemmingway and to describe which aspects of his style they have incorporated.
- Students determine which of several tools—e.g., a protractor, spreadsheet, or graphing calculator would be most suitable to solve a math problem.
- A student asks whether they might remain in their small groups to complete another section of the activity, rather than work independently.
- Students identify or create their own learning materials.
- Students summarize their learning from the lesson.
- And others...



USING ASSESSMENT IN INSTRUCTION

Assessment of student learning plays an important new role in teaching: no longer signaling the *end* of instruction, it is now recognized to be an integral *part* of instruction. While assessment *of* learning has always been and will continue to be an important aspect of teaching (it's important for teachers to know whether students have learned what teachers intend), assessment *for* learning has increasingly come to play an important role in classroom practice. And in order to assess student learning for the purposes of instruction, teachers must have a "finger on the pulse" of a lesson, monitoring student understanding and, where feedback is appropriate, offering it to students.

A teacher's actions in monitoring student learning, while they may superficially look the same as those used in monitoring student behavior, have a fundamentally different purpose. When monitoring behavior, teachers are alert to students who may be passing notes or bothering their neighbors; when monitoring student learning, teachers look carefully at what students are writing, or listen carefully to the questions students ask, in order to gauge whether they require additional activity or explanation to grasp the content. In each case, the teacher may be circulating in the room, but his or her purpose in doing so is quite different in the two situations.

Similarly, on the surface, questions asked of students for the purpose of monitoring learning are fundamentally different from those used to build understanding; in the former, the questions seek to reveal students' misconceptions, whereas in the latter the questions are designed to explore relationships or deepen understanding. Indeed, for the purpose of monitoring, many teachers create questions specifically to elicit the extent of student understanding and use additional techniques (such as exit tickets) to determine the degree of understanding of every student in the class. Teachers at high levels of performance in this component, then, demonstrate the ability to encourage students and actually teach them the necessary skills of monitoring their own learning against clear standards.

But as important as monitoring student learning and providing feedback to students are, however, they are greatly strengthened by a teacher's skill in making mid-course corrections when needed, seizing on a "teachable moment," or enlisting students' particular interests to enrich an explanation.

The elements of component 3d are:

Assessment criteria

It is essential that students know the criteria for assessment. At its highest level, students themselves have had a hand in articulating the criteria (for example, of a clear oral presentation).

Monitoring of student learning

A teacher's skill in eliciting evidence of student understanding is one of the true marks of expertise. This is not a hit-or-miss effort, but is planned carefully in advance. Even after planning carefully, however, a teacher must weave monitoring of student learning seamlessly into the lesson, using a variety of techniques.

Feedback to students

Feedback on learning is an essential element of a rich instructional environment; without it, students are constantly guessing at how they are doing and at how their work can be improved. Valuable feedback must be timely, constructive, and substantive and must provide students the guidance they need to improve their performance.

Student self-assessment and monitoring of progress

The culmination of students' assumption of responsibility for their learning is when they monitor their own learning and take appropriate action. Of course, they can do these things only if the criteria for learning are clear and if they have been taught the skills of checking their work against clear criteria.

Indicators include:

- The teacher paying close attention to evidence of student understanding
- The teacher posing specifically created questions to elicit evidence of student understanding
- The teacher circulating to monitor student learning and to offer feedback
- Students assessing their own work against established criteria

POSSIBLE EXAMPLES

UNSATISFACTORY · LEVEL 1

Students do not appear to be aware of the assessment criteria, and there is little or no monitoring of student learning; feedback is absent or of poor quality. Students do not engage in self- or peer assessment.

BASIC • LEVEL 2

Students appear to be only partially aware of the assessment criteria, and the teacher monitors student learning for the class as a whole. Questions and assessments are rarely used to diagnose evidence of learning. Feedback to students is general, and few students assess their own work.

- The teacher gives no indication of what high-quality work looks like.
- The teacher makes no effort to determine whether students understand the lesson.
- Students receive no feedback, or feedback is global or directed to only one student.
- The teacher does not ask students to evaluate their own or classmates' work.
- There is little evidence that the students understand how their work will be evaluated.
- The teacher monitors understanding through a single method, or without eliciting evidence of understanding from students.
- Feedback to students is vague and not oriented toward future improvement of work.
- The teacher makes only minor attempts to engage students in self- or peer assessment.

- A student asks, "How is this assignment going to be graded?"
- A student asks, "Is this the right way to solve this problem?" but receives no information from the teacher.
- The teacher forges ahead with a presentation without checking for understanding.
- After the students present their research on globalization, the teacher tells them their letter grade; when students ask how he arrived at the grade, the teacher responds, "After all these years in education, I just know what grade to give."
- And others...

- The teacher asks, "Does anyone have a question?
- When a student completes a problem on the board, the teacher corrects the student's work without explaining why.
- The teacher says, "Good job, everyone."
- The teacher, after receiving a correct response from one student, continues without ascertaining whether other students understand the concept.
- The students receive their tests back; each one is simply marked with a letter grade at the top.
- · And others...

PROFICIENT • LEVEL 3

Students appear to be aware of the assessment criteria, and the teacher monitors student learning for groups of students. Questions and assessments are regularly used to diagnose evidence of learning. Teacher feedback to groups of students is accurate and specific; some students engage in self-assessment.

- The teacher makes the standards of high-quality work clear to students.
- The teacher elicits evidence of student understanding.
- Students are invited to assess their own work and make improvements; most of them do so.
- Feedback includes specific and timely guidance, at least for groups of students.

- The teacher circulates during small-group or independent work, offering suggestions to students.
- The teacher uses specifically formulated questions to elicit evidence of student understanding.
- The teacher asks students to look over their papers to correct their errors; most of them engage in this task.
- · And others...

DISTINGUISHED • LEVEL 4

Assessment is fully integrated into instruction, through extensive use of formative assessment. Students appear to be aware of, and there is some evidence that they have contributed to, the assessment criteria. Questions and assessments are used regularly to diagnose evidence of learning by individual students. A variety of forms of feedback, from both teacher and peers, is accurate and specific and advances learning. Students self-assess and monitor their own progress. The teacher successfully differentiates instruction to address individual students' misunderstandings.

- Students indicate that they clearly understand the characteristics of high-quality work, and there is evidence that students have helped establish the evaluation criteria.
- The teacher is constantly "taking the pulse" of the class; monitoring of student understanding is sophisticated and continuous and makes use of strategies to elicit information about individual student understanding.
- Students monitor their own understanding, either on their own initiative or as a result of tasks set by the teacher.
- High-quality feedback comes from many sources, including students; it is specific and focused on improvement.
- The teacher reminds students of the characteristics of high-quality work, observing that the students themselves helped develop them.
- While students are working, the teacher circulates, providing specific feedback to individual students.
- The teacher uses popsicle sticks or exit tickets to elicit evidence of individual student understanding.
- Students offer feedback to their classmates on their work.
- Students evaluate a piece of their writing against the writing rubric and confer with the teacher about how it could be improved.
- · And others...



DEMONSTRATING FLEXIBILITY AND RESPONSIVENESS

"Flexibility and responsiveness" refer to a teacher's skill in making adjustments in a lesson to respond to changing conditions. When a lesson is well planned, there may be no need for changes during the course of the lesson itself. Shifting the approach in midstream is not always necessary; in fact, with experience comes skill in accurately predicting how a lesson will go and being prepared for different possible scenarios. But even the most skilled, and best prepared, teachers will occasionally find either that a lesson is not proceeding as they would like or that a teachable moment has presented itself. They are ready for such situations. Furthermore, teachers who are committed to the learning of all students persist in their attempts to engage them in learning, even when confronted with initial setbacks.

The elements of component 3e are:

Lesson adjustment

Experienced teachers are able to make both minor and (at times) major adjustments to a lesson, or mid-course corrections. Such adjustments depend on a teacher's store of alternate instructional strategies and the confidence to make a shift when needed.

Response to students

Occasionally during a lesson, an unexpected event will occur that presents a true teachable moment. It is a mark of considerable teacher skill to be able to capitalize on such opportunities.

Persistence

Committed teachers don't give up easily; when students encounter difficulty in learning (which all do at some point), these teachers seek alternate approaches to help their students be successful. In these efforts, teachers display a keen sense of efficacy.

Indicators include:

- Incorporation of students' interests and daily events into a lesson
- The teacher adjusting instruction in response to evidence of student understanding (or lack of it)
- The teacher seizing on a teachable moment

UNSATISFACTORY • LEVEL 1

The teacher ignores students' questions; when students have difficulty learning, the teacher blames them or their home environment for their lack of success. The teacher makes no attempt to adjust the lesson even when students don't understand the content.

BASIC • LEVEL 2

The teacher accepts responsibility for the success of all students but has only a limited repertoire of strategies to use. Adjustment of the lesson in response to assessment is minimal or ineffective.

The teacher ignores indications of student boredom or lack of understanding.

- The teacher brushes aside students' questions.
- The teacher conveys to students that when they have difficulty learning it is their fault.
- In reflecting on practice, the teacher does not indicate that it is important to reach all students.
- The teacher makes no attempt to adjust the lesson in response to student confusion.
- The teacher makes perfunctory attempts to incorporate students' questions and interests into the lesson.
- The teacher conveys to students a level of responsibility for their learning but also his uncertainty about how to assist them.
- In reflecting on practice, the teacher indicates the desire to reach all students but does not suggest strategies for doing so.
- The teacher's attempts to adjust the lesson are partially successful.

The teacher says, "We don't have time for that today."

- The teacher says, "If you'd just pay attention, you could understand this."
- When a student asks the teacher to explain a mathematical procedure again, the teacher says, "Just do the homework assignment; you'll get it then."
- And others...

- The teacher says, "I'll try to think of another way to come at this and get back to you."
- The teacher says, "I realize not everyone understands this, but we can't spend any more time on it."
- The teacher rearranges the way the students are grouped in an attempt to help students understand the lesson; the strategy is partially successful.
- And others...

PROFICIENT • LEVEL 3

The teacher successfully accommodates students' questions and interests. Drawing on a broad repertoire of strategies, the teacher persists in seeking approaches for students who have difficulty learning. If impromptu measures are needed, the teacher makes a minor adjustment to the lesson and does so smoothly.

DISTINGUISHED • LEVEL 4

The teacher seizes an opportunity to enhance learning, building on a spontaneous event or students' interests, or successfully adjusts and differentiates instruction to address individual student misunderstandings. Using an extensive repertoire of instructional strategies and soliciting additional resources from the school or community, the teacher persists in seeking effective approaches for students who need help.


- The teacher incorporates students' interests and questions into the heart of the lesson.
- The teacher conveys to students that she has other approaches to try when the students experience difficulty.
- In reflecting on practice, the teacher cites multiple approaches undertaken to reach students having difficulty.
- When improvising becomes necessary, the teacher makes adjustments to the lesson.

- The teacher seizes on a teachable moment to enhance a lesson.
- The teacher conveys to students that she won't consider a lesson "finished" until every student understands and that she has a broad range of approaches to use.
- In reflecting on practice, the teacher can cite others in the school and beyond whom he has contacted for assistance in reaching some students.
- The teacher's adjustments to the lesson, when they are needed, are designed to assist individual students.
- The teacher says, "That's an interesting idea; let's see how it fits."
- The teacher illustrates a principle of good writing to a student, using his interest in basketball as context.
- The teacher says, "This seems to be more difficult for you than I expected; let's try this way," and then uses another approach.
- · And others...

- The teacher stops a lesson midstream and says, "This activity doesn't seem to be working. Here's another way I'd like you to try it."
- The teacher incorporates the school's upcoming championship game into an explanation of averages.
- The teacher says, "If we have to come back to this tomorrow, we will; it's really important that you understand it."
- And others...

DOMAIN 4 • PROFESSIONAL RESPONSIBILITIES

DOMAIN 4



PROFESSIONAL RESPONSIBILITIES

DOMAIN 4 • PROFESSIONAL RESPONSIBILITIES



REFLECTING ON TEACHING

Reflecting on teaching encompasses the teacher's thinking that follows any instructional event, an analysis of the many decisions made in both the planning and the implementation of a lesson. By considering these elements in light of the impact they had on student learning, teachers can determine where to focus their efforts in making revisions and choose which aspects of the instruction they will continue in future lessons. Teachers may reflect on their practice through collegial conversations, journal writing, examining student work, conversations with students, or simply thinking about their teaching. Reflecting with accuracy and specificity, as well as being able to use in future teaching what has been learned, is an acquired skill; mentors, coaches, and supervisors can help teachers acquire and develop the skill of reflecting on teaching through supportive and deep questioning. Over time, this way of thinking both reflectively and self-critically and of analyzing instruction through the lens of student learning—whether excellent, adequate, or inadequate—becomes a habit of mind, leading to improvement in teaching and learning.

The elements of component 4a are:

Accuracy

As teachers gain experience, their reflections on practice become more accurate, corresponding to the assessments that would be given by an external and unbiased observer. Not only are the reflections accurate, but teachers can provide specific examples from the lesson to support their judgments.

Use in future teaching

If the potential of reflection to improve teaching is to be fully realized, teachers must use their reflections to make adjustments in their practice. As their experience and expertise increases, teachers draw on an ever-increasing repertoire of strategies to inform these adjustments..

Indicators include:

- Accurate reflections on a lesson
- Citation of adjustments to practice that draw on a repertoire of strategies

CRITICAL ATTRIBUTES

POSSIBLE EXAMPLES

UNSATISFACTORY . LEVEL 1

The teacher does not know whether a lesson was effective or achieved its instructional outcomes, or the teacher profoundly misjudges the success of a lesson. The teacher has no suggestions for how a lesson could be improved.

BASIC • LEVEL 2

The teacher has a generally accurate impression of a lesson's effectiveness and the extent to which instructional outcomes were met. The teacher makes general suggestions about how a lesson could be improved.

The teacher considers the lesson but draws incorrect conclusions about its effectiveness.

 The teacher makes no suggestions for improvement.

- The teacher has a general sense of whether or not instructional practices were effective.
- The teacher offers general modifications for future instruction.

• Despite evidence to the contrary, the teacher says, "My students did great on that lesson!"

- The teacher says, "That was awful; I wish I knew what to do!"
- And others...

- At the end of the lesson, the teacher says, "I guess that went okay."
- The teacher says, "I guess I'll try _____ next time."
- · And others...

PROFICIENT • LEVEL 3

The teacher makes an accurate assessment of a lesson's effectiveness and the extent to which it achieved its instructional outcomes and can cite general references to support the judgment. The teacher makes a few specific suggestions of what could be tried another time the lesson is taught.

DISTINGUISHED • LEVEL 4

The teacher makes a thoughtful and accurate assessment of a lesson's effectiveness and the extent to which it achieved its instructional outcomes, citing many specific examples from the lesson and weighing the relative strengths of each. Drawing on an extensive repertoire of skills, the teacher offers specific alternative actions, complete with the probable success of different courses of action.

- The teacher accurately assesses the effectiveness of instructional activities used.
- The teacher identifies specific ways in which a lesson might be improved.
- The teacher's assessment of the lesson is thoughtful and includes specific indicators of effectiveness.
- The teacher's suggestions for improvement draw on an extensive repertoire.

- The teacher says, "I wasn't pleased with the level of engagement of the students."
- The teacher's journal indicates several possible lesson improvements.
- · And others...

- The teacher says, "I think that lesson worked pretty well, although I was disappointed in how the group at the back table performed."
- In conversation with colleagues, the teacher considers strategies for grouping students differently to improve a lesson.
- And others...

DOMAIN 4 • PROFESSIONAL RESPONSIBILITIES



MAINTAINING ACCURATE RECORDS

An essential responsibility of professional educators is keeping accurate records of both instructional and noninstructional events. These include student completion of assignments, student progress in learning, and noninstructional activities that are part of the day-to-day functions in a school setting, such as the return of signed permission slips for a field trip and money for school pictures. Proficiency in this component is vital because these records inform interactions with students and parents and allow teachers to monitor learning and adjust instruction accordingly. The methods of keeping records vary as much as the type of information being recorded. For example, teachers may keep records of formal assessments electronically, using spreadsheets and databases, which allow for item analysis and individualized instruction. A less formal means of keeping track of student progress may include anecdotal notes that are kept in student folders.

The elements of component 4b are:

Student completion of assignments

Most teachers, particularly at the secondary level, need to keep track of student completion of assignments, including not only whether the assignments were actually completed but also students' success in completing them.

Student progress in learning

In order to plan instruction, teachers need to know where each student "is" in his or her learning. This information may be collected formally or informally but must be updated frequently.

Noninstructional records

Noninstructional records encompass all the details of school life for which records must be maintained, particularly if they involve money. Examples include tracking which students have returned their permission slips for a field trip or which students have paid for their school pictures.

Indicators include:

- · Routines and systems that track student completion of assignments
- · Systems of information regarding student progress against instructional outcomes
- Processes of maintaining accurate noninstructional records

CRITICAL ATTRIBUTES

POSSIBLE EXAMPLES

UNSATISFACTORY . LEVEL 1

The teacher's system for maintaining information on student completion of assignments and student progress in learning is nonexistent or in disarray. The teacher's records for noninstructional activities are in disarray, the result being errors and confusion.

BASIC • LEVEL 2

The teacher's system for maintaining information on student completion of assignments and student progress in learning is rudimentary and only partially effective. The teacher's records for noninstructional activities are adequate but inefficient and, unless given frequent oversight by the teacher, prone to errors.

- There is no system for either instructional or noninstructional records.
- Record-keeping systems are in disarray and provide incorrect or confusing information.
- The teacher has a process for recording student work completion. However, it may be out of date or may not permit students to access the information.
- The teacher's process for tracking student progress is cumbersome to use.
- The teacher has a process for tracking some, but not all, noninstructional information, and it may contain some errors.

- A student says, "I'm sure I turned in that assignment, but the teacher lost it!"
- The teacher says, "I misplaced the writing samples for my class, but it doesn't matter—I know what the students would have scored."
- On the morning of the field trip, the teacher discovers that five students never turned in their permission slips.
- And others...

- A student says, "I wasn't in school today, and my teacher's website is out of date, so I don't know what the assignments are!"
- The teacher says, "I've got all these notes about how the kids are doing; I should put them into the system, but I just don't have time."
- On the morning of the field trip, the teacher frantically searches all the drawers in the desk looking for the permission slips and finds them just before the bell rings.
- And others...

PROFICIENT • LEVEL 3

The teacher's system for maintaining information on student completion of assignments, student progress in learning, and noninstructional records is fully effective.

DISTINGUISHED • LEVEL 4

The teacher's system for maintaining information on student completion of assignments, student progress in learning, and noninstructional records is fully effective. Students contribute information and participate in maintaining the records.

- The teacher's process for recording completion of student work is efficient and effective; students have access to information about completed and/or missing assignments.
- The teacher has an efficient and effective process for recording student attainment of learning goals; students are able to see how they're progressing.
- The teacher's process for recording noninstructional information is both efficient and effective.
- Students contribute to and maintain records indicating completed and outstanding work assignments.
- Students contribute to and maintain data files indicating their own progress in learning.
- Students contribute to maintaining noninstructional records for the class.

- On the class website, the teacher creates a link that students can access to check on any missing assignments.
- The teacher's gradebook records student progress toward learning goals.
- The teacher creates a spreadsheet for tracking which students have paid for their school pictures.
- And others...

- A student from each team maintains the database of current and missing assignments for the team.
- When asked about her progress in a class, a student proudly shows her portfolio of work and can explain how the documents indicate her progress toward learning goals.
- When they bring in their permission slips for a field trip, students add their own information to the database.
- · And others...



COMMUNICATING WITH FAMILIES

Although the ability of families to participate in their child's learning varies widely because of other family or job obligations, it is the responsibility of teachers to provide opportunities for them to understand both the instructional program and their child's progress. Teachers establish relationships with families by communicating to them about the instructional program, conferring with them about individual students, and inviting them to be part of the educational process itself. The level of family participation and involvement tends to be greater at the elementary level, when young children are just beginning school. However, the importance of regular communication with families of adolescents cannot be overstated. A teacher's effort to communicate with families conveys the teacher's essential caring, valued by families of students of all ages.

The elements of component 4c are:

Information about the instructional program

The teacher frequently provides information to families about the instructional program.

Information about individual students

The teacher frequently provides information to families about students' individual progress.

Engagement of families in the instructional program

The teacher frequently and successfully offers engagement opportunities to families so that they can participate in the learning activities.

- Frequent and culturally appropriate information sent home regarding the instructional program and student progress
- Two-way communication between the teacher and families
- Frequent opportunities for families to engage in the learning process

POSSIBLE EXAMPLES

UNSATISFACTORY · LEVEL 1

The teacher provides little information about the instructional program to families; the teacher's communication about students' progress is minimal. The teacher does not respond, or responds insensitively, to parental concerns.

BASIC • LEVEL 2

The teacher makes sporadic attempts to communicate with families about the instructional program and about the progress of individual students but does not attempt to engage families in the instructional program. Moreover, the communication that does take place may not be culturally sensitive to those families.

• Little or no information regarding the instructional program is available to parents.

- Families are unaware of their children's progress.
- · Family engagement activities are lacking.
- There is some culturally inappropriate communication.

- School- or district-created materials about the instructional program are sent home.
- The teacher sends home infrequent or incomplete information about the instructional program.
- The teacher maintains a school-required gradebook but does little else to inform families about student progress.
- Some of the teacher's communications are inappropriate to families' cultural norms.

A parent says, "I'd like to know what my kid is working on at school."

- A parent says, "I wish I could know something about my child's progress before the report card comes out."
- A parent says, "I wonder why we never see any schoolwork come home."
- And others...

- A parent says, "I received the district pamphlet on the reading program, but I wonder how it's being taught in my child's class."
- A parent says, "I emailed the teacher about my child's struggles with math, but all I got back was a note saying that he's doing fine."
- The teacher sends home weekly quizzes for parent or guardian signature.
- And others...

The teacher provides frequent and appropriate information to families about the instructional program and conveys information about individual student progress in a culturally sensitive manner. The teacher makes some attempts to engage families in the instructional program.

DISTINGUISHED • LEVEL 4

The teacher communicates frequently with families in a culturally sensitive manner, with students contributing to the communication. The teacher responds to family concerns with professional and cultural sensitivity. The teacher's efforts to engage families in the instructional program are frequent and successful.

- The teacher regularly makes information about the instructional program available.
- The teacher regularly sends home information about student progress.
- The teacher develops activities designed to engage families successfully and appropriately in their children's learning.
- Most of the teacher's communications are appropriate to families' cultural norms.

- Students regularly develop materials to inform their families about the instructional program.
- Students maintain accurate records about their individual learning progress and frequently share this information with families.
- Students contribute to regular and ongoing projects designed to engage families in the learning process.
- All of the teacher's communications are highly sensitive to families' cultural norms.

- The teacher sends a weekly newsletter home to families that describe current class activities, community and/or school projects, field trips, etc.
- The teacher creates a monthly progress report, which is sent home for each student.
- The teacher sends home a project that asks students to interview a family member about growing up during the 1950s.
- · And others...

- Students create materials for Back-to-School Night that outline the approach for learning science.
- Each student's daily reflection log describes what she or he is learning, and the log goes home each week for review by a parent or guardian.
- Students design a project on charting their family's use of plastics.
- And others...



PARTICIPATING IN THE PROFESSIONAL COMMUNITY

Schools are, first of all, environments to promote the learning of students. But in promoting student learning, teachers must work with their colleagues to share strategies, plan joint efforts, and plan for the success of individual students. Schools are, in other words, professional organizations for teachers, with their full potential realized only when teachers regard themselves as members of a professional community. This community is characterized by mutual support and respect, as well as by recognition of the responsibility of all teachers to be constantly seeking ways to improve their practice and to contribute to the life of the school. Inevitably, teachers' duties extend beyond the doors of their classrooms and include activities related to the entire school or larger district, or both. These activities include such things as school and district curriculum committees or engagement with the parent-teacher organization. With experience, teachers assume leadership roles in these activities.

The elements of component 4d are:

Relationships with colleagues

Teachers maintain professional collegial relationships that encourage sharing, planning, and working together toward improved instructional skill and student success.

Involvement in a culture of professional inquiry

Teachers contribute to and participate in a learning community that supports and respects its members' efforts to improve practice.

Service to the school

Teachers' efforts move beyond classroom duties by contributing to school initiatives and projects.

Participation in school and district projects

Teachers contribute to and support larger school and district projects designed to improve the professional community.

- Regular teacher participation with colleagues to share and plan for student success
- Regular teacher participation in professional courses or communities that emphasize improving practice
- Regular teacher participation in school initiatives
- · Regular teacher participation in and support of community initiatives

POSSIBLE EXAMPLES

UNSATISFACTORY • LEVEL 1

The teacher's relationships with colleagues are negative or self-serving. The teacher avoids participation in a professional culture of inquiry, resisting opportunities to become involved. The teacher avoids becoming involved in school events or school and district projects.

BASIC • LEVEL 2

The teacher maintains cordial relationships with colleagues to fulfill duties that the school or district requires. The teacher participates in the school's culture of professional inquiry when invited to do so. The teacher participates in school events and school and district projects when specifically asked.

- The teacher's relationships with colleagues are characterized by negativity or combativeness.
- The teacher purposefully avoids contributing to activities promoting professional inquiry.
- The teacher avoids involvement in school activities and district and community projects.
- The teacher has cordial relationships with colleagues.
- When invited, the teacher participates in activities related to professional inquiry.
- When asked, the teacher participates in school activities, as well as district and community projects.

- The teacher doesn't share test-taking strategies with his colleagues. He figures that if his students do well, he will look good.
- The teacher does not attend PLC meetings.
- The teacher does not attend any school functions after the dismissal bell.
- The teacher says, "I work from 8:30 to 3:30 and not a minute more. I won't serve on any district committee unless they get me a substitute to cover my class."
- And others...

- The teacher is polite but seldom shares any instructional materials with his grade partners.
- The teacher attends PLC meetings only when reminded by her supervisor.
- The principal says, "I wish I didn't have to ask the teacher to 'volunteer' every time we need someone to chaperone the dance."
- The teacher contributes to the district literacy committee only when requested to do so by the principal.
- And others...

The teacher's relationships with colleagues are characterized by mutual support and cooperation; the teacher actively participates in a culture of professional inquiry. The teacher volunteers to participate in school events and in school and district projects, making a substantial contribution.

- The teacher has supportive and collaborative relationships with colleagues.
- The teacher regularly participates in activities related to professional inquiry.
- The teacher frequently volunteers to participate in school events and school district and community projects.

DISTINGUISHED • LEVEL 4

The teacher's relationships with colleagues are characterized by mutual support and cooperation, with the teacher taking initiative in assuming leadership among the faculty. The teacher takes a leadership role in promoting a culture of professional inquiry. The teacher volunteers to participate in school events and district projects, making a substantial contribution and assuming a leadership role in at least one aspect of school or district life.

- The teacher takes a leadership role in promoting activities related to professional inquiry.
- The teacher regularly contributes to and leads events that positively impact school life.
- The teacher regularly contributes to and leads significant district and community projects.

- The principal remarks that the teacher's students have been noticeably successful since her teacher team has been focusing on instructional strategies during its meetings.
- The teacher has decided to take some free MIT courses online and to share his learning with colleagues.
- The basketball coach is usually willing to chaperone the ninth-grade dance because she knows all of her players will be there.
- The teacher enthusiastically represents the school during the district social studies review and brings his substantial knowledge of U.S. history to the course writing team.
- · And others...

- The teacher leads the group of mentor teachers at school, which is devoted to supporting teachers during their first years of teaching.
- The teacher hosts a book study group that meets monthly; he guides the book choices so that the group can focus on topics that will enhance their skills.
- The teacher leads the annual "Olympics" day, thereby involving the entire student body and faculty in athletic events.
- The teacher leads the district wellness committee, and involves healthcare and nutrition specialists from the community.
- · And others...



GROWING AND DEVELOPING PROFESSIONALLY

As in other professions, the complexity of teaching requires continued growth and development in order for teachers to remain current. Continuing to stay informed and increasing their skills allows teachers to become ever more effective and to exercise leadership among their colleagues. The academic disciplines themselves evolve, and educators constantly refine their understanding of how to engage students in learning; thus, growth in content, pedagogy, and information technology are essential to good teaching. Networking with colleagues through such activities as joint planning, study groups, and lesson study provides opportunities for teachers to learn from one another. These activities allow for job-embedded professional development. In addition, professional educators increase their effectiveness in the classroom by belonging to professional organizations, reading professional journals, attending educational conferences, and taking university classes. As they gain experience and expertise, educators find ways to contribute to their colleagues and to the profession.

The elements of component 4e are:

Enhancement of content knowledge and pedagogical skill

Teachers remain current by taking courses, reading professional literature, and remaining current on the evolution of thinking regarding instruction.

Receptivity to feedback from colleagues

Teachers actively pursue networks that provide collegial support and feedback.

Service to the profession

Teachers are active in professional organizations in order to enhance both their personal practice and their ability to provide leadership and support to colleagues.

- · Frequent teacher attendance in courses and workshops; regular academic reading
- Participation in learning networks with colleagues; freely shared insights
- Participation in professional organizations supporting academic inquiry

POSSIBLE EXAMPLES

UNSATISFACTORY . LEVEL 1

The teacher engages in no professional development activities to enhance knowledge or skill. The teacher resists feedback on teaching performance from either supervisors or more experienced colleagues. The teacher makes no effort to share knowledge with others or to assume professional responsibilities.

BASIC • LEVEL 2

The teacher participates to a limited extent in professional activities when they are convenient. The teacher engages in a limited way with colleagues and supervisors in professional conversation about practice, including some feedback on teaching performance. The teacher finds limited ways to assist other teachers and contribute to the profession.

- The teacher is not involved in any activity that might enhance knowledge or skill.
- The teacher purposefully resists discussing performance with supervisors or colleagues.
- The teacher ignores invitations to join professional organizations or attend conferences.
- The teacher participates in professional activities when they are required or provided by the district.
- The teacher reluctantly accepts feedback from supervisors and colleagues.
- The teacher contributes in a limited fashion to professional organizations.

- The teacher never takes continuing education courses, even though the credits would increase his salary.
- The teacher endures the principal's annual observations in her classroom, knowing that if she waits long enough, the principal will eventually leave and she will be able to simply discard the feedback form.
- Despite teaching high school honors mathematics, the teacher declines to join NCTM because it costs too much and makes too many demands on members' time.
- · And others...

- The teacher politely attends district workshops and professional development days but doesn't make much use of the materials received.
- The teacher listens to his principal's feedback after a lesson but isn't sure that the recommendations really apply in his situation.
- The teacher joins the local chapter of the American Library Association because she might benefit from the free books—but otherwise doesn't feel it's worth much of her time.
- · And others...

The teacher seeks out opportunities for professional development to enhance content knowledge and pedagogical skill. The teacher actively engages with colleagues and supervisors in professional conversation about practice, including feedback about practice. The teacher participates actively in assisting other educators and looks for ways to contribute to the profession.

DISTINGUISHED • LEVEL 4

The teacher seeks out opportunities for professional development and makes a systematic effort to conduct action research. The teacher solicits feedback on practice from both supervisors and colleagues. The teacher initiates important activities to contribute to the profession.

- The teacher seeks regular opportunities for continued professional development.
- The teacher welcomes colleagues and supervisors into the classroom for the purposes of gaining insight from their feedback.
- The teacher actively participates in organizations designed to contribute to the profession.
- The teacher seeks regular opportunities for continued professional development, including initiating action research.
- The teacher actively seeks feedback from supervisors and colleagues.
- The teacher takes an active leadership role in professional organizations in order to contribute to the profession.

- The teacher eagerly attends the district's optional summer workshops, knowing they provide a wealth of instructional strategies he'll be able to use during the school year.
- The teacher enjoys her principal's weekly walk-through visits because they always lead to a valuable informal discussion during lunch the next day.
- The teacher joins a science education partnership and finds that it provides him access to resources for his classroom that truly benefit his students.
- · And others...

- The teacher's principal rarely spends time observing in her classroom. Therefore, she has initiated an action research project in order to improve her own instruction.
- The teacher is working on a particular instructional strategy and asks his colleagues to observe in his classroom in order to provide objective feedback on his progress.
- The teacher has founded a local organization devoted to literacy education; her leadership has inspired teachers in the community to work on several curriculum and instruction projects.
- · And others...



SHOWING PROFESSIONALISM

Expert teachers demonstrate professionalism in service both to students and to the profession. Teaching at the highest levels of performance in this component is student focused, putting students first regardless of how this stance might challenge long-held assumptions, past practice, or simply the easier or more convenient procedure. Accomplished teachers have a strong moral compass and are guided by what is in the best interest of each student. They display professionalism in a number of ways. For example, they conduct interactions with colleagues in a manner notable for honesty and integrity. Furthermore, they know their students' needs and can readily access resources with which to step in and provide help that may extend beyond the classroom. Seeking greater flexibility in the ways school rules and policies are applied, expert teachers advocate for their students in ways that might challenge traditional views and the educational establishment. They also display professionalism in the ways they approach problem solving and decision making, with student needs constantly in mind. Finally, accomplished teachers consistently adhere to school and district policies and procedures but are willing to work to improve those that may be outdated or ineffective.

The elements of component 4f are:

Integrity and ethical conduct

Teachers act with integrity and honesty.

Service to students

Teachers put students first in all considerations of their practice.

Advocacy

Teachers support their students' best interests, even in the face of traditional practice or beliefs.

Decision making

Teachers solve problems with students' needs as a priority.

Compliance with school and district regulations

Teachers adhere to policies and established procedures.

- The teacher having a reputation as being trustworthy and often sought as a sounding board
- The teacher frequently reminding participants during committee or planning work that students are the highest priority
- The teacher supporting students, even in the face of difficult situations or conflicting policies
- The teacher challenging existing practice in order to put students first
- The teacher consistently fulfilling district mandates regarding policies and procedures

CRITICAL ATTRIBUTES

POSSIBLE EXAMPLES

UNSATISFACTORY . LEVEL 1

The teacher displays dishonesty in interactions with colleagues, students, and the public. The teacher is not alert to students' needs and contributes to school practices that result in some students being ill served by the school. The teacher makes decisions and recommendations that are based on self-serving interests. The teacher does not comply with school and district regulations.

BASIC • LEVEL 2

The teacher is honest in interactions with colleagues, students, and the public. The teacher's attempts to serve students are inconsistent, and unknowingly contribute to some students being ill served by the school. The teacher's decisions and recommendations are based on limited though genuinely professional considerations. The teacher must be reminded by supervisors about complying with school and district regulations.

The teacher is dishonest.

- · The teacher does not notice the needs of students.
- The teacher engages in practices that are self-serving.
- The teacher willfully rejects district regulations.
- · The teacher is honest.
- The teacher notices the needs of students but is inconsistent in addressing them.
- The teacher does not notice that some school practices result in poor conditions for students.
- The teacher makes decisions professionally but on a limited basis.
- The teacher complies with district regulations.

- The teacher makes some errors when marking the most recent common assessment but doesn't tell his colleagues.
- The teacher does not realize that three of her neediest students arrive at school an hour early every morning because their mothers can't afford daycare.
- The teacher fails to notice that one of his kindergartners is often ill, looks malnourished, and frequently has bruises on her arms and legs.
- When one of her colleagues goes home suddenly because of illness, the teacher pretends to have a meeting so that she won't have to share in the coverage responsibilities.
- The teacher does not file his students' writing samples in their district cumulative folders; it is time-consuming, and he wants to leave early for summer break.
- · And others...

- The teacher says, "I have always known my grade partner to be truthful. If she called in sick today, then I believe her."
- The teacher considers staying late to help some of her students in after-school daycare but then realizes it would conflict with her health club class and so decides against it.
- The teacher notices a student struggling in his class and sends a quick email to the counselor.
 When he doesn't get a response, he assumes the problem has been taken care of.
- When the teacher's grade partner goes out on maternity leave, the teacher says "Hello" and "Welcome" to the substitute but does not offer any further assistance.
- The teacher keeps his district-required gradebook up to date but enters exactly the minimum number of assignments specified by his department chair.
- And others...

The teacher displays high standards of honesty, integrity, and confidentiality in interactions with colleagues, students, and the public. The teacher is active in serving students, working to ensure that all students receive a fair opportunity to succeed. The teacher maintains an open mind in team or departmental decision making. The teacher complies fully with school and district regulations.

- The teacher is honest and known for having high standards of integrity.
- · The teacher actively addresses student needs.
- The teacher actively works to provide opportunities for student success.
- The teacher willingly participates in team and departmental decision making.
- The teacher complies completely with district regulations.

- The teacher is trusted by his grade partners; they share information with him, confident it will not be repeated inappropriately.
- Despite her lack of knowledge about dance, the teacher forms a dance club at her high school to meet the high interest level of her students who cannot afford lessons.
- The teacher notices some speech delays in a few of her young students; she calls in the speech therapist to do a few sessions in her classroom and provide feedback on further steps.
- The English department chair says, "I appreciate when ______ attends our after-school meetings; he always contributes something meaningful to the discussion."
- The teacher learns the district's new online curriculum mapping system and writes in all of her courses.
- And others...

DISTINGUISHED • LEVEL 4

The teacher can be counted on to hold the highest standards of honesty, integrity, and confidentiality and takes a leadership role with colleagues. The teacher is highly proactive in serving students, seeking out resources when needed. The teacher makes a concerted effort to challenge negative attitudes or practices to ensure that all students, particularly those traditionally underserved, are honored in the school. The teacher takes a leadership role in team or departmental decision making and helps ensure that such decisions are based on the highest professional standards. The teacher complies fully with school and district regulations, taking a leadership role with colleagues.

- The teacher is considered a leader in terms of honesty, integrity, and confidentiality.
- The teacher is highly proactive in serving students.
- The teacher makes a concerted effort to ensure opportunities are available for all students to be successful.
- The teacher takes a leadership role in team and departmental decision making.
- The teacher takes a leadership role regarding district regulations.
- When a young teacher has trouble understanding directions from the principal, she immediately goes to a more seasoned teacher—who, she knows, can be relied on for expert advice and complete discretion.
- After the school's intramural basketball program is discontinued, the teacher finds some former student athletes to come in and work with his students, who have come to love the after-school sessions.
- The teacher enlists the help of her principal when she realizes that a colleague has been making disparaging comments about some disadvantaged students.
- The math department looks forward to their weekly meetings; their leader, the teacher, is always seeking new instructional strategies and resources for them to discuss.
- When the district adopts a new Web-based grading program, the teacher learns it inside and out so that she will be able to assist her colleagues with its implementation.
- And others...



Charlotte Danielson, acclaimed educator, continues to improve the language of the Framework for Teaching Evaluation Instrument in response to feedback from the field. During the past year she has met with teachers, supervisors, and researchers across the country to learn from empirical studies and theoretical research about current issues with teacher evaluation systems and student achievement.

Key Points about the 2013 Edition

The framework for teaching document is an evolving instrument, but the core concepts and architecture (domains, components, and elements) have remained the same.

- Major concepts of the Common Core State Standards are included. For
 example, deep conceptual understanding, the importance of student
 intellectual engagement, and the precise use of language have always been at
 the foundation of the Framework for Teaching, but are more clearly articulated
 in this edition.
- The language has been tightened to increase ease of use and accuracy in assessment.
- Many of the enhancements to the Framework are located in the possible examples, rather than in the rubric language or critical attributes for each level of performance.

