# Educator Effectiveness System

# MANUAL FOR EVALUATORS AND PARTICIPANTS





#### STATE OF HAWAI`I DEPARTMENT OF EDUCATION P.O. BOX 2360 HONOLULU, HAWAI`I 96804

OFFICE OF TALENT MANAGEMENT

July 26, 2021 <u>Action Required</u>

TO: Assistant Superintendents

Complex Area Superintendents

Principals (All) Teachers

FROM: Dr. Christina M. Kishimoto

Superintendent

SUBJECT: School Year 2021-2022 Educator Effectiveness System Adjustments,

Manual, and Training Expectations for Teachers and Evaluators

The Hawaii Department of Education (HIDOE) works closely with educators annually to refine the Educator Effectiveness System (EES) to strengthen supports for improving teacher practice. Based on feedback received from educators and the collaborative work of the Hawaii State Teachers Association-HIDOE EES Joint Committee, the following adjustments and modifications have been approved for School Year (SY) 2021-2022.

#### Quarter 1 Safeguard

To allow adequate time for training and for teachers to acclimate as schools return to full inperson learning, EES evaluation conferences and evaluation activities shall not begin until after Quarter 1 (i.e., October 8, 2021), unless agreed to by both teacher and evaluator. Providing this safe environment in Quarter 1 is intended to reduce the anxiety and pressure on educators as they continue to adjust and adapt to learning conditions.

#### **Alternative to Classroom Observation (Artifacts of Instructional Practice)**

Classroom observations are a major component of the EES that continue to be impacted by the potential of distance learning instruction and observation scheduling conflicts caused by the pandemic. In SY2020-2021, the Artifacts of Instructional Practice (AIP) were created as an alternative to in-person formal classroom observations. While classroom observations are highly encouraged whenever feasible, for SY2021-2022, the AIP will continue to serve as an alternative to classroom observations in the EES. For implementation guidance on the AIP, please reference the applicable pages of the EES Manual preceding the table of contents. See attached AIP Guidance.

#### Scoring of Student Success Plans (SSP)

In recognition of the impact to student growth caused by the pandemic, all tenured classroom teachers and non-tenured classroom teachers in their 3rd semester of probation or higher shall be scored using SSP Rubric #2 (refer to page 35 of the EES Manual). Emergency hire and non-tenured classroom teachers in their first two semesters of probation shall continue to use SSP Rubric #1 for scoring. Evaluators shall disregard the SSP Rubric indicated for teachers in

Assistant Superintendents, et al. July 26, 2021 Page 2

PDE<sup>3</sup>. The programming logic in PDE<sup>3</sup> that normally determines SSP Rubrics is being maintained to minimize disruption should routine operations resume next school year.

#### **SY2020-2021 EES Manual for Evaluators and Participants**

Pursuant to Article VIII, D, of the Collective Bargaining Agreement between the Board of Education and the Hawaii State Teachers Association, the HIDOE is providing an electronic version of the "SY2021-2022 Educator Effectiveness System Manual for Evaluators and Participants" (SY2021-2022 EES Manual), attached to this memorandum and accessible through the DOE's website at

https://www.hawaiipublicschools.org/DOE%20Forms/Educator%20Effectivness/EESManual.pdf.

It is important to note, no hard copy manuals will be distributed for SY2021-2022. Teachers and evaluators may access the SY2021-2022 EES Manual and documents and resources through the above link as well as the HIDOE's intranet portal:

https://hidoe.sharepoint.com/sites/sixstrategies/ees.

#### SY2021-2022 EES Training Expectations for Teachers and Evaluators

EES training and support should not be limited to overviews; instead, there should be ongoing and targeted support to meet individual teacher needs. Additional support will be provided, as necessary, should there be further adjustments to EES procedures and requirements related to COVID-19 as circumstances change.

Pursuant to the Collective Bargaining Agreement between the Hawaii State Teachers Association and the Board of Education, Appendix IV, the following trainings are required:

Orientation Training for All Teachers Schools must keep a copy of the sign-in sheet and/or document attendance in PDE <sup>3</sup>			
Topic	Topic Provider Purpose and Outcomes		Due Dates*
EES Orientation Video	,	Provide an orientation to the performance evaluation system  Inform teachers about the tools, process, performance criteria, guidance material, method of calculating the annual evaluation rating, and timelines	*Relative to teachers hired after the school year starts, training should be conducted as soon as possible and prior to the teacher's engagement in applicable evaluation components

Teachers New to EES – Overview Training  Attendance for all required training sessions should be documented by sign-in sheet and/or recorded in PDE <sup>3</sup>					
Topic	Provider	Due Dates*			
Teacher Practice Overview:  Introduction to the Framework for Teaching: Classroom Observations/Working Portfolios & Core Professionalism (including Professional Development Plans, Student Survey, and Hawaii Growth Model reflections)	Teaching" OR certified in the observation protocol	Provide teachers a basic understanding within the components within teacher practice and an overview to the process within the evaluation system	*Relative to teachers hired after the school year starts, training should be conducted as soon as possible and prior to the teacher's engagement in applicable evaluation components.		
Student Growth and Learning Overview: Introduction to Student Success Plans (SSPs)	School level, complex area, or state office staff, as applicable	Provide teachers a basic understanding of the components within Student Growth and Learning and an overview to the process within the evaluation			

Evaluators shall also be trained on the overall evaluation system and specifically certified in the classroom observation protocol prior to initiating any classroom observations used to determine a teacher's annual evaluation rating. Evaluators shall also calibrate regularly to strengthen accuracy and inter-rater reliability according to the protocol of the observation tool. Attendance for all required Educational Officer (EO) training sessions should be documented by sign-in sheet and/or in PDE<sup>3</sup>.

system

If there are any questions about the above expectations, please contact your Complex Area Lead (i.e., EES Complex Area EO) or the EES Help Desk at (808) 586-4072. Basic training materials are available on the DOE intranet portal at https://hidoe.sharepoint.com/sites/sixstrategies/ees.

#### CMK:sa

Attachments: SY2021-2022 EES Manual for Evaluators and Participants

AIP Guidance

c: Deputy Superintendent Complex Area EES Leads

Hawaii State Teachers Association

Hawaii Government Employees Association

OTM - Certificated Personnel Regional Officers, EES Section

# **Artifacts of Instructional Practices (AIP)**

#### **Assumptions:**

- An observation evaluation process should promote growth through self-assessment, reflection, and professional conversations (with peers and evaluator). The use of the rubrics of the <u>Hawaii</u> <u>Adapted Framework for Teaching</u> supports these practices and promotes professional growth.
- Recordings of instruction will not be used for evaluation purposes.
- Teachers should have an alternative to the in-person observation due to COVID-19 closure and safety concerns.
- The Artifacts of Instructional Practices are evidence of classroom practices that can be used in the event that a formal in-person EES observation cannot otherwise be achieved. The teacher and the evaluator can collaboratively decide whether an in-person observation or an AIP works best to meet the needs of the teacher. In case of a disagreement, the evaluator will select the option.
- The artifacts themselves are not rated. It is the implementation context and quality of their use that needs to be aligned with the performance levels in the rubric.
- The Artifacts of Instructional Practices is not intended to be a working portfolio.
- Engaging in one set of AIP is equivalent to ONE observation cycle.

#### The Artifacts of Instructional Practices ARE:

- 1. Evidence of the planning and implementation of instructional practices aligned with the five focus components of the <u>Hawaii Adapted Framework for Teaching</u>.
- 2. Inclusive of teacher and student actions that are grounded in standards-based learning outcomes.
- 3. Collected over a collaboratively pre-determined instructional period that may extend beyond a single lesson but not a long series of lessons or the entire unit.
- 4. Captured as hard copies or digital snapshots of teacher and student actions. (See some possible <a href="Examples of Artifacts">Examples of Artifacts</a>)
- 5. Organized by each of the five focus components. A given artifact may align with more than one component. Teachers may use this <u>AIP Evidence Collection Form</u> for organization.

**Note:** Focus should be on the *component alignment* and the *implementation quality* of the artifacts aligned with the rubric descriptors and not the *quantity*.

#### The Artifacts of Instructional Practices ARE NOT:

- 1. Lessons provided by scripted curricula.
- 2. A working portfolio to simply provide documentation.

#### Additional clarification on AIP and the use of classroom observations

- Formal classroom observations using the Hawaii Adapted Danielson Framework for Classroom Observation cannot be conducted in a distance learning environment. **No virtual observations for evaluative purposes.**
- Only in-person instruction of students in the classroom can be formally observed and scored using the Hawaii Adapted Danielson Framework as part of an EES evaluation.
- In a concurrent blended learning classroom, where some students are in-person while others are simultaneously attending online, a formal classroom observation shall only be conducted based on the in-person instruction of students in the classroom.
- In the event that a formal observation can only be scheduled during a concurrent blended learning class, teachers may assign asynchronous work to virtual students so that the observation focus is on the in-person learning only.
- Teachers and evaluators may however, mutually agree to conduct an informal observation of a distance learning class as part of the evidence submitted for AIP. This informal observation is not scored using the Hawaii Adapted Danielson Framework rubric and is only to be used for evidence as part of the AIP.
- Informal observation of distance learning instruction is not a required component of the AIP. Review the Collection of Artifacts section in the Examples of AIP guidance that follows.

Clarification on Informal AIP Observation in comparison to a Formal Danielson Observation

Informal AIP observation	Formal Danielson EES Observation
Based on mutual agreement of teacher and evaluator	Requires minimum of 24-hour notification from the evaluator prior to observation
Does not require pre/post observation conferences, but teacher and evaluator should discuss how the observed practice is being used as evidence within the AIP	Requires pre and post-observation conferences
Short in duration and specific to the observed practice being used as evidence in the AIP	Longer in duration (up to a full class period) and includes detailed note taking of everything being observed in the classroom
Evaluator looks for and takes note of the specific observed practice that was discussed with the teacher for submission as evidence in the AIP	Evaluator takes detailed notes of teacher and student comments, observed behaviors, numeric information, and/or observed aspects of the environment
Observation notes are not scored, but considered as a piece of evidence within the AIP	Evaluator observation notes are sorted and grouped by component and then scored using the Danielson rubric

# Process, Requirements & Best Practices for: Artifacts of Instructional Practices (AIP)

\*notates required actions

#### Prior to the Beginning Conference

The goal is to work together to establish mutually agreed upon conference dates and times, format and documentation expectations.

Teacher	Evaluator
Address the <u>pre-observation conference</u> <u>questions</u> or submit relevant lesson materials to provide context for the upcoming lesson, as applicable to the expectations set by the evaluator.*	Clarify the AIP process and expectations with the teacher(s) and set the conference date(s).*

# **Beginning Conference**

The purpose of the Beginning Conference is for the teacher and evaluator to engage in a collaborative conversation to discuss the teacher's instructional plan, and set clear expectations for what types and what sources of evidence will be considered high quality and in alignment with the rubrics.

The Beginning Conference may occur through electronic formats such as WebEx, Zoom, Google Suite apps, email etc.; in situations where the teacher and evaluator do not agree on the format, the conference will default to a face-to-face meeting pending COVID-19 circumstances.

Teacher	Evaluator
Talks about the submitted plan or responses to the pre-observation conference questions and identifies potential Artifacts of Instructional Practices. This may include lesson objectives and activities, along with helpful information that will assist the evaluator, such as student characteristics and specific classroom situations.*  Ask the evaluator clarifying questions at this time.	During the conference, the evaluator gives constructive feedback by asking questions and clarifying any questions posed by the teacher.  Discuss expectations for acceptable types and sources of evidence that are grounded in the performance levels in the rubric descriptors.*  Document the scheduled date & time into PDE <sup>3</sup> .*

Process, Requirements & Best Practices for: Artifacts of Instructional Practice (AIP)

\*notates required actions

Implementation ar	nd
Evidence Collection	n

The purpose is to provide a collection of quality artifacts aligned with the five focus components that will be used for continual self-assessment, and for a reflective discussion and evaluation during the Ending Conference.

Teacher	Evaluator
Organize evidence generated by the implementation of the plan (See some possible Examples of Artifacts for details).*	May engage in an informal check-in and provide support as needed.  Provide feedback on teacher-initiated inquiries.
May use the <u>AIP Evidence Collection</u> Form to document hard copy/digital evidence.	

#### **Ending Conference**

The purpose of the Ending Conference is for the teacher & evaluator to engage in a reflective discussion grounded in the rubric & in the evidence, and assign ratings.

The Ending Conference may occur through electronic formats such as WebEx, Zoom, Google Suite apps, email etc.; in situations where the teacher and evaluator do not agree on the format, the conference will default to a face-to-face meeting pending COVID-19 circumstances.

The Ending Conference concludes with the teacher's reflection (as applicable to the evaluator's expectations), and with the evaluator finalizing the documentation within PDE<sup>3</sup>. The Ending Conference reflection or its alternate is optional unless the evaluator requires this practice at the school or office.

Teacher	Evaluator
Participate in a collective analysis of how the evidence corresponds to component rubrics.*	Facilitate an evidence-based reflection discussion rooted in aligning evidence to the <u>Hawaii Adapted</u> <u>Framework for Teaching</u> .*
Submit additional artifacts to the evaluator as evidence.	Discuss strengths and areas of growth for the five focus components.
Identify strengths and areas of growth as a reflective teacher practice.	Review, if any, reflections that the teacher submits and add in any additional comments as applicable.
Document any concerns or additional information in PDE <sup>3</sup> .	Document date & component ratings in PDE <sup>3</sup> .*

## **Examples of Artifacts of Instructional Practices (AIP) Aligned with the Five Focus Component Indicators**

#### A. Planning for collection of artifacts:

<u>Pre-Observation Conference Questions</u> or a *Teacher's plan* may serve as a template for identifying opportunities to generate artifacts of instruction and student engagement.

#### B. Collection of Artifacts:

- 1. The artifacts of instructional practice should be aligned with 5 focus components of Domains 2 and 3, to demonstrate teacher and student actions.
- 2. Digital snapshots and/or hard copies of learning activities (such as students engaged in self-assessment, questioning and discussion; students as partners in developing norms, success criteria etc.)
- 3. A teacher may invite the evaluator to view part of a synchronous session and that can be used as one of the artifacts for one or more of the 5 focus components. This is at the teacher's discretion and used if the teacher thinks it will add value.
- 4. May include running notes of successful activities aligned with the 5 components (such as teacher modeling of norms, questioning etc.).
- 5. The emphasis is on gathering the evidence that is impacting the classroom environment (Domain 2) and cognitive engagement (Domain 3) as a result of teacher actions. **Note:** Focus should be on the component alignment (context) and implementation (quality) of the artifacts and not the *quantity*.

Table 1.Examples of Artifacts of	able 1.Examples of Artifacts of Instructional Practices (AIP) Aligned with the Five Focus Component Indicators				
Component & Indicators	Unsatisfactory	Basic	Proficient	Distinguished	Possible Artifacts (Implementation evidence may include & not limited to)
2b. Establishing a Culture for Learning  Belief in the value of what is being learned  High expectations, supported through both verbal and nonverbal behaviors, for both learning and participation  Expectation of high-quality work on the part of students  Expectation and recognition of effort and persistence on the part of students  High expectations for expression and work products	The classroom culture is characterized by a lack of teacher or student commitment to learning, and/or little or no investment of student energy in the task at hand. Hard work and the precise use of language are not expected or valued. Medium to low expectations for student achievement are the norm, with high expectations for learning reserved for only one or two students.	The classroom culture is characterized by little commitment to learning by the teacher or students. The teacher appears to be only "going through the motions," and students indicate that they are interested in the completion of a task rather than the quality of the work. The teacher conveys that student success is the result of natural ability rather than hard work, and refers only in passing to the precise use of language. High expectations for learning are reserved for those students thought to have a natural aptitude for the subject.	The classroom culture is a place where learning is valued by all; high expectations for both learning and hard work are the norm for most students. Students understand their role as learners and consistently expend effort to learn. Classroom interactions support learning, hard work, and the precise use of language.	The classroom culture is a cognitively busy place, characterized by a shared belief in the importance of learning. The teacher conveys high expectations for learning for all students and insists on hard work; students assume responsibility for high quality by initiating improvements, making revisions, adding detail, and/or assisting peers in their precise use of language.	<ul> <li>Use of class mission/motto statement</li> <li>Co-constructed class norms</li> <li>Working agreements around quality and high expectations</li> <li>Use of academic language</li> <li>Student assignment revision samples</li> <li>Work revision checklist</li> <li>Peer review using quality criteria of work</li> <li>Student incentives</li> <li>Student's Goal-Setting/Action Planning/Reflection</li> <li>Lesson plan</li> <li>Teacher reflection on 2B</li> </ul>
2d. Managing Student Behavior Indicators include:  Clear standards of conduct, possibly posted, and possibly referred to during a lesson  Absence of acrimony between teacher and students concerning behavior  Teacher awareness of student conduct Preventive action when needed by the teacher  Absence of misbehavior  Reinforcement of positive behavior	There appear to be no established standards of conduct, or students challenge them. There is little or no teacher monitoring of student behavior, and response to students' misbehavior is repressive or disrespectful of student dignity.	Standards of conduct appear to have been established, but their implementation is inconsistent. The teacher tries, with uneven results, to monitor student behavior and respond to student misbehavior.	Student behavior is generally appropriate. The teacher monitors student behavior against established standards of conduct. Teacher response to student misbehavior is consistent, proportionate, and respectful to students and is effective.	Student behavior is entirely appropriate. Students take an active role in monitoring their own behavior and/or that of other students against standards of conduct. Teacher monitoring of student behavior is subtle and preventive. The teacher's response to student misbehavior is sensitive to individual student needs and respects students' dignity.	<ul> <li>Behavior management plan</li> <li>Use of co-constructed class norms/agreements or Code of Conduct</li> <li>Parent communication log with notations of behaviors</li> <li>Student behavior checklists (self/peer assessment/reflection)</li> <li>Respectful ways to monitor and correct misbehavior</li> <li>Peer Review - behavior</li> <li>Teacher reflection on 2D</li> </ul>

#### 3b. Using Questioning/ Prompts and Discussion

- Questions of high cognitive challenge, formulated by both students and teacher
- Questions with multiple correct answers or multiple approaches, even when there is a single correct response
- Effective use of student responses and ideas
- Discussion, with the teacher stepping out of the central, mediating role
- Focus on the reasoning exhibited by students in discussion, both in give-and-take with the teacher and with their classmates
- High levels of student participation in discussion

The teacher's questions are of low cognitive challenge, with single correct responses, and are asked in rapid succession. Interaction between the teacher and students is predominantly recitation style, with the teacher mediating all questions and answers; the teacher accepts all contributions without asking students to explain their reasoning. Only a few students participate in the discussion.

The teacher's questions lead students through a single path of inquiry, with answers seemingly determined in advance. Alternatively, the teacher attempts to ask some questions designed to engage students in thinking, but only a few students are involved. The teacher attempts to engage all students in the discussion, to encourage them to respond to one another, and to explain their thinking, with uneven results.

While the teacher may use some low-level questions, he poses questions designed to promote student thinking and understanding. The teacher creates a genuine discussion among students, providing adequate time for students to respond and stepping aside when doing so is appropriate. The teacher challenges students to justify their thinking and successfully engages most students in the discussion, employing a range of strategies to ensure that most students are heard.

The teacher uses a variety or series of questions or prompts to challenge students cognitively, advance highlevel thinking and discourse, and promote metacognition. Students formulate many questions, initiate topics, challenge one another's thinking, and make unsolicited contributions. Students themselves ensure that all voices are heard in the discussion

- Evidence of a shared space for students to continue discussion after a lesson
- Evidence of small group discussions such as break out rooms
- Examples of student generated questions
- Teacher's log of monitoring participation and questioning
- Use of anchor charts such as Costa's Levels of Questions
- Self/peer assessment/reflection on questioning strategies
- Co-constructed norms/guidelines for peer-to-peer engagement
- Discussion rubric
- List of essential questions used to deepen understanding
- Student participation checklist
- Lesson plan
- Teacher reflection on 3B

# 3c. Engaging Students in Learning

- Student enthusiasm, interest, thinking, problem solving, etc.
- Learning tasks that require high-level student thinking and invite students to explain their thinking
- Students highly motivated to work on all tasks and persistent even when the tasks are challenging
- Students actively "working," rather than watching while their teacher "works"
- Suitable pacing of the lesson: neither dragged out nor rushed, with time for closure and student reflection

The learning tasks/activities, materials, and resources are poorly aligned with the instructional outcomes, or require only rote responses, with only one approach possible. The groupings of students are unsuitable to the activities. The lesson has no clearly defined structure, or the pace of the lesson is too slow or rushed.

The learning tasks and activities are partially aligned with the instructional outcomes but require only minimal thinking by students and little opportunity for them to explain their thinking, allowing most students to be passive or merely compliant. The groupings of students are moderately suitable to the activities. The lesson has a recognizable structure; however, the pacing of the lesson may not provide students the time needed to be intellectually engaged or may be so slow that many students have a considerable amount of "downtime."

The learning tasks and activities are fully aligned with the instructional outcomes and are designed to challenge student thinking, inviting students to make their thinking visible. This technique results in active intellectual engagement by most students with important and challenging content, and with teacher scaffolding to support that engagement. The groupings of students are suitable to the activities. The lesson has a clearly defined structure, and the pacing of the lesson is appropriate, providing most students the time needed to be intellectually engaged.

Virtually all students are intellectually engaged in challenging content through well-designed learning tasks and activities that require complex thinking by students. The teacher provides suitable scaffolding and challenges students to explain their thinking. There is evidence of some student initiation of inquiry and student contributions to the exploration of important content; students may serve as resources for one another. The lesson has a clearly defined structure, and the pacing of the lesson provides students the time needed not only to intellectually engage with and reflect upon their learning but also to consolidate their understanding.

- Evidence of implementation of differentiation and intellectually engaging lesson/unit plan such as:
  - Assignments (project/problem-based, enrichment, differentiated, extension)
  - Learning contracts
  - Student engagement checklist
  - Alternative project proposal
  - Student interest based activity/project
  - Students' choice to demonstrate learning via a variety of forms like PPT, Prezi, A/V recording, etc.
  - Opportunities for students to collaborate, share ideas like chat, breakout rooms or a digital doc (synchronously and/or asynchronously)
  - Grouping plan
  - Examples of group work activities
  - Standards aligned virtual field trip/guest speaker records
  - Records of contests entered and/or won by students
  - Examples of independent study activities
  - Variety of instructional materials
- Teacher reflection on 3C

3d. Using Assessment in
Instruction
The teacher paying close attention to evidence of student understanding
<ul> <li>The teacher posing specifically created questions to elicit evidence of student understanding</li> </ul>
<ul> <li>The teacher circulating to monitor student learning and to offer feedback</li> </ul>
<ul> <li>Students assessing their own work against established criteria</li> </ul>

Students do not appear to be aware of the assessment criteria, and there is little or no monitoring of student learning; feedback is absent or of poor quality. Students do not engage in self or peer assessment.

Students appear to be only partially aware of the assessment criteria, and the teacher monitors student learning for the class as a whole. Questions and assessments are rarely used to diagnose evidence of learning. Feedback to students is general, and few students assess their own work.

Students appear to be aware of the Assessment is fully integrated into assessment criteria, and the teacher instruction, through extensive use of monitors student learning for groups formative assessment. Students of students. Questions and appear to be aware of, and there is assessments are regularly used to some evidence that they have diagnose evidence of learning. contributed to, the assessment Teacher feedback to groups of criteria. Questions and assessments students is accurate and specific; are used regularly to diagnose some students engage in evidence of learning by individual self-assessment. students. A variety of forms of feedback, from both teacher and peers, is accurate and specific and advances learning. Students self-assess and monitor their own progress. The teacher successfully differentiates instruction to address

individual students'

misunderstandings.

- Use of assessment/proficiency criteria (rubric, checklist)
- Students' self-analysis of work using a rubric
- Use of learning targets/success criteria (co-constructed or teacher modeled)
- Student-made assessment example(s)
- Examples of a variety of assessments during instruction such as polls, quick quizzes, scheduled check-ins with students during synchronous learning
- Peer review worksheet
- Examples of written or oral feedback to students
- Formative checks such as student self-reflection on learning exit ticket, audio/video responses to inform next steps
- Lesson plans/unit of study (displaying where formative & summative assessments are built in)
- Reflection on lesson adjustment due to formative assessment/feedback
- Teacher reflection on 3D

#### **Table of Contents**

KEY PRIORITIES FOR IMPLEMENTING THE EDUCATOR EFFECTIVENESS SYSTEM	1
DESIGN VALUES THE EDUCATOR EFFECTIVENESS SYSTEM IS ABOUT GROWTH	1 1
EES MEASURES	3
STUDENT GROWTH & LEARNING TEACHER PRACTICE	3
FINAL EFFECTIVENESS RATING	4
HIGHLY EFFECTIVE EFFECTIVE MARGINAL UNSATISFACTORY	4 4 4 4
TEACHER CLASSIFICATION	4
CLASSROOM TEACHERS NON-CLASSROOM TEACHERS TEACHERS WITH MULTIPLE ROLES	4 5 5
DIFFERENTIATING EES TO MEET TEACHERS' NEEDS	5
FIVE-YEAR COMPREHENSIVE EVALUATION CYCLE FOR TENURED TEACHERS TENURED TEACHERS WHO RECEIVED A RATING OF EFFECTIVE OR BETTER IN THE PRIOR YEAR'S EVALUATION	5
NON-TENURED TEACHERS AND TEACHERS RATED AS LESS THAN EFFECTIVE PROFESSIONAL DEVELOPMENT PLANS (PDP)	6
ANNUAL COMPREHENSIVE EVALUATIONS FOR SY2021-2022	7
ORIENTATION TRAINING FOR ALL TEACHERS	8
TEACHERS NEW TO EES - OVERVIEW TRAINING	8
EVALUATION CONFERENCES	9
BEGINNING CONFERENCE MID-YEAR CONFERENCE (OPTIONAL) ENDING CONFERENCE	9 9 9
IMPLEMENTATION TIMELINES	10
SINGLE TRACK SCHOOLS IMPLEMENTATION TIMELINES	10
SUPPORTING TEACHERS WITH DOCUMENTED DEFICIENCIES	13
TEACHER PRACTICE MEASURES	15
CORE PROFESSIONALISM PROCESS, REQUIREMENTS* & BEST PRACTICES FOR: CORE PROFESSIONALISM (CP) RATING CALCULATION FOR CORE PROFESSIONALISM	15 17 18

OBSERVATIONS AND WORKING PORTFOLIOS	19
PROCESS, REQUIREMENTS* & BEST PRACTICES FOR: FORMAL OBSERVATIONS	21
RATING CALCULATION FOR OBSERVATIONS	23
WORKING PORTFOLIO (WP)	23
PROCESS, REQUIREMENTS* & BEST PRACTICES FOR: WORKING PORTFOLIOS (WP)	25
RATING CALCULATION FOR WORKING PORTFOLIO	26
STUDENT GROWTH & LEARNING MEASURES	27
STUDENT SUCCESS PLAN (SSP) AND	27
SCHOOL OR SYSTEM IMPROVEMENT OBJECTIVE(SSIO)	27
THE COMPONENTS OF AN SSP	29
PROCESS, REQUIREMENTS*& BEST PRACTICES FOR: SSP	30
PROCESS, REQUIREMENTS* & BEST PRACTICES FOR: SSIO	32
RATING CALCULATION FOR SSPS AND SSIOS	35
FINAL EFFECTIVENESS RATING	37
EXCEPTIONS TO THE TEACHER PRACTICE WEIGHTS	38
IMPACT OF FINAL RATING ON EMPLOYMENT ACTION(S)	38
APPENDIX A: KEY TERMS	39
APPENDIX B: SUPPORTING RESOURCES	41
APPENDIX C: EES SOC FORM	43
APPENDIX C CON'T: EES SOC FORM PG. 2	44
APPENDIX D: MULTI-TRACK SCHOOLS IMPLEMENTATION TIMELINES	45
YELLOW TRACK SCHOOLS IMPLEMENTATION TIMELINE	45
RED TRACK SCHOOLS IMPLEMENTATION TIMELINE	48
GREEN TRACK SCHOOLS IMPLEMENTATION TIMELINE	51
RI HE TRACE SCHOOLS INDICEMENTATION TIMELINES	54

# **EES Resources Online**

The Hawaii State Department of Education (HIDOE) has a public webpage, <a href="http://bit.ly/HIDOEees">http://bit.ly/HIDOEees</a>, where teachers, evaluators and the public can access information about

the EES. More detailed information, resources and relevant documents and forms can be found on the HIDOE Intranet. The Intranet is only accessible by employees via their authenticated username (EmployeeID@hidoe.org) and password. To access many of the links to these resources that are embedded in the EES Manual, employees will need to log in. First-time users of the Intranet can set their password via our Self-Service Password Manager; instructions available here: General Guidance for Username and Password for DOE sites. Employees who need further assistance with their login should contact the IT Help Desk at 564-6000, or via HATS at 8-1-808-692-7250.

# **Key Priorities for Implementing the Educator Effectiveness System**

The Educator Effectiveness System (EES) is a comprehensive process to evaluate teachers' performance in the Hawaii State Department of Education (HIDOE) to determine how to best target supports for teacher growth and improvement. HIDOE developed and refined the EES over the course of a one-year planning period and two-year pilot. The system has been further refined through the EES Joint Committee process based on data and input collected from stakeholders during statewide implementation starting in School Year (SY) 2013-2014 and periodic refinement through SY 2020-2021. The HIDOE leadership and teachers believe in the value and importance of creating and maintaining an environment conducive to student learning, to student growth and to developing opportunities for teacher led innovation.

# **Design Values**

#### Effective teachers are critical to student learning

Research has shown that highly effective teachers have a pivotal impact on student achievement. The EES aims to improve student and system outcomes by providing all teachers with the support they need to succeed. When teachers excel, students thrive.

## Teachers deserve to be treated like professionals

Professionals deserve an evaluation system that provides fair, transparent, equitable, and comprehensive feedback about their performance. The EES uses multiple measures to give teachers the best information available and guard against misguided judgments. In order to support and retain effective teachers, the HIDOE also needs to recognize excellence. The EES introduces a performance rating system that supports effective instructional practices and offers opportunities to distinguished teachers to innovate and to improve their school or the system within which they work.

# The Educator Effectiveness System is about growth

To reach its goals, the HIDOE must invest in its teachers. The EES provides tools and data to help teachers become confident in their practices and to challenge themselves to improve their instruction, their school and the system. The EES supports teacher development by:

# Clarifying Expectations

To be effective, teachers and administrators must have a clear understanding of what constitutes successful teaching/system improvement. The multiple EES measures and performance rubrics identify areas of strength and improvement for our teachers.

#### **Providing Feedback**

The EES provides regular feedback to teachers that is essential to learning and improvement. Under the EES, teachers receive feedback and opportunities for collegial discussion about their data throughout the school year.

#### **Driving Professional Development**


The EES data will help teachers and evaluators determine what support teachers need, the best way to allocate resources, and what instructional approaches/structures work best. When teachers are provided with constructive feedback, it allows them to set goals and to seek professional development that is aligned with their specific needs.

#### Valuing Collaboration

Collaboration among teachers is critical. It builds common expectations of student and system outcomes and allows teachers to share best practices. The HIDOE encourages leveraging existing cooperative structures like data teams, professional learning communities, departments, instructional leadership teams, and/or grade level teams to help teachers interpret EES, as well as to improve teacher practice, student achievement, school improvement, and system change.

# **EES** Measures

The EES measures are rooted in the Hawaii Teacher Performance Standards and comply with Hawaii State Board of Education (Board) Policy 203.4. Board policy requires the evaluation system to have two major components each of which counts towards at least 40% of the overall rating. The EES consists of Student Growth & Learning measures for half of a teacher's annual effectiveness rating, with Teacher Practice accounting for the other half. EES components used to comprise each measure are differentiated based on each teacher's job classification since different data links to different teaching assignments.



- Student Success Plan (SSP) or School System Improvement Objective (SSIO)
- Core Professionalism (CP) (including reflection on Student Perception Survey, Hawaii Growth Model (HGM), and Median Growth Percentile (MGP) results)
- Observation(s) or Working Portfolio (WP)

Teachers cannot opt out of EES. It is a requirement of all teachers, based on the Bargaining Unit 5 (BU05) contract. All BU05 teachers shall be evaluated, irrespective of future plans the teacher may have (e.g. separation, retirement, leave, etc.).

# **Final Effectiveness Rating**

The combination of measures will result in an annual final effectiveness rating of Highly Effective, Effective, Marginal, or Unsatisfactory.

# **Highly Effective**

Demonstrates excellence in teacher practice and student/system outcomes that exceed expectations.

#### **Effective**

Demonstrates effective teacher practice and student/system outcomes that meet expectations.

# **Marginal**

Needs improvement to demonstrate effective teacher practice and/or expected student/system outcomes.

# Unsatisfactory

Does not show evidence of effective teacher practice or expected student/system outcomes.

The final effectiveness rating represents the combined performance on multiple measures. Individual component ratings do not equate to the final effectiveness rating. Individual component ratings may use different terminology (e.g., Distinguished, Proficient, Basic, etc.) because they are indicators of specific levels of performance on unique rubrics.

The Professional Development Educate, Empower, Excel (PDE<sup>3</sup>) system, the HIDOE's online platform, is used to document all evaluation dates, component ratings, and generate a final effectiveness rating.

# **Teacher Classification**

The EES applies to all BU05 employees within the HIDOE. BU05 employees fall into two broad categories: 1) Classroom Teachers (CT) and 2) Non-Classroom Teachers (NCT). PDE<sup>3</sup> will apply data to teachers depending upon the specified classification of either CT or NCT. If teachers switch roles mid-year, a conference should be initiated by the evaluator to discuss the implications on the teacher's evaluation. The Summary of Conference (SOC) form may be used to document this meeting.

# **Classroom Teachers**

CTs are BU05 employees who plan, deliver, and assess instruction for students.

#### **Non-Classroom Teachers**

NCTs are BU05 employees who do not plan, deliver, or assess instruction for students as their primary responsibility. NCTs are professionals who may support students, educators, parents, and other members of the educational community at either a school, complex area, or state office. Examples of NCT roles may include curriculum coordinator, academic coach, registrar, resource teacher, librarian, counselor, student services coordinator, student activities coordinator, technology coordinator, and department head or grade level chair.

# **Teachers with Multiple Roles**

Some teachers may serve in multiple school roles. Teachers who have both classroom and non-classroom responsibilities need to mutually determine, with their evaluator, which teacher classification best applies to their position. Teachers who primarily plan, deliver, and assess instruction for students should generally be classified as CTs. If the teacher and evaluator cannot agree on the teacher's classification, the evaluator's determination is the one that will take precedence.

# Differentiating EES to Meet Teachers' Needs

The EES applies differentiated evaluation tracks. HIDOE experience level, tenure status and the prior year's rating determine the differentiated evaluation activities and support. The differentiated process reflects the belief that teachers at different stages of experience and performance levels deserve and require different types of feedback, support, and opportunities to grow as professionals.

# Five-year Comprehensive Evaluation Cycle for Tenured Teachers

Based on Social Security Numbers (last number of SSN), tenured teachers will be On-Cycle at least once every five years, and focus on feedback and professional growth in all other years:

School Year	On-Cycle Tenured Group
SY2021-2022	Last SSN 0 & 9
SY2022-2023	Last SSN 1 & 3
SY2023-2024	Last SSN 5 & 7
SY2024-2025	Last SSN 2 & 4
SY2025-2026	Last SSN 6 & 8

# Tenured teachers who received a rating of Effective or better in the prior year's evaluation

Tenured teachers rated Effective or better in SY 2020-2021 with Social Security numbers ending in 0 or 9 shall be On-Cycle for the duration of SY 2021-2022. Tenured teachers with no EES rating in SY 2020-2021 shall also be On-Cycle for the duration of SY 2021-2022. Tenured teachers rated Effective or better in SY 2020-2021 with Social Security numbers ending in 1, 2, 3, 4, 5, 6, 7, or 8 shall start the year Off-Cycle in SY 2021-2022. If the teacher completes the year Off-Cycle, then the prior year's final EES rating shall be carried over.

## Non-tenured teachers and teachers rated less than Effective

All teachers that begin SY 2021-2022 as a non-tenured teacher, shall be On-Cycle for the duration of SY 2021-2022. Any teacher rated less than Effective in the prior year's evaluation shall be On-Cycle for the duration of SY 2021-2022.

# **Professional Development Plans (PDP)**

All Off-Cycle teachers will develop and maintain a professional development plan that identifies areas for targeted growth and learning of teachers and students. There are two types of professional development plans: 1) Individual Professional Development Plan and 2) Principal Directed Professional Development Plan.

## Individual Professional Development Plan (IPDP):

A teacher's IPDP can take shape in many different formats, but should include concrete goal(s) for targeted growth and learning of teachers and students. Teachers will discuss the contents of their plan with their evaluator by the end of the first quarter. Reflection on the plan itself and the learning opportunities within the plan are considered a matter of professional responsibility. An <u>example of an IPDP</u> can be found on the HIDOE Intranet.

## Principal Directed Professional Development Plan (PDPDP):

A PDPDP will apply to teachers on extended probation or who received a Less than Effective rating for the previous school year. The principal/evaluator will lead the development of this plan, and it must be constructed within 30 instructional days from the start of the school year. The plan should include specific interventions and teacher expectations, as well as a timeline for improvements to occur.

Additionally, teachers who have demonstrated documented deficiencies can be placed on a PDPDP at any time during the school year by their principal/evaluator (see the Supporting Teachers with Documented Deficiencies section of this manual for more information).

# **Annual Comprehensive Evaluations for SY2021-2022**

		Differentiated Comprehensive Evaluations				
Calaaa	<b>1                                    </b>	On-Cycle				Off-Cycle
Schoo	l Year	Emergency Hire /	Probationary 3-4	Probationary 5-6 /	Marginal /	Tenured
2021-2022		Probationary 0-2  No SATEP Probationary semester 0-2 at start of SY21-22	Probationary semester 3-4 at start of SY21-22	■ Probationary semester 5-6 at start of SY21-22 ■ Tenured last SSN 0 & 9 and last rating Effective or higher; or no rating	<ul> <li>Extended Probation</li> <li>Last rating less than         Effective     </li> <li>Probationary semester         7+ at start of SY21-22     </li> </ul>	■ Tenured Last SSN 1-8 and last rating Effective or higher
<b>Feacher</b> Practice	Core Professionalism	Domain 4 evidence & reflection on student survey and MGP results  No IPDP	Domain 4 evidence & reflection on student survey and MGP results  No IPDP	Domain 4 evidence & reflection on student survey and MGP results  No IPDP	Domain 4 evidence & reflection on student survey and MGP results PDPDP	Reflection on student survey and MGP results (not rated)*
Teac Prac	Observation** -or- Working Portfolio	Two or more formal observations (one per semester), or a WP for NCT**	Two or more formal observations (one per semester), or a WP for NCT**	One or more formal observations, or a WP for NCT	Two or more formal observations (one per semester), or a WP for NCT**	Not required or rated*
Student Growth	SSP -or- SSIO	One SSP or SSIO SSP Rubric #1***	One SSP or SSIO SSP Rubric #2***	One SSP or SSIO SSP Rubric #2***	One SSP or SSIO SSP Rubric #1 or 2***	Not required or rated*
Final Rating		New rating received	New rating received	New rating received	New rating received	Rating carried over from prior year

<sup>\*</sup> At the evaluator's discretion, teachers will continue to set learning objectives, engage in data team processes, participate in walkthroughs and implement best practices as part of school improvement processes. Such efforts shall not be rated for Off-Cycle teachers and documentation is not required.

Teachers who begin the school year On-Cycle will stay On-Cycle for the duration of the school year and will receive a new final rating.

<sup>\*\*</sup> Teachers hired during the second semester shall complete a minimum of one formal classroom observations, or a working portfolio for NCT.

<sup>\*\*\*</sup> Refer to differentiated SSP rubrics on pg. 35 for scoring based on HIDOE teacher experience level and tenure status. Rubric #3 shall not be used during SY21-22 due to COVID-19.

# **Orientation Training for all Teachers**

All teachers must participate in an annual EES Orientation to review the evaluation tool.

Topic	Provider	Purpose and Outcomes	Due Date*
EES Orientation Video	School level, complex area, or state office staff, as applicable	Provide an orientation to the performance evaluation system  Inform teachers about updated EES process, tools, performance criteria, guidance material, method of calculating the annual evaluation rating, and timelines	Must be conducted prior to the first day of instruction with students  *Relative to teachers hired after the school year starts, training should be conducted as soon as possible, and must be prior to starting the evaluation process.

# **Teachers New to EES - Overview Training**

In addition to the annual EES Orientation training, teachers new to the EES must participate in the following basic training requirements. Attendance for all required training sessions should be recorded in PDE<sup>3</sup>. Training and support should not be limited to the overviews; it should be ongoing and targeted to support individual needs.

Торіс	Provider	Purpose and Outcomes	Due Dates*
Teacher Practice Overview: Introduction to the Framework for Teaching  Overview of Observations/ Working Portfolio, Core Professionalism (including Professional Development Plans, Student Survey and Hawaii Growth Model reflections)	Participant of the Trainer-of-Trainers for "Introduction to the Framework for Teaching" OR certified in the observation protocol	Provide teachers with a basic understanding of the components within the Teacher Practice & Student Growth	See Implementation Timeline  *Relative to teachers hired after the school year starts, training should be conducted as soon as possible, and prior to the teacher's
Student Growth & Learning Overview: Introduction to effective Student Success Plans (SSP)	School level, complex area, or state office staff, as applicable	measures	engagement in applicable evaluation components

# **Evaluation Conferences**

Every teacher is unique, and support and development should not look exactly the same for everyone. It is imperative that teachers and administrators have opportunities for honest conversations focused on promoting continuous improvement. Instead of meeting about each evaluation component separately, it is recommended that teachers and evaluators work together to schedule combined conferences for as many components as possible. While observation cycles typically require their own conferencing schedule, most of the other components in the EES can be discussed during a Beginning Conference, an optional Mid-Year Conference, and an Ending Conference as described here.

# **Beginning Conference**

This is a collaborative discussion about the teacher's past performance and plan for the year ahead. It is recommended that the topics of conversation include the Observation Schedule or Working Portfolio (WP) plan, Student Success Plan (SSP) or School/System Improvement Objective (SSIO), and others as applicable.

# **Mid-Year Conference (optional)**

If necessary or desired, a meeting can be arranged to discuss progress on all aspects of the teacher's performance. Topics could also include the impact of new students on Student Growth & Learning, progress on a WP, or a needed adjustment to a teacher's SSP or SSIO. Additionally, concerns could be discussed if the teacher has documented deficiencies and an intervention is necessary.

# **Ending Conference**

Teacher and evaluator review the summative feedback and the documentation that should support all ratings (component and overall) for Teacher Practice and Student Growth & Learning at the Ending Conference. Progress made on the SSP or SSIO should be discussed along with the teacher's final effectiveness rating for the school year. The administrator shall determine where documents should be uploaded (e.g., PDE<sup>3</sup>, Google Docs, etc.).

# **Implementation Timelines**

(Timelines for Multi-Track Schools are located in Appendix D. 12-month teachers should follow the Green Multi-track calendar as appropriate and in agreement with their evaluator.

Teachers and evaluators should collaborate to complete EES requirements given the constraints applicable to their school and situation. The deadlines shown here are administrative deadlines. Evaluators may require evidence submission prior to dates listed to allow for feedback and revisions.

If a teacher and evaluator want to alter these timelines for a specific situation, it requires mutual agreement between the Employer and Association. Coordination and documentation of approval should be done through the EES Complex Area Lead and the Hawaii State Teachers Association (HSTA) UniServ Director. If there is no agreement, the timeline in this manual shall be followed.

# **Single Track Schools Implementation Timelines**

Evaluator or Implementation Deadline	Component	Implementation Notes
September		
9/15*	PDPDP (*Plan activities shall not begin until 10/18/21, unless there is mutual agreement between teacher and evaluator.)	<ul> <li>Evaluator-led PDPDP developed for</li> <li>Teachers who received a final effectiveness rating of less than Effective in the prior school year, or</li> <li>Teachers who are on extended probation</li> </ul>
October		
10/8 (or prior to starting EES evaluation)	Training	<ul> <li>SY2021-2022 EES Orientation Video Training for <u>ALL</u> <u>teachers</u>. Teachers informed of online EES Manual on the DOE public website (<u>hawaiipublicschools.org</u>)</li> <li>EES Overview Training for <u>teachers NEW to the EES</u>*</li> <li>Evaluators may start scheduling Beginning Conferences for components (Observation, CP, WP, IPDP as applicable)</li> <li>*Relative to teachers hired after the school year starts, training should be conducted as soon as possible.</li> </ul>

10/29	1 <sup>st</sup> Sem. SSP/SSIO	<ul> <li>Evaluators approve 1<sup>st</sup> Sem. SSP/SSIO in PDE<sup>3</sup></li> <li>11/1-12/10: Teachers implement SSP/SSIO</li> <li>Secondary teachers who only teach quarter-long classes must collaborate with their evaluators to determine the following deadlines: approval, mid-term, data collection, and end-of-term rating</li> </ul>
November		
11/19	<ul> <li>WP (for NCTs as applicable)</li> <li>CP</li> <li>IPDP</li> <li>1st Sem. SSP/SSIO</li> <li>Year-long SSP/SSIO</li> </ul>	<ul> <li>Beginning Conferences completed</li> <li>Evaluators &amp; NCTs collaborate &amp; agree upon 5 components for WP</li> <li>Evaluators share CP expectations</li> <li>Teachers share IPDP with evaluators</li> <li>Evaluators approve mid-term 1<sup>st</sup> Sem. SSP/SSIO in PDE<sup>3</sup></li> <li>Evaluators approve Year-long SSP/SSIO in PDE<sup>3</sup></li> <li>11/22-4/29: Teachers implement SSP/SSIO plan</li> </ul>
December		
12/10	<ul> <li>1<sup>st</sup> Sem. SSP/SSIO</li> <li>Observations</li> </ul>	<ul> <li>Teachers end data collection/implementation of 1<sup>st</sup> Sem. SSP/SSIO</li> <li>1<sup>st</sup> Sem. observations completed</li> </ul>
12/13-1/7	1 <sup>st</sup> Sem.     SSP/SSIO	Evaluators conduct 1 <sup>st</sup> Sem. SSP/SSIO ending conferences

January		
1/7	<ul> <li>1<sup>st</sup> Sem. SSP/SSIO</li> <li>Observations</li> </ul>	<ul> <li>Evaluators finalize 1<sup>st</sup> Sem. SSP/SSIO end-of-term rating in PDE<sup>3</sup></li> <li>Evaluators finalize 1<sup>st</sup> Sem. Observations ratings in PDE<sup>3</sup></li> </ul>
1/14	Year-long SSP/SSIO	Evaluators approve mid-term Year-long SSP/SSIO in PDE <sup>3</sup>
1/21	EES Track Movement	Deadline for moving a teacher from Off-Cycle to On-Cycle for SY 2021-2022
1/28	Student Perception Survey	Results for Student Perception Survey distributed Teachers review & reflect upon the results
February		
2/4	2 <sup>nd</sup> Sem. SSP/SSIO	Evaluators approve 2 <sup>nd</sup> Sem. SSP/SSIO in PDE <sup>3</sup> • 2/7-4/29: Teachers implement SSP/SSIO
March		
3/4	2 <sup>nd</sup> Sem. SSP/SSIO	Evaluators approve mid-term 2 <sup>nd</sup> Sem. SSP/SSIO in PDE <sup>3</sup>
April		
4/29	<ul> <li>2<sup>nd</sup> Sem. Obs.</li> <li>WP</li> <li>CP</li> <li>IPDP/PDPDP</li> <li>2<sup>nd</sup> Sem. or Yearlong SSP/SSIO</li> <li>Student Perception Survey &amp; HGM Reflections</li> </ul>	<ul> <li>2<sup>nd</sup> Sem. Observations completed</li> <li>Teachers stop data collection/implementation for WP, CP, IPDP/PDPDP, Year-long or 2<sup>nd</sup> Sem. SSP/SSIO         <ul> <li>Teachers should prepare for the final evaluation conference as applicable</li> </ul> </li> </ul>

May		
5/2-5/20	<ul> <li>Observations/WP</li> <li>SSP/SSIO</li> <li>CP</li> <li>PDPDP</li> <li>Student Perception Survey &amp; HGM Reflections (as applicable)</li> </ul>	<ul> <li>Evaluators complete all ending conferences within this time frame; especially for teachers rated less than Effective.         <ul> <li>Evaluators finalize and lock all relevant components in PDE³, including the Summary Tab where evaluator &amp; teacher should e-sign and date to acknowledge the final effectiveness rating for SY 2021-2022.</li> <li>For teachers that receive a less than Effective final rating, the principal must review and discuss the final effectiveness rating no later than 5/20.</li> </ul> </li> </ul>

Note: Off Cycle Teachers finalize IPDP and Student Perception Survey & HGM reflections.

# **Supporting Teachers with Documented Deficiencies**

Evidence and documentation should determine the direction of support for teachers and their performance improvement needs. There are various reasons why teachers may struggle to meet proficiency goals and may need support. When evaluators understand teachers' professional needs, opportunities for support can be provided in focused and targeted ways.

Evaluators should examine effective practices and discuss what might be done to support teachers to improve performance based on their developmental needs. Differentiated support can be designed based on accessible professional learning resources, collaborations, and/or technical assistance.

Triggers for initiating an intervention support due to documented performance deficiencies (contingent on the teacher's current evaluation track) include, but are not limited to observations, SSP/SSIO implementation, Core Professionalism, Student Perception Survey results, student outcomes, parent concerns, or walk-through data. Information and data from the previous year may be used by the evaluator to trigger additional supports or to place a tenured teacher On-Cycle.

Evaluators should document concerns as they arise, contact their EES Complex Area Lead for guidance, and schedule a meeting with the teacher to discuss next steps and expectations.

Evaluators may provide targeted support. Administrative interventions may occur based on the magnitude of a single performance deficiency or multiple performance deficiencies on the teacher's part. The administrator's professional judgment determines how he or she proceeds.

## Concerns Arise

Evaluator documents concerns based on walk-bys, EES data, parent concerns, etc. and schedules a meeting with the teacher



Evaluator meets with the teacher and documents the meeting using the EES SOC form and applies professional judgement to determine using one or more of the following courses of action:

One way to trigger more support is for the evaluator to initiate the development of a PDPDP. This plan should outline supports and goals for improving a teacher's practice. The placement of a teacher on a PDPDP may be documented on the <u>EES SOC form</u>.

Continue to check on progress while outlining next steps, necessary supports, timeline, and expectations

And/or

Initiate a PDPDP

And/or

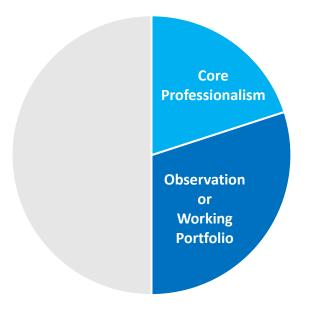
Move the teacher On-Cycle

# Moving a teacher from Off-Cycle to On-Cycle Evaluation

If a teacher who is participating in an Off-Cycle Evaluation demonstrates documented performance deficiencies, the evaluator should address the issue and document the concern(s) in an <u>EES Summary of Conference</u>. Evaluators have the option to put the teacher back On-Cycle (see Implementation Timeline).

If the EES Track Movement date has passed, the evaluator should continue to document concerns and provide support for the remainder of the school year. At the end of the year, the evaluator should determine if the teacher has made improvements or if the teacher will need to be placed On-Cycle at the start of the next school year for more targeted and formal support. This cycle change should be addressed at the ending of the year conference.

# **Teacher Practice Measures**



Teacher practice is based on two measures, Core Professionalism and Observation/Working Portfolio. Teachers have access to Charlotte Danielson's book, Enhancing Professional Practice:

A Framework for Teaching. The element-level rubrics found in the 2007 edition and the component-level rubrics found in the 2013 edition of The Framework for Teaching Evaluation

Instrument were consolidated into the Hawaii Adapted Framework for Teaching as a guide for evidence collection and evaluation within the EES.

# **Core Professionalism**

Core Professionalism (CP) encompasses the range of responsibilities and activities a teacher handles that are critical to students and schools. Throughout the school year, teachers engage in professional activities that positively contribute to their professional growth and the school culture.

## Indicators for Core Professionalism

#### **Domain 4 Evidence**

The criteria and expectations for CP are articulated in the Domain 4 Hawaii Adapted Framework for Teaching Rubric (see pg. 18). The Domain Level Rubric provides a holistic picture of a teacher's professional responsibilities. <u>Additional CP resources</u> can be found on the HIDOE Intranet.

#### **Reflection on Student Perception Survey results**

The Student Perception Survey collects student perspectives about teaching and learning pertaining to a specific classroom. Teachers that administer a class survey will receive a teacher report on their class' collective results. Schools will also receive a school level report based on the collective results from all students surveyed in the school. Teachers will reflect upon their individual, school, complex or state level Student Perception Survey results as applicable to their position. Teachers should consult and collaborate with their evaluator on the acceptable documentation method of reflection. More information about the Student Perception Survey is available on the Student Perception Survey page on the HIDOE Intranet.

#### Reflection on Hawaii Growth Model (HGM) results

The HGM is a normative model that ranks each student's state assessment score against other students with similar test score history (academic peer group) in ELA and Math. Each student will receive a Student Growth Percentile (SGP). The SGP resulting from this analysis helps to determine how much a student has progressed within a given year compared to other students within their academic peer group. Teachers teaching in Gr. 4-8, ELA/Math have a Median Growth Percentile (MGP) derived from their students' SGP. Each school also receives a MGP according to the school's performance in ELA/Math.

Teachers will reflect on individual or school-wide HGM results as applicable to their position and should consult and collaborate with their evaluator on the acceptable documentation method of reflection.

More information about the Hawaii Growth Model is available in the <u>additional HGM resources</u> on the HIDOE Intranet.

# **Process, Requirements\* & Best Practices for: Core Professionalism** (CP)

*notates required actions			
Beginning Conference	The purpose of the Beginning Conference is for the evaluator to review the CP expectations with the teacher, prior to the end of the first quarter, through a mutually agreed upon meeting (individually or with a group of teachers).		
	Teacher	Evaluator	
Complete by the end of the first quarter	Understand and clarify evaluator's expectations.*	Review the expectations w/teachers.* Discuss what qualifies as acceptable evidence, how the evidence should be submitted, and due dates for submission.	
		Must document date into PDE <sup>3</sup> for On-Cycle teachers.*	
Evidence Collection	The purpose of the Evidence Collection is for the teacher and evaluator to capture the holistic picture of a teacher's professional responsibilities, activities & contributions to the school culture. Evaluators can also submit evidence to a teacher's CP evidence.		
	Teacher	Evaluator	
	Collect evidence that aligns to the expectations & rubric throughout the school year.	Submit evidence as applicable. Inform the teacher if evidence is to be submitted for evaluation purposes.*  If the teacher does not participate in CP (or any other	
	Teachers should also reflect upon relevant student surveys and growth data as a part of their evidence.	<ul> <li>component of the EES in a timely manner or at all), the evaluator should address this through the SOC process.</li> <li>The principal should issue a directive requiring the teacher to follow through by a specific deadline; and identify the possible consequence(s) if the teacher does not follow through.</li> </ul>	
	Submit the evidence via designated way evaluator identified (PDE <sup>3</sup> , Google, hard copies, etc.).*	• If the teacher does not comply within that time, the evaluator will rate the teacher as Unsatisfactory for the affected EES component and may also use this as evidence in CP.	
Ending Conference	The purpose of the Ending C and assign a rating.	onference is for the teacher & evaluator to review the evidence	
Comerence	Teacher	Evaluator	
	Input any comments into PDE <sup>3</sup> as applicable.	Review evidence & assign rating in PDE <sup>3</sup> for On-Cycle teachers.*	

# **Rating Calculation for Core Professionalism**

CP is viewed and rated holistically using the Domain 4 Hawaii Adapted Framework for Teaching rubric (see rubric below). Indicators are not rated individually and then averaged, but rather it is the evaluator's judgment of the preponderance of evidence. A single indicator may be important enough to influence the final CP rating. Evaluators may also contribute to the pool of evidence (e.g., following school policies and procedures, participation in professional development, etc.) and must notify teachers when it is going to be used for evaluation purposes. Evaluators are responsible for clearly communicating submission of CP evidence, deadlines, and clarifying expectations to On-Cycle teachers.

CP ratings may be quantified by using the following

Domain 4 Hawaii Adapted Framework for Teaching rubric:

Domain 4 Hawaii Adapted Framework for Teaching rubric:					
0 (Unsatisfactory)	2 (Basic)	3 (Proficient)	4 (Distinguished)		
Teacher demonstrates low ethical standards and little sense of professionalism for improving his/her own teaching and collaboration with colleagues. Record-keeping systems are chaotic and ineffective, with information lost or missing.  Communication with families/communities is unclear, infrequent, and culturally insensitive.  Teacher avoids participating in both school and department projects unless specifically required to do so, and makes a minimal commitment to professional development.  Reflection on practice is infrequent or inaccurate, resulting in few ideas for improvement	Teacher demonstrates modest ethical standards and a moderate sense of professionalism for improving his/her own teaching, and modest collaboration with colleagues. Record-keeping systems are minimal and partially effective.  Communication with families/communities is sometimes unclear, sporadic, and of mixed cultural sensitivity.  Teacher participates to a minimal extent in both school and department projects, and makes a commitment to professional development. Reflection on practice is sporadic and occasionally accurate, resulting in inconsistent ideas for improvement	Teacher demonstrates high ethical standards and a sense of professionalism focused on improving his/her own teaching, and collaboration with colleagues. Record-keeping systems are efficient and effective. Communication with families/communities is clear, frequent, and culturally sensitive. Teacher participates in both school and department projects, and engages in professional development activities. Reflection on practice is frequent and accurate, resulting in valuable ideas for improvement	Teacher demonstrates highest ethical standards and a deep sense of professionalism, focused on improving his/her own teaching and supporting the ongoing learning of colleagues. Record-keeping systems are efficient and effective, with evidence of student contribution.  Communication with families/communities is clear, frequent, and culturally sensitive, with meaningful student participation. Teacher assumes leadership roles in both school and department projects, and engages in a wide range of professional development activities. Reflection on practice is insightful, resulting in valuable ideas for improvement that are shared across professional learning communities and contribute to improving the practice of colleagues		

# **Observations and Working Portfolios**

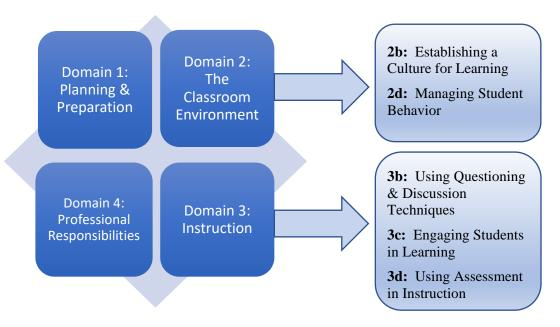
Observations and collaborative conferencing are critical to understanding and developing teacher practice. The observation cycle consists of three key steps, which should be completed by the same observer. Best practice is for the cycle to be completed within two weeks. The lengths of conferences and observations will vary depending on the context. Observations are based on Charlotte Danielson's Framework for Teaching. The HIDOE decided to focus on five observable components for classroom observations based on their alignment with our Statewide Strategic Initiatives. The Hawaii Adapted Framework for Teaching Rubrics will be used to guide evidence collection and evaluations of these focus components.

Observers must be Educational Officers (EOs) who are certified by the HIDOE to conduct observations. Evaluators have the authority to determine the number of classroom observations beyond the minimal observation requirement based on their professional judgment. If a teacher requests additional observations, it is up to the evaluator to approve or deny these additional requests. A different EO may conduct any additional evaluations, as long as s/he conducts the whole observation cycle.

While a minimum of one or two observations is required for On-Cycle teachers, educators are encouraged to engage in more observations to provide feedback, improve practice, and determine an accurate picture of what is truly happening in the classroom. Video-taping for evaluation purposes shall not be allowed but teachers may consent to recording for mentoring, coaching, and professional development purposes only.

#### **Indicators for Classroom Teacher Observations**

There are 11 observable components within Domain 2 (Classroom Environment) and Domain 3 (Instruction) of the Framework for Teaching. HIDOE focuses on the following five observable components for classroom observations:



#### Non-Classroom Teacher (NCT) Formal Observations

With administrator approval, NCTs can participate in formal observation cycles instead of the Working Portfolio (WP). The NCT and evaluator should work collaboratively when identifying the five most appropriate components for observations from the <a href="Hawaii Adapted Framework for Teaching Rubrics for NCTs">Hawaii Adapted Framework for Teaching Rubrics for NCTs</a> that pertain to Instructional Specialists, School Counselors, Library/Media, Classroom Teacher, etc. The five selected components must come from the observable Domains of the Framework; Domain 2 and Domain 3 and must include components from both Domains. If an NCT is On-Cycle, one or more formal observations are required.

# Formal Observations for Special Education (SpEd) Teachers in Fully Self-Contained (FSC) Settings

With administrator approval, SpEd FSC teachers can choose the most applicable components from Domain 2 <u>and</u> 3 for their formal observation(s). The SpEd teacher and the evaluator should work collaboratively when identifying the five most appropriate components for observations from the <u>Hawaii Adapted Framework for Teaching Rubrics</u>. The five selected components must come from the observable Domains of the Framework; Domain 2 <u>and</u> Domain 3 and must include components from both Domains. If a teacher is On-Cycle, one or more observations are required.

# **Process, Requirements\* & Best Practices for: Formal Observations**

\*notates required actions

#### Setting up an Observation Cycle

The goal is to work together to establish mutually agreed upon conference dates and times, format & documentation expectations. The Pre-Conference Questions or their alternate are optional, unless the evaluator requires this as a matter of practice at the school or office.

Teacher	Evaluator
Address the <u>Pre-Observation</u>	May select the most appropriate date and time, if
<u>Conference Questions</u> or submit	the teacher and evaluator cannot agree.
relevant lesson materials to provide	<ul> <li>Must provide a minimum of a 24-hour</li> </ul>
context for the upcoming lesson, as	notice to the teacher prior to conducting the
applicable to the expectations set by the	pre-conference.* (If scheduling conflicts
evaluator.*	occur, evaluators should document attempts
	& continue with the observation process).

#### Pre-Observation Conference

The purpose of the Pre-Observation Conference is for the teacher to share lesson objectives and activities along with helpful information that provides context for the observation. In classrooms where the five components are sometimes challenging to address, the teacher and evaluator should identify the types of evidence that would be appropriate for the levels of performance within that classroom. The Pre-Observation Conference may occur through email, WebEx, PDE<sup>3</sup> or other electronic formats; in situations where the teacher and evaluator do not agree on the format, the Pre-Observation Conference will default to face-to-face.

Teacher	Evaluator
Share lesson objectives and activities, along with helpful information that will assist the observer*, such as student	Review the pre-conference materials submitted by the teacher.
characteristics and specific classroom situations.	Ask questions rooted in the rubric, discuss what will be used as evidence of learning, and clarify any questions posed by the teacher.
Ask the evaluator to collect specific feedback and clarify questions about the observation at this time.	Document the scheduled date & time into PDE <sup>3</sup> .*

# Process, Requirements\* & Best Practices for: Formal Obs, Continued \*notates required actions

#### Classroom Observation

The purpose of the Classroom Observation is to collect evidence to provide clear, timely, and useful feedback that supports teachers' professional learning. The observation should last as long as it takes to observe the discussed lesson.

Teacher	Evaluator
Carry out the lesson discussed.*	Must provide the teacher with 24-hour notice
	prior to conducting the formal observation.* (If
Collect additional artifacts relative to	conflicts arise, evaluators should document
the lesson observed, such as student	attempts and continue with the observation
work samples, to bring to the Post-	process.)
Observation Conference.	
	Collect objective evidence, noting both student and teacher actions.*
	Speak with students during the lesson to gather additional evidence about their learning or typical classroom practice.

#### Post-Observation Conference

After the observation, the teacher and evaluator should match evidence with components and analyze how the evidence aligns with the rubric. The purpose of the Post-Observation Conference is to engage teachers and evaluators in professional conversations that promote quality teaching and learning. Post-Observation Conferences should be scheduled for face-to-face interactions. Evaluators must provide a copy of the evidence/observation notes to the teacher prior to the Post-Observation Conference.\* Observation concludes with the teacher's reflection (as applicable to the evaluator's expectations) and the evaluator finalizing the documentation within PDE<sup>3</sup>. The observation reflection questions or their alternate are optional, unless the evaluator requires this as a matter of practice at the school or office.

Teacher	Evaluator
Participate in collaborative analysis about how the evidence corresponds to component rubrics.	Facilitate an evidence-based discussion rooted in aligning evidence to the Hawaii Adapted Framework for Teaching.
Submit additional artifacts to the evaluator as evidence.	Discuss areas of strength and weakness and performance level demonstrated for each component.
Address the Post-Observation Conference Questions as applicable to	Review, if any, reflections that the teacher
the expectations of the evaluator.	submits & add in any additional comments as applicable.
Document any concerns or additional information.	Document date & component ratings in PDE <sup>3</sup> .*

# **Rating Calculation for Observations**

During a Post-Observation Conference for each observation cycle, the evaluator assigns a final performance level rating by using the <u>Hawaii Adapted Framework for Teaching Rubrics</u>. An Unsatisfactory rating in the observation component as a whole, shall require an additional observation. This additional observation need not be done by a different evaluator, but it is permissible. After all observation cycles are completed, the individual component ratings (five from each observation) will be averaged and quantified using the performance level scoring scale. The final observation rating will be a number from zero to four that is produced by averaging the scores from all of the component level ratings (0=Unsatisfactory, 2=Basic, 3=Proficient, 4=Distinguished). <u>Additional Observation resources</u> can be found on the HIDOE Intranet.

# Working Portfolio (WP)

Non-Classroom Teachers (NCTs), in collaboration with their evaluator, will have the option to complete a WP in place of a formal observation. WPs provide a method of documenting a teacher's practice by collecting and presenting quality evidence of meeting performance standards articulated by the Hawaii Adapted Framework for Teaching or the Hawaii Teacher Standards Board's (HTSB) Performance Standards for School Librarians and School Counselors. The collection of evidence is the responsibility of the NCT. The evaluator may participate in collecting evidence. The evidence may be compiled in physical or electronic formats as determined through collaboration between the teacher and the evaluator. If there is no agreement, the evaluator will determine the format. The evaluator and NCT may choose to supplement the WP with observation data of the NCT.

## **Indicators for Working Portfolios**

NCTs should work with their evaluators to select either the <u>Hawaii Adapted Framework for Teaching</u> or the <u>HTSB-approved Professional Standards for School Librarians and School Counselors</u>. When using the Hawaii Adapted Framework for Teaching, the NCT and evaluator may compile a combination of components from Domains 1, 2, or 3 from different rubrics if necessary to best reflect the NCT's primary job responsibilities. It is not appropriate to combine some components from the Hawaii Adapted Framework for Teaching and some standards from the HTSB because the two frameworks employ different organizational structures. If the NCT and the evaluator cannot agree, the evaluator will select the most appropriate rubric and components.

#### Chart for Selecting Working Portfolio Components

#### Which framework is best aligned with the NCT's roles and responsibilities?

Hawaii Teacher Standards Board

#### Options:

- Hawaii Teacher Standards Board (HTSB) Rubric for Counselors
- Hawaii Teacher Standards Board (HTSB) Rubric for Librarians

Select 5 standards from within the HTSB

#### Hawaii Adapted Framework for Teaching

#### Options:

- Library or Media Specialist Rubric
- School Nurse Rubric
- School Counselor Rubric
- School Psychologist Rubric
- Therapeutic Specialist Rubric
- Classroom Teacher Rubric
- Instructional Specialist Rubric

Select 5 components from Domain 1, 2, or 3 from a single Hawaii Adapted Framework for Teaching Rubric, or a combination of components from different Hawaii Adapted Framework for Teaching Rubrics.

#### **Process, Requirements\* & Best Practices for: Working Portfolios (WP)** \*notates required actions The purpose of the Beginning Conference is for the evaluator & teacher to engage in a **Beginning** collaborative conversation to select and approve the Framework, five components & Conference corresponding rubrics. Discussions should also lead to setting clear expectations for the types and sources of evidence to be considered of high quality and in alignment with the rubrics. Completing the WP Beginning Conference questions is optional unless the evaluator requires this as a practice at the school or office. Complete by the end of the first **Teacher Evaluator** quarter (if NCT In preparation for the Beginning In preparation for the Beginning Conference assumes position • Confirm NCT roles/responsibilities and Conference after first Download the appropriate WP review any materials submitted by the quarter, conduct rubrics from the HIDOE intranet NCT. Beginning site. Conference as soon • Complete the WP Beginning Document approved framework and 5 as possible) components for evidence collection in PDE<sup>3</sup>. Conference Questions and identify the proposed framework, components, and sources of Discuss expectations for acceptable types & evidence as applicable to the sources of evidence. expectations set by the evaluator.\* Document date of Beginning Conference in $PDE^3.*$ The purpose of the Evidence Collection is to gather and document quality evidence **Evidence** connected to the components that demonstrate the typical practice of the NCT over the **Collection** course of the year **Teacher Evaluator** Implement strategies to gather If needed, collect supplemental evidence and multiple types of evidence for each share with the teacher. • Inform the teacher if evidence will be component. submitted for evaluation purposes.\* Use the NCT WP Evidence

Submission Form to document hard

copy evidence.

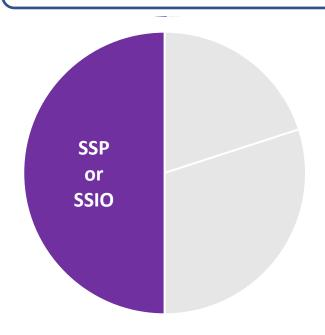
Process,	Requirements* & Best Praction *notates required action				
Mid-Year Conference (Optional)		rence is to review the progress made, verify if ning Conference process for any revisions to			
	Teacher	Evaluator			
	Conference with the evaluator as needed.  • Share evidence/justification for revisions.	Review progress and provide feedback.  Document conference, ensure changes are reflected and approved in PDE <sup>3</sup> .*			
Ending Conference	The purpose of the Ending Conference is to discuss the submitted evidence for the WP and discuss areas of strength, identified areas for growth, and next steps. The Ending Conference may be used to document reflections of the WP process within the Ending Conference Summary in PDE <sup>3</sup> . The WP Reflection Questions or their alternate are optional, unless the evaluator requires this as a matter of practice at the school or office.				
	Teacher Evaluator				
	Organize and submit evidence for the evaluator's review prior to the Ending Conference.*  • If physical evidence is used, attach the	Facilitate an evidence-based discussion rooted in aligning evidence to the WP Rubric.			
	<ul> <li>WP Teacher Evidence Submission</li> <li>Form;</li> <li>PDE<sup>3</sup>, Google, and other online media may also be used to submit</li> </ul>	Discuss areas of strength and weakness and performance level demonstrated for each of the 5 components.			
	descriptions.  • Explain evidence alignment to rubric.	Review, if any, reflections that the teacher submits & add in any additional comments as applicable.			
	Reflect upon the ratings as applicable to the expectations of the evaluator.	Document date & component ratings in PDE <sup>3</sup> .*			
	Document any concerns or additional information.				

#### **Rating Calculation for Working Portfolio**

During the Ending Conference, the evaluator assigns a performance level rating using agreed upon rubrics for each of the applicable components chosen for the WP. The individual component ratings are then quantified using the performance level scoring scale. The final WP rating is a number from zero to four that is produced by averaging the scores from all five component ratings. The final observation rating will be a number from zero to four that is produced by averaging the scores from all of the component level ratings (0=Unsatisfactory, 2=Basic, 3=Proficient, 4=Distinguished). Additional WP resources can be found on the HIDOE Intranet.

## **Student Growth & Learning Measures**

Student Success Plan (SSP) and School or System Improvement Objective (SSIO)



In order to show evidence of student learning, Student Success Plans (SSP) are thoughtfully selected outcomes or standards that will reflect the most important desired learning. The SSP should be specific to the course or subject and grade for the semester, quarter (for applicable secondary teachers), or year. Teachers will provide baseline data to establish initial student readiness, as well as the instructional strategies to be utilized. At the end of the term, teachers will provide assessment data that shows student growth, and reflect on their practice as it relates to student achievement. CTs (classroom teachers) are required to develop one complete, written SSP for approval and implementation during the year of their On-Cycle evaluation.

The School or System Improvement Objective (SSIO) is similar to an SSP and serves as an option for NCTs (non-classroom teachers) only, depending on the nature of their assignment. An NCT who works directly with students on acquiring new or improved learning should complete an SSP. An NCT who works toward school or system improvement(s) should complete an SSIO. The evaluator and teacher should collaborate to determine which is appropriate, an SSP or SSIO as it relates to the complex, school, and/or classroom needs. If an agreement cannot be reached, the evaluator will select the most appropriate focus.

The SSP/SSIO process should be integrated into existing efforts to analyze data, set goals, and implement formative instructional cycles. (e.g., if a group of teachers in the same department, course, or grade level can agree on a common SSP, or if the school develops a school-wide SSP, data team meetings can become a useful forum for analyzing progress towards the SSP and sharing teaching strategies that are successful in helping students demonstrate growth.)

#### **Special Considerations**

#### **Alternative Learning Settings**

Teachers working with students in an alternative learning setting, either on or off campus, may consider both the SSP and SSIO as options. The teacher and evaluator should work together to determine which is more appropriate but the evaluator will select the focus if an agreement cannot be reached.

#### **Mid-Year Assignment Changes**

If a teacher changes roles mid-year, the teacher and evaluator can work together on a new SSP/SSIO within appropriate approval deadlines.

#### **Preschool Teachers**

Teachers of preschool students should use SSPs instead of SSIOs.

#### **Teachers in Self-Contained Classrooms**

Teachers working with students with severe cognitive disabilities in a fully self-contained setting may have a small class with drastically different needs. Teachers and evaluators have the following additional options depending on the context of the class:

- ➤ Create different SSPs for each student; SSPs may integrate Individualized Education Program (IEP) goals and objectives
- Create a common learning goal such as: Students will apply knowledge and skills of verbal and nonverbal language to communicate effectively in various situations, one-to-one, in groups, and for a variety of purposes

#### The Components of an SSP

While there is no specific template for SSPs, the format must include:

- Standard(s) or desired learning
- Identified student population
- Assessments for baseline data
- Individual baseline analysis for students
- Instructional strategies
- Assessment and assessment tool to measure desired growth for the quarter, semester or year
- Reflection

#### SSP/SSIO Requirements

Schools should use existing documents that support teaching and learning and/or school or system improvements for the SSP/SSIO if the documentation addresses all components of the SSP/SSIO. Teachers and evaluators must agree on the format, rating rubric, and supporting documentation prior to or during the Beginning of Term Conference. If an agreement cannot be reached, the evaluator will determine the format and process by which the SSP/SSIO will be documented. Only approved SSPs/SSIOs shall be implemented, measured, and used in the evaluation. The following information highlights both processes.

P	Process, Requirements*& B *notates required act			
Prior to the Beginning of Term Conference	The purpose of the Beginning of Term Conference is to plan for an effective SSP implementation. The interval of instruction should be identified and the teacher should begin to plan out the components of the SSP. Evaluators and teachers should discuss meaningful ways to document and align the SSP to current schoolwide and classroom practices.			
	Teacher	Evaluator		
	Determine the priority content focus area based on student needs as evidenced by baseline data.	Clarify the SSP process and expectations with the teacher and set the Beginning of Term Conference date.		
	Submit SSP and supporting document(s) to the evaluator for review and feedback by the evaluator's deadline.*			
Beginning of Term	The purpose of the Beginning of Term Conference is for the evaluator to review the SSP (and any supporting document(s) with the teacher. Refer to pg. 29 for SSP Components and Requirements.			
Conference	Teacher	Evaluator		
	Share the SSP and any supporting document(s) with the evaluator*  • Explain the rationale why it was selected and how it addresses student needs.  Explain the outcome and how it is aligned to the assessment(s), the desired learning, and the instructional strategies.	Review the SSP to determine approval for implementation and provide feedback to the teacher if the SSP doesn't meet expectations.*  • Discuss the components of the SSP, the data used to determine student needs, the assessments, and the strategies that will be used to determine student growth.  Document conference date and approval into PDE <sup>3</sup> .*		

#### Process, Requirements\*& Best Practices for: SSP, Continued \*notates required actions The purpose of this phase is for the teacher to implement the SSP and for the evaluator to monitor and support as necessary. A Mid-Term Conference may be scheduled if the teacher or evaluator **Throughout** determines a need. the Term (Implementation, **Teacher** Evaluator Progress Monitoring, Mid-Implement the appropriate assessments & strategies of the approved Monitor and provide Term SSP, monitor progress and determine if adjustments are needed.\* support for the teacher as Conference) • Formative assessment data, such as conversations & student needed. work can provide insight into progress being made. • If requested, schedule a Mid-Term Conference If adjustments to SSP Assessment(s) are needed, request a Midand discuss ways to Term Conference with the evaluator. Factors include: adjust; document the ➤ New/exited students date and approval in > Extenuating circumstances that impact administration of $PDE^3.*$ Misalignment of assessment data and desired learning outcome(s) The purpose of this phase is to prepare for the End of Term Conference. Teachers should gather SSP implementation data and start organizing and analyzing it for their End of Term Conference. **Prior to End** of Term **Teacher Evaluator** Conference Collect, compile, analyze & submit assessment data and student Schedule End of Term (Compilation of growth information (as applicable to the evaluator's expectations).\* Conference and review Outcome) the SSP results from the teacher. Prepare to discuss the SSP result(s). The purpose of the End of Term Conference is for the teacher & evaluator to review the SSP evidence and assign a rating. **End of Term** Conference **Teacher Evaluator** Facilitate the discussion about the data, supporting Share the results of the SSP using the components outlined in the documents, and end results based on the SSP approved SSP.\* and Differentiated Rating Chart. Document the End of Term Conference date & assign rating in PDE<sup>3</sup>.\*

#### Process, Requirements\* & Best Practices for: SSIO \*notates required actions The purpose of this phase is to plan for an effective SSIO implementation. The interval should be Prior to the identified and the teacher should begin to plan out the four components of the SSIO. Evaluators **Beginning** and teachers should discuss meaningful ways to document and align the SSIO to current of Term schoolwide practices. Conference **Teacher Evaluator** Clarify the SSIO process and expectations with Determine the priority area for the school, the teacher and set the beginning conference complex, or office. date. Collect data or provide rationale on the importance of the Goal. Align data to Goal and determine Improvement Objective and strategies based on students' or organization's need as applicable. Submit SSIO and gather supporting documents for Beginning of Term Conference.\* The purpose of the Beginning of Term Conference is for the evaluator to review the SSIO with the teacher using the SSIO Criteria Sheet (see pg. 34) for the designated term or school year **Beginning** through a mutually agreed upon meeting. of Term Conference **Teacher Evaluator** (Approval Share the SSIO, and any supporting Review the SSIO to determine approval for Process) implementation and provide feedback to the documentation(s) with the evaluator and explain the rationale for Improvement teacher if the SSIO doesn't meet the Objective(s).\* expectations outlined in the criteria sheet (see pg. 34).\* Identify which rating rubric aligns to the • Discuss the rigor of the SSIO, the data that was used to determine needs, the outcome. aligned evidence/criteria and the strategies that will be used to get to the outcome. Identify which rating rubric aligns to the outcome. Document conference date and approval into

 $PDE^3.*$ 

Process, 1	Requirements* & Best Practices	for: SSIO, Continued					
	*notates required actions						
Throughout the Term (Implementation	monitor and support as necessary. A Mid-Term Conferevaluator determines a need. The SSIO Mid-Term Res	The purpose of this phase is for the teacher to implement the SSIO and for the evaluator to monitor and support as necessary. A Mid-Term Conference may be scheduled if the teacher or evaluator determines a need. The SSIO Mid-Term Reflection Sheet is optional unless the evaluator requires this as a matter of practice at the school or office.					
and Progress Monitoring)	Teacher	Evaluator					
	Implement the appropriate strategies of the approved SSIO, monitor progress, and determine if adjustments are needed.*  • Formative assessment data, such as conversations & evidence can provide insight into progress being made.  If adjustments to SSIO are warranted, request a midterm conference with the evaluator. Address the SSIO Mid-Term Reflection Sheet as applicable to the expectations set by the evaluator.  Factors include:  ▶ New job role/priority focus	Monitor and provide support for the teacher as needed.  • If requested, schedule a Mid-Term Conference and discuss ways to adjust; document the date and approval in PDE <sup>3</sup> .*					
	<ul> <li>Extenuating circumstances that impact administration of evidence</li> <li>Misalignment of data and Improvement Objective(s)</li> </ul>						
Prior to End of	The purpose of this phase is to prepare for the End of Term Conference. Teachers should gather SSIO implementation data and start organizing and analyzing it for their End of Term Conference.						
Term	Teacher	Evaluator					
Conference (Compilation of Outcome)	Collect, compile, analyze & submit assessment data and results of Improvement Objective(s) (as applicable to the evaluator's expectations).*	Schedule End of Term Conference and review the SSIO results from the teacher.					
	Prepare to discuss the SSIO result(s).						
End of Term	The purpose of the End of Term Conference is for the evidence and assign a rating. The SSIO Results and Reunless the evaluator requires this as a matter of practice.	eflection Tool or their alternate are optional,					
Conference	Teacher	Evaluator					
	Share the results of the SSIO using the evidence outlined in the approved SSIO, SSIO Criteria Sheet and Rating Rubric.*	Facilitate the discussion about the data, supporting documents, and end results based on the SSIO and Rating Rubric.					
	Reflect on outcomes and practice by addressing the SSIO Results and Reflection Tool as applicable to the expectations set by the evaluator.	Document the End of Term Conference date & assign rating in PDE <sup>3</sup> .*					

School or System Improvement Objective (SSIO) Criteria Sheet

Use the criteria to determine the quality and completeness of the SSIO. The SSIO has met

Use the criteria to determine the quality and completeness of the SSIO. The SSIO has met the development requirements if <u>all</u> boxes are checked.

Only an approved SSIO can be implemented.

Goal  What will be accomplished at the end of the interval based on identified needs?	Evidence and Success Criteria What evidence will be used to measure attainment of the goal?
<ul> <li>□ The statement thoroughly describes what will be accomplished by the end of the interval</li> <li>□ When applicable, standards listed are clearly aligned to the goal and the full text of each specific standard is provided</li> </ul>	<ul> <li>Explicit measures for data collection are used to monitor progress and adjust implementation strategies</li> <li>Scoring guides or rubrics provide clear criteria for measuring all areas of the goal</li> </ul>
Improvement Objective(s) What are the expected results by the end of the interval?	Implementation Strategies What strategies will I use to reach my goal?
<ul> <li>□ A starting point is established by relevant data source(s) and if there is no baseline data, information is provided to explain a starting point</li> <li>□ The Improvement Objective(s) are specific, measurable, attainable, relevant, and time-bound (SMART)</li> </ul>	☐ Strategies are appropriate, evidence based, and specifically address the goal

#### **Rating Calculation for SSPs and SSIOs**

During the End of Term Conference, the evaluator assigns a final rating for the SSP/SSIO based on the outcomes. An incomplete SSP/SSIO will result in a zero rating. Some possible reasons for an incomplete SSP/SSIO may include failure to revise the SSP/SSIO to meet acceptable indicators of quality, administer assessment(s), implement the SSP/SSIO, or collect appropriate documentation.

Teachers who have an incomplete SSP/SSIO due to an approved leave or a change in position during the school year which impedes their ability to complete all aspects of a SSP/SSIO will not receive a SSP/SSIO rating nor an overall final effectiveness rating.

## SSP Rating Rubrics

SSP rating rubrics are differentiated on the basis of HIDOE teaching experience and tenure status. Teachers should be rated using the applicable SSP Rubric below:

SSP Rubric #1: Emergency hire and Probationary semester 0-2 at start of school year					
4 (Highly Effective)	3 (Effective)	2 (Developing)	1 (Ineffective)		
76-100% of students showed growth over term/year	showed growth over showed growth over showed growth over students showed growth				

<b>SSP Rubric</b> #2: <i>Probationary semester 3+ at start of school year and Tenured teachers (*SY21-22 only)</i>				
4 (Highly Effective)	3 (Effective)	2 (Developing)	1 (Ineffective)	
76-100% of students showed growth over term/year	61-75% of students showed growth over term/year	50-60% of students showed growth over term/year	Less than 50% of students showed growth over term/year	

SSP Rubric #2 amonary semester 5+ at start of school year and Tenured teachers					
4 (Highly Effective)	crective)	2 (Developing)	1 (Ineffective)		
86-100% of students owed growth over term,	70-85% of students showed growth over term/year	showed grotterm/year	Less than 55% of students showed grown term/year		

## SSIO Rating Rubrics

SSIO rating rubrics are differentiated on the basis of situational context in order to most effectively facilitate the specific school or system improvement established for the school, complex or office.

4 (Highly Effective)	3 (Effective)	2 (Developing)	1 (Ineffective)
Met 90-100% of	Met 75-89% of Improvement Objective(s)	Met 60-74% of	Met less than 60% of
Improvement		Improvement	Improvement
Objective(s)		Objective(s)	Objective(s)

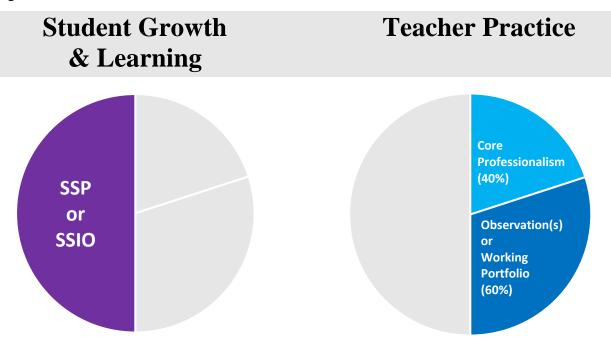
The following Rating Rubric should be used for evaluating results assessed by a NCT developed rubric as opposed to percentage based Improvement Objective(s).

4 (Highly Effective)	<b>3</b> (Effective)	2 (Developing)	1 (Ineffective)	
Exceeded the Improvement Objective(s) set in the rubric	Met the Improvement Objective(s) set in the rubric	Did not meet the Improvement Objective(s) as set in the rubric	Did not meet the Improvement Objective(s) as set in the rubric due to inadequate implementation	

## **Final Effectiveness Rating**

A teacher's final effectiveness rating is based on combined ratings from the measures of Student Growth as well as Teacher Practice.

The Student Growth and Learning rating is determined by the SSP/SSIO component rating. The Teacher Practice rating is determined by calculating the weighted average of the Core Professionalism (40%) and Observation(s)/Working Portfolio (60%) component ratings. The Student Growth and Learning rating and the Teacher Practice rating are then applied to the matrix below to determine the Final Effectiveness Rating.



#### **Student Growth and Learning**

Unsatisfactory 0-1	Marginal 2	Effective 3	Highly Effective 4		
Marginal	Effective	Effective	Highly Effective	Highly Effective 4	Te
Marginal	Effective	Effective	Effective	Effective 3	<b>Teacher</b>
Marginal	Marginal	Effective	Effective	Marginal 2	Practic
Unsatisfactory	Marginal	Marginal	Marginal	Unsatisfactory 0-1	Се

#### **Exceptions to the Teacher Practice Weights**

An exception to the weighted measures shall occur if a teacher earns an Unsatisfactory rating in either the Observation or CP components of Teacher Practice. If the overall observation rating is Unsatisfactory, the Teacher Practice rating shall be Unsatisfactory. If a teacher earns an Unsatisfactory CP rating, the overall Teacher Practice rating shall be Unsatisfactory. A final rating may be rendered in situations where only the SSP/SSIO and CP components exist and are justified by proper documentation.

Within PDE<sup>3</sup>, teachers will be able to see annual rating data, as well as historical data about their performance. No teacher shall be rated less than Effective without proper documentation.

**Impact of Final Rating on Employment Action(s)** 

pacc	impact of 1 mar Matring on 2 mproyment rection(b)					
Note: the	Note: there may be employment circumstances that may not be addressed below.					
TEACHER STATUS	FINAL SY 2020 – 2021 RATING	FINAL SY 2021 - 2022 RATING	EMPLOYMENT ACTION(S) ****			
Tenured	Effective/ Highly Effective	Effective/ Highly Effective	Continuation of employment			
Tenured	Marginal	Effective/ Highly Effective	Continuation of employment			
Tenured	Effective/ Highly Effective	Marginal	Continuation of employment			
Tenured	Marginal	Marginal	2021-2022 Rating deemed Unsatisfactory			
Tenured	Effective/ Highly Effective or Marginal	Unsatisfactory	Termination of Employment			
Non-Tenured *	Effective/ Highly Effective	Effective/ Highly Effective	Continuation of employment**			
Non-Tenured *	Effective	Marginal	Continuation of employment & extension of probation. **			
Non-Tenured *	Marginal	Marginal	Non-renewal of employment***			
Non-Tenured *	Effective/ Highly Effective or Marginal	Unsatisfactory	Non-renewal of employment***			

Tenured teachers with a final rating of Marginal may file for an Expedited Appeal Process.

<sup>\*</sup> In order to be probation complete a teacher must complete required semesters of probation and have effective or better ratings in the last two years of probation. The transition from non-tenured to tenured may change EES track for the subsequent school year.

<sup>\*\*</sup> Refer to Collective Bargaining Agreement, Article VIII. P

<sup>\*\*\*</sup> Refer to Collective Bargaining Agreement, Article VI. JJ

<sup>\*\*\*\*</sup> Refer to Collective Bargaining Agreement, Article XX.7

## **Appendix A: Key Terms**

#### Educator Effectiveness System (EES)

The evaluation system for BU05 members employed as teachers within the HIDOE.

#### Professional Development Educate, Empower, Excel (PDE<sup>3</sup>) (https://pde3.k12.hi.us)

PDE<sup>3</sup> is a platform for transparent documentation between teachers and evaluators for the EES, as well as a platform to search and record professional development opportunities. Employees need to log in with a secured username and password.

#### Roster Verification (RV) (https://rostersonline.k12.hi.us)

A process to record and validate instructional relationships between students and teachers. The online tool captures data from the Infinite Campus (IC) to help schools build rosters for teachers to verify. While the same online tool is used for Student Perception Survey and HGM, the two RV administrations are unique due to the type of information used by each metric. RV administrations involve:

- > school teams and administrators preparing the system,
- > classroom teachers verifying student roster data, and
- > school administrators approving the data at two points in a school year.

All CTs in grades 3-12 who are responsible for delivering instruction and assigning or collaborating in the assignment of grades or monitoring student progress will verify rosters during the designated Student Perception Survey RV window. Only teachers who are responsible for both providing and assessing direct instruction for math, ELA, Hawaiian Language Arts, and ELL, in grades 4-8 will verify rosters for SGP attribution purposes.

#### Schoolwide ELA MGP

The median of all SGPs achieved in ELA across a school.

#### Smarter Balanced Assessment (SBA)

The SBA is an assessment system developed by a state-led consortium (including Hawaii) to accurately measure student progress toward college and career readiness. SBA replaced the Hawaii State Assessment in the 2014-2015 school year.

#### Strive HI Performance System

Hawaii's school accountability and improvement system that was approved by the U.S. Department of Education in May 2013, and currently includes 14 common statewide measures.

#### Student Growth Percentile (SGP)

A rank from 1 to 99 relative to students with similar achievement histories.

#### Student Perception Survey

Surveys administered to students and treated as formal assessments capturing students' perceptions of their classroom experiences. Teachers are provided with feedback about how to improve their teaching practice.

#### Teacher ELA MGP

The median, or middle value, summarizing the growth performance of students linked to an individual teacher instructing grades 4-8 ELA classes.

#### Teacher Math MGP

The median, or middle value, summarizing the growth performance of students linked to an individual teacher instructing grades 4-8 math classes.

#### Teacher Median Growth Percentile (MGP)

The MGP summarizing the complete set of student growth scores, both ELA and math, linked to an individual teacher.

## **Appendix B: Supporting Resources**

#### Adjustments to the EES for SY 2021-2022 Memo\*

SY 2021-2022 Memo from the Superintendent summarizing the changes to EES for the current school year.

#### Complex Area Support Team

Each complex area will have at least one lead educator who will serve as the EES contact.

#### Educator Effectiveness System Summary of Conference (EES SOC)

The form to document conversation between the evaluator and teacher regarding EES issues. The document memorializes the events, conversations, and possible next steps to situations.

#### EES Help Desk

The EES Help Desk will provide callers with knowledge, awareness, and understanding of the EES components. In addition, the Help Desk documents caller feedback to improve overall EES training and implementation planning.

➤ Phone Number: 808-586-4072

➤ Hours of Operation: 8:00 A.M. - 3:00 P.M.

➤ Days: Monday-Friday, except state holidays and the winter break period

#### Expedited Appeals Process (EAP): <u>EAP Form</u> and <u>EAP Form Instructions</u>

A process for tenured teachers rated Marginal and is to be used instead of Step 1 and 2 of the grievance procedure.

#### **HIDOE Intranet**

The Intranet is an internal website for HIDOE staff. It includes a site devoted to the EES that connects users to the manual, orientation training video, component overviews, reference documents, FAQs, and other supporting materials. Employees need to log in with a secured username and password.

## Implementing the Framework for Teaching in Enhancing Professional Practice: An ASCD Action Tool

Charlotte Danielson and six members of the Danielson Group collaborated to create this book. It contains specific examples for each component and element of the Framework for Teaching, for proficient and distinguished levels of performance.

#### Talk About Teaching! Leading Professional Conversations

A book written by Charlotte Danielson to help school leaders understand the value of reflective, informal, professional conversations in promoting a positive environment of inquiry, support, and teacher development. Organized around the "big ideas" of successful teaching and ongoing teacher learning, it explores the unique interaction of power structures in schools.

# **Appendix C: EES SOC Form**

DOE OTM 500-006 Last Revised: 07/01/2019



#### EDUCATOR EFFECTIVENESS SYSTEM (EES) SUMMARY OF CONFERENCE

DEPARTMENT OF EDUCATION Office of Talent Management EES Section P.O. Box 2360, Honolulu, HI 96804

DATE:		MM/DD/Y	YYY			
TO:	Teacher Name:					
		Last	First	M.I.		
	Teacher School/Office:					
FROM:	Evaluator Name:					
	Evaluator Position:	Last	First	M.I.		
	Evaluator School/Office	 :				
	Evaluator Signature:					
SUBJEC	T	Summary of Con	ference Held on			
		Re:	M	M/DD/YYYY		
		(	Subject matter and/or Duty(ies	) Discussed)		
CONFED	ENICE DADTICIDANTS					
The follow	wing is my understanding	of what we discus	sed on(date of conference	at		
			(date of conference	e) (time of day)		
Part I:	State the specific EES m performance concerns; a		int(s), and indicators; subje	ct matter, deficiency	ies) discussed, and/or	
	periorinanes concerns, a	о прричина.				

Distribution: 1. Original - School/Office; 2. Copy 1 - Employee

(Page 1 of 2)

# **Appendix C cont.: EES SOC Form pg. 2**

**DOE OTM 500-006** 

Last Revised: 07/01/2019

rt II:	If applicable, state directive(s) or suggestions given,	follow-up activities, expectations, etc.
ш		in Part II above, may result in a less than proficient/effective asequent employment action, up to and including termination.
		, please do so in writing. You may also attach any additional comments ocument with any corrections, additions/deletions and/or comments by
	sonably determined)	
ate rea	* * *	
	ignature:	Date:

Distribution: 1. Original - School/Office; 2. Copy 1 - Employee

(Page 2 of 2)

# **Appendix D: Multi-Track Schools Implementation Timelines**

### **YELLOW Track Schools Implementation Timeline**

Evaluator or Implementation Deadline	Component	Implementation Notes
August		
8/18*	PDPDP (*Plan activities shall not begin until 9/28/21, unless there is mutual agreement between teacher and evaluator.)	<ul> <li>Evaluator-led PDPDP developed for</li> <li>Teachers who received a final effectiveness rating of less than Effective in the prior school year, or</li> <li>Teachers who are on extended probation</li> </ul>
September		
9/3 (or prior to starting EES evaluation)	Training	<ul> <li>SY2021-2022 EES Orientation Video Training for <u>ALL</u> <u>teachers</u>. Teachers informed of online EES Manual on the DOE public website (<u>hawaiipublicschools.org</u>)</li> <li>EES Overview Training for <u>teachers NEW to the EES</u>*</li> <li>Evaluators may start scheduling Beginning Conferences for components (Observation, CP, WP, IPDP as applicable)</li> <li>*Relative to teachers hired after the school year starts, training should be conducted as soon as possible.</li> </ul>
October		
10/8	1 <sup>st</sup> Sem. SSP/SSIO	<ul> <li>Evaluators approve 1<sup>st</sup> Sem. SSP/SSIO in PDE<sup>3</sup></li> <li>10/11-11/17: Teachers implement SSP/SSIO plan</li> <li>Secondary teachers who only teach quarter-long classes must collaborate with their evaluators to determine the following deadlines: approval, mid-term, data collection, and end-of-term rating</li> </ul>

10/29	<ul> <li>WP (for NCTs as applicable)</li> <li>CP</li> <li>IPDP</li> <li>1st Sem. SSP/SSIO</li> <li>Year-long SSP/SSIO</li> </ul>	<ul> <li>Beginning Conferences completed</li> <li>Evaluators &amp; NCTs collaborate &amp; agree upon 5 components for WP</li> <li>Evaluators share CP expectations</li> <li>Teachers share IPDP with evaluators</li> <li>Evaluators approve mid-term 1<sup>st</sup> Sem. SSP/SSIO in PDE<sup>3</sup></li> <li>Evaluators approve Year-long SSP/SSIO in PDE<sup>3</sup></li> <li>11/1-4/29: Teachers implement SSP/SSIO plan</li> </ul>
November		
11/17	1 <sup>st</sup> Sem.     SSP/SSIO	Teachers end data collection/implementation of 1 <sup>st</sup> Sem.     SSP/SSIO
	• Observations	1st Sem. Observations completed
11/18-1/7	1 <sup>st</sup> Sem. SSP/SSIO	Evaluators conduct 1 <sup>st</sup> Sem. SSP/SSIO ending conferences
January		
1/7	<ul> <li>1<sup>st</sup> Sem. SSP/SSIO</li> <li>Observations</li> </ul>	<ul> <li>Evaluators finalize 1<sup>st</sup> Sem. SSP/SSIO End-of-term rating in PDE<sup>3</sup></li> <li>Evaluators finalize 1<sup>st</sup> Sem. Observations ratings in PDE<sup>3</sup></li> </ul>
1/14	<ul><li>Year-long SSP/SSIO</li><li>EES Track Movement</li></ul>	<ul> <li>Evaluators approve Mid-term Year-long SSP/SSIO in PDE<sup>3</sup></li> <li>Deadline for moving a teacher from Off-Cycle to On-Cycle for SY 2021-2022</li> </ul>
1/28	Student Perception Survey	Results for Student Perception Survey distributed Teachers review & reflect upon the results
February		
2/4	2 <sup>nd</sup> Sem. SSP/SSIO	Evaluators approve 2 <sup>nd</sup> Sem. SSP/SSIO in PDE <sup>3</sup> • 2/8-4/29: Teachers implement SSP/SSIO plan

March			
3/31	2 <sup>nd</sup> Sem. SSP/SSIO	Evaluators approve Mid-term 2 <sup>nd</sup> Sem. SSP/SSIO in PDE <sup>3</sup>	
April			
4/29	<ul> <li>2<sup>nd</sup> Sem. Obs.</li> <li>WP</li> <li>CP</li> <li>IPDP/PDPDP</li> <li>2<sup>nd</sup> Sem. or Yearlong SSP/SSIO</li> <li>Student         Perception Survey         &amp; HGM         Reflections</li> </ul>	<ul> <li>2<sup>nd</sup> sem. Observations completed</li> <li>Teachers stop data collection/implementation for WP, CP, IPDP/PDPDP, Year-long or 2<sup>nd</sup> Sem. SSP/SSIO         <ul> <li>Teachers should prepare for the final evaluation conference as applicable</li> </ul> </li> </ul>	
May			
5/2-5/20	<ul> <li>Observations/WP SSP/SSIO</li> <li>CP</li> <li>PDPDP</li> <li>Student Perception Survey &amp; HGM Reflections (as applicable)</li> </ul>	<ul> <li>Evaluators complete all ending conferences within this time frame; especially for teachers rated less than Effective.</li> <li>Evaluators finalize and lock all relevant components in PDE³, including the Summary Tab where evaluator &amp; teacher should e-sign and date to acknowledge the final effectiveness rating for SY 2021-2022.</li> <li>For teachers that receive a less than Effective final rating, the principal must review and discuss the final effectiveness rating no later than 5/20.</li> </ul>	
Note: Off Cycle Teachers finalize IPDP and Student Perception Survey & HGM reflections.			

## **RED Track Schools Implementation Timeline**

DDDDD (*DL.	
DDDDD (*DL	
DDDDD (*DL	
PDPDP (*Plan activities shall not begin until 9/28/21, unless there is mutual agreement between teacher and evaluator.)	<ul> <li>Evaluator-led PDPDP developed for</li> <li>Teachers who received a final effectiveness rating of less than Effective in the prior school year, or</li> <li>Teachers who are on extended probation</li> </ul>
Training	<ul> <li>SY2021-2022 EES Orientation Video Training for <u>ALL</u> <u>teachers</u>. Teachers informed of online EES Manual on the DOE public website (<u>hawaiipublicschools.org</u>)</li> <li>EES Overview Training for <u>teachers NEW to the EES</u>*</li> <li>Evaluators may start scheduling Beginning Conferences for components (Observation, CP, WP, IPDP as applicable)</li> <li>*Relative to teachers hired after the school year starts, training should be conducted as soon as possible.</li> </ul>
1 <sup>st</sup> Sem. SSP/SSIO	<ul> <li>Evaluators approve 1<sup>st</sup> Sem. SSP/SSIO in PDE<sup>3</sup></li> <li>10/11-12/10: Teachers implement SSP/SSIO</li> <li>Secondary teachers who only teach quarter-long classes must collaborate with their evaluators to determine the following deadlines: approval, mid-term, data collection, and end-of-term rating</li> </ul>
<ul> <li>WP (for NCTs as applicable)</li> <li>CP</li> <li>IPDP</li> <li>1<sup>st</sup> Sem. SSP/SSIO</li> <li>Year-long</li> </ul>	<ul> <li>Beginning Conferences completed</li> <li>Evaluators &amp; NCTs collaborate &amp; agree upon 5 components for WP</li> <li>Evaluators share CP expectations</li> <li>Teachers share IPDP with evaluators</li> <li>Evaluators approve mid-term 1<sup>st</sup> Sem. SSP/SSIO in PDE<sup>3</sup></li> <li>Evaluators approve Year-long SSP/SSIO in PDE<sup>3</sup></li> <li>11/8-5/27: Teachers implement SSP/SSIO plan</li> </ul>
	agreement between teacher and evaluator.)  Training  1st Sem. SSP/SSIO  WP (for NCTs as applicable) CP IPDP 1st Sem. SSP/SSIO

December		
12/10	1 <sup>st</sup> Sem.     SSP/SSIO	Teachers end data collection/implementation of 1 <sup>st</sup> Sem. SSP/SSIO
	• Observations	1 <sup>st</sup> Sem. observations completed
12/13-1/7	1 <sup>st</sup> Sem. SSP/SSIO	Evaluators conduct 1 <sup>st</sup> Sem. SSP/SSIO ending conferences
January		
1/7	1 <sup>st</sup> Sem.     SSP/SSIO	Evaluators finalize 1 <sup>st</sup> Sem. SSP/SSIO End-of-term rating in PDE <sup>3</sup>
	• Observations	• Evaluators finalize 1 <sup>st</sup> Sem. Observations ratings in PDE <sup>3</sup>
1/14	Year-long SSP/SSIO	Evaluators approve Mid-term Year-long SSP/SSIO in PDE <sup>3</sup>
1/21	EES Track Movement	Deadline for moving a teacher from Off-Cycle to On-Cycle for SY 2021-2022
1/28	Student Perception Survey	Results for Student Perception Survey distributed Teachers review & reflect upon the results
February		
2/25	2 <sup>nd</sup> Sem. SSP/SSIO	Evaluators approve 2 <sup>nd</sup> Sem. SSP/SSIO in PDE <sup>3</sup> • 2/28-5/27: Teachers implement SSP/SSIO plan
April		
4/1	2 <sup>nd</sup> Sem. SSP/SSIO	Evaluators approve Mid-term 2 <sup>nd</sup> Sem. SSP/SSIO in PDE <sup>3</sup>

May		
5/27	<ul> <li>2<sup>nd</sup> Sem. Obs.</li> <li>WP</li> <li>CP</li> <li>IPDP/PDPDP</li> <li>2<sup>nd</sup> Sem. or Yearlong SSP/SSIO</li> <li>Student Perception Survey &amp; HGM Reflections</li> </ul>	<ul> <li>2<sup>nd</sup> Sem. Observations completed</li> <li>Teachers stop data collection/implementation for WP, CP, IPDP/PDPDP, Year-long or 2<sup>nd</sup> Sem. SSP/SSIO         <ul> <li>Teachers should prepare for the final evaluation conference as applicable</li> </ul> </li> </ul>
5/31-6/17	<ul> <li>Observations/WP</li> <li>SSP/SSIO</li> <li>CP</li> <li>PDPDP</li> <li>Student Perception Survey &amp; HGM Reflections (as applicable)</li> </ul>	Evaluators complete all ending conferences within this time frame; especially for teachers rated less than Effective.     Evaluators finalize and lock all relevant components in PDE³, including the Summary Tab where evaluator & teacher should e-sign and date to acknowledge the final effectiveness rating for SY 2021-2022     For teachers that receive a less than Effective final rating, the principal must review and discuss the final effectiveness rating no later than 6/17.

Note: Off Cycle Teachers finalize IPDP and Student Perception Survey & HGM reflections.

## **GREEN Track Schools Implementation Timeline**

Evaluator	Component	Implementation Notes
or Implementation Deadline		
September		
9/15*	PDPDP (*Plan activities shall not begin until 10/18/21, unless there is mutual agreement between teacher and evaluator.)	<ul> <li>Evaluator-led PDPDP developed for</li> <li>Teachers who received a final effectiveness rating of less than Effective in the prior school year, or</li> <li>Teachers who are on extended probation</li> </ul>
9/27 (or prior to starting EES evaluation)	Training	<ul> <li>SY2021-2022 EES Orientation Video Training for <u>ALL</u> <u>teachers</u>. Teachers informed of online EES Manual on the DOE public website (<u>hawaiipublicschools.org</u>)</li> <li>EES Overview Training for <u>teachers NEW to the EES</u>*</li> <li>Evaluators may start scheduling Beginning Conferences for components (Observation, CP, WP, IPDP as applicable)</li> <li>*Relative to teachers hired after the school year starts, training should be conducted as soon as possible.</li> </ul>
October		
10/29	1 <sup>st</sup> Sem. SSP/SSIO	<ul> <li>Evaluators approve 1<sup>st</sup> Sem. SSP/SSIO in PDE<sup>3</sup></li> <li>11/1-12/10: Teachers implement SSP/SSIO</li> <li>Secondary teachers who only teach quarter-long classes must collaborate with their evaluators to determine the following deadlines: approval, mid-term, data collection, and end-of-term rating</li> </ul>
November		
11/19	<ul> <li>WP (for NCTs as applicable)</li> <li>CP</li> <li>IPDP</li> <li>1<sup>st</sup> Sem. SSP/SSIO</li> </ul>	<ul> <li>Beginning Conferences completed</li> <li>Evaluators &amp; NCTs collaborate &amp; agree upon 5 components for WP</li> <li>Evaluators share CP expectations</li> <li>Teachers share IPDP with evaluators</li> <li>Evaluators approve mid-term 1<sup>st</sup> Sem. SSP/SSIO in PDE<sup>3</sup></li> </ul>
	Year-long     SSP/SSIO	Evaluators approve Year-long SSP/SSIO in PDE <sup>3</sup> 11/22-5/27: Teachers implement SSP/SSIO plan

December		
12/10	1 <sup>st</sup> Sem.     SSP/SSIO	Teachers end data collection/implementation of 1st sem.     SSP/SSIO
	• Observations	• 1 <sup>st</sup> Sem. Observations completed
12/13-1/28	1 <sup>st</sup> Sem. SSP/SSIO	Evaluators conduct 1 <sup>st</sup> Sem. SSP/SSIO ending conferences
January		
1/28	1 <sup>st</sup> Sem.     SSP/SSIO	Evaluators finalize 1 <sup>st</sup> Sem. SSP/SSIO End-of-term rating in PDE <sup>3</sup>
	• Observations	• Evaluators finalize 1 <sup>st</sup> Sem. Observations ratings in PDE <sup>3</sup>
1/28	Student Perception	Results for Student Perception Survey distributed
	Survey	Teachers review & reflect upon the results
February		
2/4	Year-long SSP/SSIO	Evaluators approve Mid-term Year-long SSP/SSIO in PDE <sup>3</sup>
2/11	EES Track Movement	Deadline for moving a teacher from Off-Cycle to On-Cycle for SY 2021-2022
2/25	2 <sup>nd</sup> Sem.	Evaluators approve 2 <sup>nd</sup> Sem. SSP/SSIO in PDE <sup>3</sup>
	SSP/SSIO	• 2/28-5/27: Teachers implement SSP/SSIO plan
March		
3/30	2 <sup>nd</sup> Sem. SSP/SSIO	Evaluators approve Mid-term 2 <sup>nd</sup> Sem. SSP/SSIO in PDE <sup>3</sup>

May		
5/27	<ul> <li>2<sup>nd</sup> Sem. Obs.</li> <li>WP</li> <li>CP</li> <li>IPDP/PDPDP</li> <li>2<sup>nd</sup> Sem. or Yearlong SSP/SSIO</li> <li>Student Perception Survey &amp; HGM Reflections</li> </ul>	<ul> <li>2<sup>nd</sup> Sem. Observations completed</li> <li>Teachers stop data collection/implementation for WP, CP, IPDP/PDPDP, Year-long or 2<sup>nd</sup> Sem. SSP/SSIO         <ul> <li>Teachers should prepare for the final evaluation conference as applicable</li> </ul> </li> </ul>
5/31-6/17	<ul> <li>Observations/WP</li> <li>SSP/SSIO</li> <li>CP</li> <li>PDPDP</li> <li>Student Perception Survey &amp; HGM Reflections (as applicable)</li> </ul>	<ul> <li>Evaluators complete all ending conferences within this time frame; especially for teachers rated less than Effective.</li> <li>Evaluators finalize and lock all relevant components in PDE³, including the Summary Tab where evaluator &amp; teacher should e-sign and date to acknowledge the final effectiveness rating for SY 2021-2022.</li> <li>For teachers that receive a less than Effective final rating, the principal must review and discuss the final effectiveness rating no later than 6/17.</li> </ul>
Note: Off Cycle T	eachers finalize IPDP an	d Student Perception Survey & HGM reflections.

## **BLUE Track Schools Implementation Timelines**

Evaluator or Implementation Deadline	Component	Implementation Notes
September		
9/9*  9/27 (or prior to starting EES evaluation)	PDPDP (*Plan activities shall not begin until 9/28/21, unless there is mutual agreement between teacher and evaluator.)  Training	<ul> <li>Evaluator-led PDPDP developed for</li> <li>Teachers who received a final effectiveness rating of less than Effective in the prior school year, or</li> <li>Teachers who are on extended probation</li> <li>SY2021-2022 EES Orientation Video Training for <u>ALL</u> <u>teachers</u>. Teachers informed of online EES Manual on the DOE public website (<u>hawaiipublicschools.org</u>)</li> <li>EES Overview Training for <u>teachers NEW to the EES</u>*</li> <li>Evaluators may start scheduling Beginning Conferences for components (Observation, CP, WP, IPDP as applicable)</li> <li>*Relative to teachers hired after the school year starts, training should be conducted as soon as possible.</li> </ul>
October		
10/8	1 <sup>st</sup> Sem. SSP/SSIO	<ul> <li>Evaluators approve 1<sup>st</sup> Sem. SSP/SSIO in PDE<sup>3</sup></li> <li>10/11-12/10: Teachers implement SSP/SSIO</li> <li>Secondary teachers who only teach quarter-long classes must collaborate with their evaluators to determine the following deadlines: approval, mid-term, data collection, and end-of-term rating</li> </ul>

10/22	<ul> <li>WP (for NCTs as applicable)</li> <li>CP</li> <li>IPDP</li> <li>1<sup>st</sup> Sem. SSP/SSIO</li> <li>Year-long SSP/SSIO</li> </ul>	<ul> <li>Beginning Conferences completed</li> <li>Evaluators &amp; NCTs collaborate &amp; agree upon 5 components for WP</li> <li>Evaluators share CP expectations</li> <li>Teachers share IPDP with evaluators</li> <li>Evaluators approve mid-term 1<sup>st</sup> Sem. SSP/SSIO in PDE<sup>3</sup></li> <li>Evaluators approve Year-long SSP/SSIO in PDE<sup>3</sup></li> <li>10/25-5/6: Teachers implement SSP/SSIO plan</li> </ul>
December		
12/10	<ul> <li>1<sup>st</sup> Sem. SSP/SSIO</li> <li>Observations</li> </ul>	<ul> <li>Teachers end data collection/implementation of 1<sup>st</sup> Sem. SSP/SSIO</li> <li>1<sup>st</sup> Sem. Observations completed</li> </ul>
12/13-1/7	1 <sup>st</sup> Sem. • SSP/SSIO	Evaluators conduct 1 <sup>st</sup> Sem. SSP/SSIO ending conferences
January		
1/7	1 <sup>st</sup> Sem. SSP/SSIO     Observations	<ul> <li>Evaluators finalize 1<sup>st</sup> Sem. SSP/SSIO End-of-term rating in PDE<sup>3</sup></li> <li>Evaluators finalize 1<sup>st</sup> Sem. Observations ratings in PDE<sup>3</sup></li> </ul>
1/14	Year-long SSP/SSIO	Evaluators approve Mid-term Year-long SSP/SSIO in PDE <sup>3</sup>
1/21	EES Track Movement	Deadline for moving a teacher from Off-Cycle to On-Cycle for SY 2021-2022
1/28	Student Perception Survey	Results for Student Perception Survey distributed Teachers review & reflect upon the results
February		
2/4	2 <sup>nd</sup> Sem. SSP/SSIO	Evaluators approve 2 <sup>nd</sup> Sem. SSP/SSIO in PDE <sup>3</sup> 2/8-5/6: Teachers implement SSP/SSIO plan

April		
4/1	• 2 <sup>nd</sup> Sem. SSP/SSIO	Evaluators approve mid-term 2 <sup>nd</sup> Sem. SSP/SSIO in PDE <sup>3</sup>
May		
5/6	<ul> <li>2<sup>nd</sup> Sem. Obs.</li> <li>WP</li> <li>CP</li> <li>IPDP/PDPDP</li> <li>2<sup>nd</sup> Sem. or Year - long SSP/SSIO</li> <li>Student         Perception Survey         &amp; HGM         Reflections     </li> </ul>	<ul> <li>2<sup>nd</sup> Sem. Observations completed</li> <li>Teachers stop data collection/implementation for WP, CP, IPDP/PDPDP, Year-long or 2<sup>nd</sup> Sem. SSP/SSIO</li> <li>Teachers should prepare for the final evaluation conference as applicable</li> </ul>
5/9-6/17	<ul> <li>Observations/WP</li> <li>SSP/SSIO</li> <li>CP</li> <li>PDPDP</li> <li>Student Perception Survey &amp; HGM Reflections (as applicable)</li> </ul>	<ul> <li>Evaluators complete all ending conferences within this time frame; especially for teachers rated less than Effective.         <ul> <li>Evaluators finalize and lock all relevant components in PDE³, including the Summary Tab where evaluator &amp; teacher should e-sign and date to acknowledge the final effectiveness rating for SY 2021-2022.</li> <li>For teachers that receive a less than Effective final rating, the principal must review and discuss the final effectiveness rating no later than 6/17.</li> </ul> </li> </ul>
Note: Off Cycle To	nachars finaliza IDDD on	ad Student Perception Survey & HGM reflections.

Note: **Off Cycle Teachers** finalize IPDP and Student Perception Survey & HGM reflections.