
# Brevard Public School New Teacher Induction Program Guidebook for Administrators & Mentors 2022-2023



Supporting documents can be found under New Teacher Induction Forms at:

https://www.brevardschools.org/Page/7999

## **New Teacher Induction**

The Institute for Education Sciences, the U.S. Department of Education's statistical wing, conducted a longitudinal study between 2007 and 2012 to determine teacher attrition, retention, and mobility. Starting with the cohort of 2007-08, the study found that 17% of those teachers starting in the 2008 school year had already left the profession. The Center for American Progress report categorized the "why" of teacher retention rates and at the top of the list was mentorship. 86% of those teachers remaining in the profession were mentored within their first year of teaching. Mentors were sighted as providing the most value to new teachers, more than any other form of assistance. Our goal in the Department of Professional Learning and Development is to provide support for our school-based mentoring programs through a network of collaboration, training, and providing of resources. By providing this support, our schools will be able to build school-based mentoring programs designed to meet the needs of the teachers, and in turn, the students in their school and community. Our new framework will allow mentors the ability to work with new teachers using their unique strengths, while still having a structure to guide their work.

## **Defining a "Teacher" for the New Teacher Induction Program**

A teacher is defined as someone working in a PreK-12 setting with students. This includes our Speech and Language Pathologists, School Counselors, and School Based Social Workers.

## **Type of Mentees and Mentors**

Collectively, we reviewed a significant amount of feedback from mentees, mentors, and administrators during the 2022-2023 school year. Using this data, the New Teacher Induction Program has been revised to address barriers highlighted in the survey data.

**TEMPORARY CERTIFICATE TEACHERS**- Instructional personnel brand new to the teaching profession and have non-education-based degrees or need to complete state required testing. They have some unique requirements based on Florida Statute Section 1012.56(8)

**PROFESSIONAL CERTIFICATE TEACHERS**-Instructional personnel new to the profession but coming from a university program with a professional certificate. These individuals have a specific set of requirements based on their professional certificate status.

**PROFESSIONAL CERTIFICATE WITH MORE THAN 3 YEARS EXPERIENCE**-Teachers in their first year in Brevard, but going into their third year of teaching, or beyond, coming from another district or state and currently hold a professional certificate in the state of Florida. These teachers will not complete induction activities, unless deemed necessary by the administrator. These teachers, however, will still adhere to the district guidelines for IPPAS as a teacher new to our county.

#### **Identifying Mentees**

Please refer to the instructions on running your Z703 reports. These reports will identify ALL teachers new to BPS in both their first or second year with the district. It will be the responsibility of the school to determine those teachers who will not participate in the induction activities based on their certificate type and years of experience.

## **Assigning Mentors**

All **TEMPORARY CERTIFIED** teachers are REQUIRED to have a CET trained school based mentor, per state statute 1012.56(8)(a)3.a.,F.S. Teachers on a temporary certificate will **ALWAYS participate in the full two year induction program.** Teachers on a professional certificate may be mentored by teachers trained in peer coaching or CET. The school's lead mentor teacher will be responsible for making sure all school-based mentors are trained on using the forms, as well as on the process of the induction program. A list is provided on the induction site for all individuals in your building who are CET trained. The administrator and lead mentor will determine the best placement of mentors by looking at factors such as shared grade level or shared content expertise and a desire to nurture new teacher talent. You may also use factors such as similar interests and proximity in the building. Some schools have moved toward a team approach to mentoring, assigning more than one person to work with the new teacher. This can be done based on proximity, common content, etc.

## **Mentoring and requirement exceptions**

Retired teachers coming back into Brevard Public Schools are exempt from the induction program. In addition, NJROTC instructors are exempt, however, best practice would include providing these instructors with a point of contact at the school who can guide them through their instructional practices and school based information.

#### **Experienced Teachers and Mentoring**

Professional certificate teachers coming into Brevard Public Schools with three or more years of experience do not require mentorship. The assistant principal or principal can offer the teacher a non-participation agreement. Under this agreement, the teacher knows he or she will not be participating in induction activities. As a best practice, schools are encouraged to provide the teacher with a "buddy teacher" capable of assisting them while they learn the policies and procedures of BPS and the school. This buddy teacher is not required to have any specialized training. If at any time, the administrator feels they need the support of the induction program, they will follow the regular procedures for induction. Non-participating teachers will still be listed on the induction roster but marked accordingly to reflect not participating.

## **Mentoring Supplements**

Page 70 of the <u>2020-2021</u> teacher contract states the statutory supplement of \$165.00 for mentor teachers and peer coaches. If you are able, the lead mentor teacher does not need to have mentees directly assigned because they are supporting all new teachers and mentors in the building, which meets contract language. However, it will be a school-based decision based on the number of new teachers you must support at your school site. There will be cases where a lead mentor will also need to serve as a school-based mentor and have mentees assigned. All school-based mentors (CET trained) must have a minimum of one mentee assigned to receive the supplement. Supplements will continue to be paid based on the information provided on the Supplement Request, and the information will be matched to the current induction roster. The affidavit and mentor logs must be kept at the school for 5-years. These documents will also be sent to the Department of Professional Learning and Development by your lead mentor teacher for all mentees on your administrative checklist. If you are assigning someone trained in Peer Coaching as a mentor to your professional certificate teachers, please list them as a peer coach on the supplement form.

#### Requirements for Teacher Induction and online Professional Development

The requirements for induction include meetings between mentees and mentors, mentee/mentor

observations, formal observation by administration, and professional development activities. New Teacher Academy is the preferred PD activity for Year 1 mentees. Year 2 may be job specific PD for those on a professional teaching certificate, and for those on a temporary certificate they should be pursuing their PD through our Professional Development Certification Program.

## **IPPAS** and Evaluation for New Teachers

One of the requirements for new teacher induction is for teachers to be evaluated both informally and formally. School based mentors assist in the process of providing formative, non-evaluative feedback to the teacher. Administrators provide both formative and summative feedback throughout the evaluation cycle. As part of induction, teachers will continue to be evaluated based on the requirements of the teaching contract and the IPPAS Handbook for 2021-2022. All evaluations must be conducted based on the teacher's entry into Brevard Public Schools. There is no amendment or changes to the evaluation process.

#### 1. Formal Observations:

- a. Formative in nature
- b.Two minimum for teachers with less than a year of experience with BPS; One for teachers who have completed one or more years of experience in Brevard Public Schools
- c.Time frame for the observation provided to the teacher
- d. Preconference required, documentation of dialogue occurs in the meeting
- e.Full lesson segment (minimum of 20 minutes)
- f.Post conference with scored feedback on elements observed required within 10 school days g.Scored feedback serves as evidence for midterm, interim and/or formal evaluation of professional practice

#### 2. Informal Observations:

- a. Formative in nature
- b.Minimum of 1 for all teachers by administrator
- c.Scored feedback on element(s) observed provided within 5 school days, electronically or face-to-face d.Scored feedback serves as evidence for midterm, interim and/or formal evaluation of professional practice
- e.Additional 1 required for teachers with less than a year of experience with BPS, by peer or administrator, with written feedback

#### 3. Midterm Evaluation of Professional Practice:

- a. Formative in nature
- b. 2 required during first semester for teachers with less than a year of experience with BPS
- c. Includes teacher's self-reflection
- d.Includes at least one formal observation (see steps in # 1)
- e.Requires evaluation of all 5 IPPAS dimensions

## 4. Interim Evaluation of Professional Practice:

a. Completed for any teacher with whom an administrator has a performance concern

- b. Includes teacher's self-reflection
- c. Includes at least one formal observation (see steps in #1)
- d.Requires evaluation of all 5 IPPAS dimensions
- e.PDAP's will be developed with the teacher, implemented by the teacher and the administrator, and monitored by the administrator for each dimension if dimensions 1 3 are scored at 6.5 or below or, dimensions 4 and 5 are scored at 6.0 or below
- f.Administrators will identify no more than 2 dimensions at a time for focused effort during a 2-4week improvement cycle
- g.PDAP's may be continued or added at the conclusion of the improvement cycle if additional growth is needed

## 5. Annual Evaluation of Professional Practice (63 points):

- a.Summative in nature, mastery-based
- b. Required annually for all teachers in the spring
- c.Includes teacher's self-reflection
- d.Requires evaluation of all 5 IPPAS dimensions
- e.Evidence will not be required for indicators or dimensions on which the administrator's score and the teacher's self-reflection score are equivalent or on indicators or dimensions that have been previously documented through the observation process
- f.All evidence remains at the school

#### 6. Summative Part 1:

a.67 points

b.Includes Annual Evaluation of Professional Practice (63 points) and Collaborative/Mutual Accountability Score (4 points)

c.Original is signed in the spring of the current school year by teacher and administrator and submitted to the District

## 7. Summative Part 2:

a. Totals 100 points

b.Includes Summative Part 1 (2/3) and Student Achievement Scores (1/3)

c.Original is signed in the fall of the next school year by teacher & administrator and submitted to the District

## **Short Term Evaluations and Participation cut off**

Teachers on a short-term contract with a temporary certificate, replacing a regular contract teacher for more than 20 days but less than 99, should participate in induction. For short term contract teachers, it is best practice to assign them a mentor and provide the most support possible. Teachers who complete, at minimum, a full semester of teaching will be given credit for one year of induction.

# **FORMS**

The documents on the following pages are to be used throughout the induction program. Unless otherwise specified, all documents will remain at the school site. The administrative contact should retain a copy of the affidavits, induction agreements, and mentoring logs for each mentee. The originals should be sent to the induction contact at ESF to be kept on file for 5-years.

- Instructions for finding new hires Instructions for running reports on Panel Z703 in AS400
- **Induction Agreement Form** All parties participating in the program will sign the collective commitments
- Affidavits for Classroom and School Counselor/Social Workers
- Non-participation Agreement Form
- **Induction Requirements 2022-2023** Chart outlining the requirements for each role in the induction
- Accomplished Practices/Minimum Competencies Documentation Form This will be sent at the end of Year 2 for teachers on a TEMPORARY CERTIFICATE ONLY.
- **2022-2023 Induction Roster** The Induction Roster is on the SharePoint Site. This is used to identify those in the induction program. It is to be completed and updated in September, December, again in February if there are changes, and in April.
- Responsibilities for Lead Mentors expectations for a lead mentor position
- Observation Forms To be used by the school-based mentor to guide the pre and post meetings, samples here, actual document located in NEW TEACHER INDUCTION FORMS\_ <a href="https://www.brevardschools.org/Page/7999">https://www.brevardschools.org/Page/7999</a>

## **DISTRICT INDUCTION CONTACTS**

Lead Mentor Contact	Lead Mentor Contact	Linda Buffum	Buffum.linda@brevardschools.org 633-1000 ext. 11262
New Teachers (Professional Certification) & School Based Mentors	New Teachers & School Based Mentors	Tracy Seibert	Seibert.tracy@brevardschools.org
Administrative Support & New Teachers (Temporary Certification)	Administrative Support	Lisa Stanley	Stanley.lisa@brevardschools.org 633-1000 ext. 11243
On-going mentor support (Newsletter)	On-going mentor support (Newsletter)	Bridget Reed	Reed.bridget@brevardschools.org
Questions regarding certification	Questions regarding certification	Dinah Kramer- Middle/High Sharon Doucett-Doran-Elem	Kramer.dinah@brevardschools.org 633-1000 ext. 11210 Doucett-doran.sharon@brevardschools.org 633-1000 ext. 11211

# Administrative Contacts for Induction How to find out who my new hires and new teachers are?

## seibert.tracy@brevardschools.org 633-1000 x11237

#### Go to AS 400

- 1. Sign in like you always do using your username and password
- 2. Type 2 for Crosspointe: Student and Business Systems
- 3. You will see the A001. System Sign-on with your school information

Type in by Panel: Z703

- 4. You will see 1 through 7 information pertaining to your school:
  - 1. Employees by Position
  - 2. Positions by Location
  - 3. Alpha- Teachers w/positions
  - 4. Teacher Profile Report
  - 5. Employee Birthday Lists
  - 6. New Teachers w/Cert info 2023 (Only teachers at your school who are new 2022-23 year)
  - 7. New Teachers w/Cert info 2022 (Only teachers at your school who are new 2021-22 year)
- 5. Type in either 6 for teachers new to your school for 2022-23 or 7 for new teachers last year 2021-22 who will be in their 2nd year of induction.
- 6. The computer will get your list ready, wait until the computer stops and the query stops running.
- 7. Enter F3 to exit this screen, will bring up Z 701 Administrator Business Menu

Type in Panel (at the top) PRT. For HR Reports

8. Your query report will appear: type 5 for display and 2= change for print

That is how you get the names of only your new teachers for that year. The #6 is for 2022-23 teachers-1st year in induction and #7 for new hires 2021-22, who will be in their 2nd year.

This should help you understand who is considered new hires. You will also get other great information, such as what certificate, when hired, subject area, etc.

\*To see all the information, you will need to look at the screen that displays the results and next to Control type in w+20 to move right for more spaces to read; Control w-20 to come back.

9. Add the information from this report to your induction roster (formerly administrative checklist)

## **Brevard Public School**

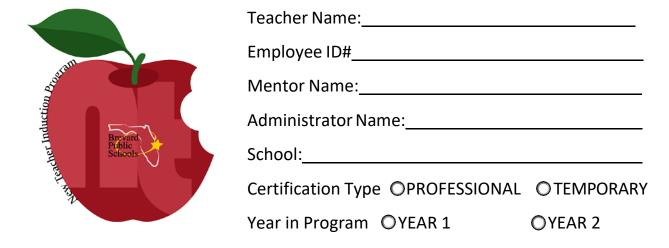
## **Induction Agreement Form**

Mentee Name: (Print)	Employee number:
School Name:	Employment Start Date:
Certificate Type: (Circle) Professional Temp	orary
Colle	ective Commitments
Building Level Administrator: (Print)	
Building Level Administrator Signature:	
possible, I will choose to pair them with the monitor my participants by meeting with my induction process once a semester. I will be and retaining those documents for 5-years. can observe a (HE) Highly Effective teaching	se a mentor teacher for my new teacher. When same grade level/subject certified mentor teacher. I will y lead mentor teacher and review their role in the eresponsible for collecting all school-level documents. I will be responsible for ensuring that my new teachering classroom and allow time for my mentors to visit ecklist of accomplished practices to the district at the on a temporary certificate.
Lead Mentor: (Print)	
Lead Mentor Signature:	
all induction participants and collecting an	y building-level administrator by tracking the progress of additional development.  I will work to provide monthly professional development.
School Based Mentor: (Print)	
School Based Mentor Signature:	
by my administrator. I will complete observe	ect support services to the mentee I have been assigned ations and work regularly with my mentee according to ete any necessary paperwork and provide assistance to paperwork for the induction program.
Mentee: (Print)	
Mentee Signature:	
	, I agree to work with my mentor teacher to continually

As a new teacher in Brevard Public Schools, I agree to work with my mentor teacher to continually improve my teaching practices and work to achieve positive student outcomes. I will be responsible for tracking my mentoring sessions and completing my classroom observations. I will complete my professional development requirements and maintain my required mentor log for later submission to my mentor at the end of the school year.

A copy of this form should be retained for a 5-years the building level.

## **New Teacher Induction Program Affidavit**



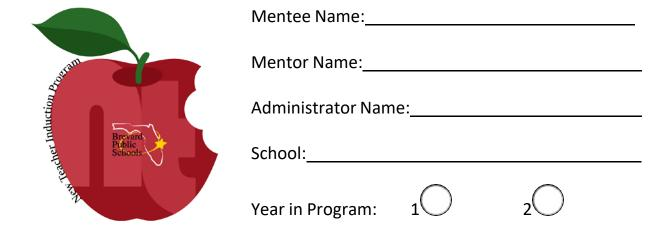
By signing this affidavit, you are confirming, to the best of your knowledge, the following:

- The mentor has observed the mentee (Yr. 1 twice, Yr. 2-once)
- The mentee has visited the classroom of a highly effective teacher, (Yr. 1 twice, Yr. 2- once)
- The mentor and mentee have met weekly/bi-monthly (TEMP CERT teachers are mentored Yr. 1-weekly, Yr. 2 twice a month), all others are twice a month both years. The mentoring log is attached to this document and sent to the district office by April 26, 2023.
- The mentee has attended New Teacher Academy or job specific PD totalinga minimum of 6 hours
- The teacher has been formally evaluated by administration

Signature of Induction Teacher:	
Signature of Mentor:	
Signature of Administrator:	
Date:	

Induction completion affidavit is due April 26, 2023, Attention: Tracy Seibert, Professional Learning & Development-ESF. KEEP A COPY OF THIS DOCUMENT FOR 5 YEARS IN YOUR SCHOOL FILES.

## Social Worker/School Counselor Program Affidavit



By signing this affidavit, you are confirming, to the best of your knowledge, the following:

- The mentor has observed the mentee, in their work environment a minimum of **one time this year**.
- The mentee has visited the classroom of a highly effective teacher, a minimum of **one time this year.**
- The mentor/district mentor and mentee have met, for an amount of time decided on by the mentee and mentor/district mentor. (15 minute minimum for a single meeting) *The mentoring log is attached to this document (Year 1 & 2, twice a month)*
- The mentee has completed 6 hours of New Teacher Academy or job specific PD
- The social worker/counselor has been formally evaluated by administration

Signature of Mentee:
Signature of Mentor:
Signature of Administrator:
Completed Date:

Induction completion affidavit is due April 26, 2023, Attention: Tracy Seibert, Professional Learning & Development-ESF. KEEP A COPY OF THIS DOCUMENT FOR 5 YEARS IN YOUR SCHOOL FILES.

# **Induction Requirements**

	Me	ntee	School based mentor	Lead Mentor	Administrator
Agreement	Sign ag	reement	Sign Agreement	Sign Agreement	Sign Agreement
Observations	Visit classrooms for observation of your school		Observation of mentee		3
	highly effect your s <b>Use Mentee</b>	or or another ive teacher in school  Observation	(additional may be arranged upon request of AP) Use Pre and Post Observation Tools	Administration may request your assistance with making arrangements for coverage	Work with your new teacher and mentor to secure coverage or designate your Lead Mentor to assist with arrangements
Year 1			fall and 1 spring		
Year 2	1 observation	- 1 fall			
Professional Development	TEMP CERT	PROF CERT	YEAR 1-Assist mentee in signing up for NTA		
(All Induction participants will attend New Teacher Academy Day 1)	Yr. 1-NTA & GK if needed, Classroom Management Yr. 2 Enter PDCP or take online College, if needed	New Teacher Academy and/or Job Specific PD	Course# 16443 in ProGOE This is a one-time event YEAR 2- Job Specific PD 6 hrs. per year	Share training opportunities/resources with Mentors and Mentees.	Part of Mid-Year and Final check
Mentoring Meetings	TEMP CERT	PROF CERT	Meet with mentee. Refer to possible		
	Yr. 1 - Weekly	Twice a	topics sheet or use topics naturally generated by inquiry.	Collect weekly mentoring logs from your school- based mentors and submit along with	Part of Mid-Year and Final check
	Yr. 2- Twice a month both collect log from mentee week of 4/24 and forward to your Lead Mentor	NTIP Affidavits and Agreements to district by <b>May 5</b> , <b>2023</b>			
Completion Paperwork Year 1 & Year 2	affidavit to s	g and sign school-based ntor	Sign affidavit and turn in mentee mentoring log to Lead Mentor	Submit affidavits, agreements and mentoring logs by <b>May 5</b> , <b>2023</b> to district	Complete a final review of mentees with your Lead Mentor and Sign affidavits
Induction Roster	Ν	/A	N/A	N/A	Due 9/16,12/9, 2/24 & 4/26

## Induction Requirements-SSW and School Counselors

	Ме	ntee	School based mentor	Lead Mentor	Administrator
Agreement	Sign ag	reement	Sign Agreement	Sign Agreement	Sign Agreement
Observations	Visit class observation based ment highly effect your Use Mentee	sroom for of your school for or another ive teacher in school Observation r SSW/SC	Observation of mentee (additional may be arranged upon request of AP) Use Mentor Observation Form SSW/SC	No coverage needed	May need to assist in finding a content mentor for the SSW/SC.
Year 1		- suggested fal	<u> </u>		
Year 2		- 1 fall or spring	VEAD 1 Assist magnets a		
Professional Development	TEMP CERT	PROF CERT	YEAR 1-Assist mentee in signing up for NTA Course# 16443	Share training opportunities/resources with Mentors and Mentees.	Part of Mid-Year and Final check
(All Induction participants will	Yr. 1-NTA & GK Practice	& in ProGOE	in ProGOE This is a one-time		
attend New Teacher Academy Day 1)	Yr. 2 Job specific PD	Academy and/or Job Specific PD	event YEAR 2- Job Specific PD 6 hrs. per year for mentee		
Mentoring Meetings	TEMP CERT	PROF CERT	Meet with mentee. Refer to possible		
	Year 1 & 2- twice a month	Year 1 & 2- twice a month	topics sheet or use topics naturally generated by inquiry. Collect log from mentee week of 4/24 and forward to your Lead Mentor	Collect weekly mentoring logs from your school-based mentors and submit along with NTIP Affidavits and Agreements to district by <b>May 5</b> , <b>2023</b>	Part of Mid-Year and Final check
Completion Paperwork Year 1 & Year 2	affidavit to s	g and sign school-based entor	Sign affidavit and turn in mentee mentoring log to Lead Mentor	Submit affidavits, agreements and mentoring logs by May 5, 2023 to district	Complete a final review of mentees with your Lead Mentor and Sign affidavits
Induction Roster	N	/A	N/A	N/A	Due 9/16,12/9, 2/24 & 4/26

## **Responsibilities for Lead Mentors - 2022-23**

Identify Mentors	Ensure mentors meet these minimum requirements:  • Completed Florida DOE Clinical Educator Training
with Administrator	Minimum of 3 years of successful teaching experience
With Administrator	Effective or Highly Effective on most recent evaluation
	Effective of Frighty Effective of Most recent evaluation
	Provide support for mentors through:
Provide Support	Monthly meetings
	<ul> <li>Follow-up on required new teacher observations and documentation to be sent to Professional Development Specialist for PDCP</li> </ul>
Monitor Mentors	With administrative support, ensure new teachers are consistently matched with mentors knowledgeable about:
	Subject matter/content standards
	School procedures and policies
	Classroom management
	Support mentors in:
Provide Professional	<ul> <li>Planning for new teacher site-based trainings</li> </ul>
Development	<ul> <li>Assisting with registration for the district New Teacher Academy</li> </ul>
	Sharing innovative resources and research
	Work with mentors to ensure mentoring processes are implemented:
Collaborate	Build relationships with your team
	Open your classroom for observations
	<ul> <li>Create a coaching culture by observing mentors and providing specific feedback</li> </ul>
	Discuss assessment data
	Schedule mentor team meetings (face to face or virtual)
	Monthly mentor chats will be facilitated on Microsoft Teams
Attend Monthly	Calendar of topics will be provided in August
Mentor Chats	The time will be 4:30pm – 5:00 pm
	Expectation is that you attend the chats
	Share resources and information with your mentors and new
	teachers
understand and agree	teachers to actively assume the responsibilities of the Lead Mentor role to ensure

Print Name\_\_\_\_\_\_School\_\_\_\_\_Date\_\_\_\_

## **Pre-Conference Checklist for Mentors**

Mentor Teacher:			Mentee:	
characters in a story. My lesson uses a think-alocharacter's growth across a text. My students w	ud proce ill consic ence fror	edure der th m tex	ex. Grade 3 ELA Standard -Key Ideas and Details: Desc e to model how to infer character traits and recogniz ne underlying reasons of why the character changed, et. Today is Day 1 which is the introduction of the ide ance comprehension and enjoy books.)	e a
IPPAS Dimension and Element to be addressed	: (Ex. Dir	mens	ion 3, Element 4)	
			lback is the mentee looking for? (Ex. The mentee has	
-			lback is the mentee looking for? (Ex. The mentee has	
expressed his or her concern that although lesso				
expressed his or her concern that although lesso				
expressed his or her concern that although lesson			pe well planned, students show signs of disengageme	
Data collection tool to be used: (check 1):  Classroom Performance Indicator			classroom Traffic	
Data collection tool to be used: (check 1):  Classroom Performance Indicator Selective Verbatim Verbal Flow			classroom Traffic At Task	
Data collection tool to be used: (check 1):  Classroom Performance Indicator Selective Verbatim Verbal Flow  Logistics:  Date and time of observation:	ons seem	n to k	classroom Traffic At Task	
Data collection tool to be used: (check 1):  Classroom Performance Indicator Selective Verbatim Verbal Flow  Logistics:  Date and time of observation: Date and time for post conference (after observation)	ation):_	1 to k	Classroom Traffic At Task Shadowing  Length of observation:	ent.)
Data collection tool to be used: (check 1):  Classroom Performance Indicator Selective Verbatim Verbal Flow  Logistics:  Date and time of observation: Date and time for post conference (after observation) I need a seating chart?	ation):	n to k	Classroom Traffic At Task Shadowing  Length of observation:  May I interact with your students?	ent.)
Data collection tool to be used: (check 1):  Classroom Performance Indicator Selective Verbatim Verbal Flow  Logistics:  Date and time of observation: Date and time for post conference (after observation)	ation):Y	n to k	Classroom Traffic At Task Shadowing  Length of observation:  May I interact with your students?  Would you like the lesson to be video or audio recorded?	ent.)

## **Mentor Teacher Post Conference Planning Guide**

Mentor Teacher:	Mentee:	
Date of observation:	Time of Day/Subject Area:	
Opening the meeting: Relationsh	ip building statement: (Ex. "So, how did your open house go last night?")	
	eements: (Ex. "During our pre-conference we agreed to look at Dimension 2, El pol, you would record the observation of that element.)	ement
consider maintaining (Ex. "I imme	n say to maintain or enhance a teacher's self-esteem and any behaviors he/she ediately noticed your positive energy when greeting your students. I feel strong s at the door and provide them with statements of acknowledgement.")	
-	cific details did I document on the performance indicators or CET data tools; doe. (Ex. Identifying patterns like calling on students only in the front row)	cument

The two elements of developing a relationship of trust is to remain non evaluative in your statements and keep all information confidential.

improvement. For example, you m	ay ask a teacher who is in survival n	her to provide his or her own ideas for node a directive question such as, "If your led it would have impacted immediate student
engagement?")	egiiiiiig of the lesson, now do you i	eerit would have impacted immediate student
Close of Meeting:		
What will you work on?	How will you get there?	How will you know you achieved it?
(Ex. "Thank you for your courage i	n sharing your classroom and lookin	mentee with positive affirmation of their practice g at how you can make improvement to your liked your bell work idea. I would love to use that

The two elements of developing a relationship of trust is to remain non evaluative in your statements and keep all information confidential.

Teacher Name:		
Date of observation: Mentor's Name:		
	Mentee-Post Conference Note	ac.
Dissersion and Floreaut absorbed		
Dimension and Element observed:		
Feedback from my mentor on beh	aviors to increase or decrease:	
Close of Meeting		
What will I work on?	How will I get there?	How will I know when I achieve it?
I'll be meeting with my mentor aga	ain on:	
to discuss the results of my work a		

## **Mentor Observation Reflection for School Counselor and School Social Workers**

Mentor:	Date:
Mentee being observed:	Time of Day:
During this observation/conversation I sa	aw evidence of:
<ul> <li>Discussion between small gro</li> <li>Organized and easily accessib</li> <li>Record keeping processes in p</li> <li>Posted schedules or activities</li> <li>Student engaged activities, ev</li> <li>A process is in place to identification school social worker/school coun</li> <li>Instruments used to assess st</li> <li>Student rapport/ or conversa</li> </ul>	vident from within the office and throughout conversations fy Impediments to Active Learning, identify student needs, and that the
How can I use what I learned toda	ay to assist my students in accessing services?
Resources or ideas I may be able	to implement in my own classroom:

Upon completion of the observation, please write a positive note or email to the school counselor or social worker and share any additional questions you may have regarding implementation or understanding of skills.

## **Mentee Peer Observation Reflection**

entee:	Date:			
acher being observed:	Time of Day/Subject:			
uring this observation I saw evidence of:				
<ul> <li>Standards and lesson objectives post</li> </ul>	·			
<ul><li>Expectations for activities and transitions being modeled, taught, and corrected</li><li>Materials used for activities stored and distributed for maximum efficiency</li></ul>				
<ul><li>Materials used for activities stored ar</li><li>Essential questions posted</li></ul>	nd distributed for maximum efficiency			
	as cooperative learning, inquiry-based learning			
	r order questioning techniques being utilized in different ways throughout the lesson			
	nersed in work that has clear meaning and immediate			
value	Tersea III Work that has creat meaning and immediate			
	iple means of checking for understanding			
_	eir learning through various activities and learning strategies			
One important skill I learned from this ob	oservation was:			
What connections can I make to my class	sroom from the observation I completed today?			
	_			
Resources or ideas I may be able to imple	ement in my own classroom:			
	_			

Upon completion of the observation, please write a positive note or email to the observed teacher and share any additional questions you may have regarding implementation or understanding of skills.

## **School Social Worker/School Counselor Peer Observation Reflection**

entee:	Date:
eacher being observed:	Time of Day/Subject:
uring this observation I saw evidence of:	
<ul> <li>Materials used for activities stored at Essential questions posted</li> <li>Engaging strategies being used, such Higher order questioning techniques</li> <li>Authentic engagement; students imvalue</li> <li>Formative assessments utilizing multiple</li> </ul>	itions being modeled, taught, and corrected and distributed for maximum efficiency  h as cooperative learning, inquiry-based learning is being utilized in different ways throughout the lesson immersed in work that has clear meaning and immediate  Itiple means of checking for understanding interest in the strategies in the strategies.
One important skill I learned from this o	observation was:
What connections can I make to my wo	rk from the observation I completed today?
Resources or ideas I may be able to use	to support my work with students and families:

Upon completion of the observation, please write a positive note or email to the observed teacher and share any additional questions you may have regarding implementation or understanding of skills.

# SEE New Teacher Induction website for actual logs

Mentee Na	me:			
Mentor Na	me:	2019-2020 SY		
Work Locat	ion:			
Week	Activity	Date of meeting	Time	Action Items
August				
September				
September				
October				
October				
November				
November				
December				
January				
January				
February				
February				
March				
March				
April				
April				
May				
	Possible Activities			Forms of Mentoring
	Lesson Plan Development			Face to Face
	Teacher Observation			Email
	Co-Teaching			Skype for business
	PD Reflection & Application			Microsoft Teams/Google
	Reflection			
	Follow up Discussions			
	Mentor Directed Topic (ex. Preparing for Open House)		Mentee Signature:	
	Mentee Inquiry Discussion		Mentor Signature:	



# **DISTRICT INDUCTION CONTACTS**

Lead Mentor Contact	Linda Buffum	Buffum.linda@brevardschools.org
		633-1000 ext. 11262
New Teachers (Professional Certification) &	Tracy Seibert	Seibert.tracy@brevardschools.org
School Based Mentors		633-1000 ext. 11237
Administrative Support &	Lisa Stanley	Stanley.lisa@brevardschools.org
New Teachers (Temporary Certification)		633-1000 ext. 11243
On-going mentor support	Bridget Reed	Reed.bridget@brevardschools.org
(Newsletter)		
Questions regarding certification	Dinah Kramer-Middle/High	Kramer.dinah@brevardschools.org
	Sharon Doucett-Doran-Elem	633-1000 ext. 11210
		Doucett-doran.sharon@brevardschools.org
		633-1000 ext. 11211