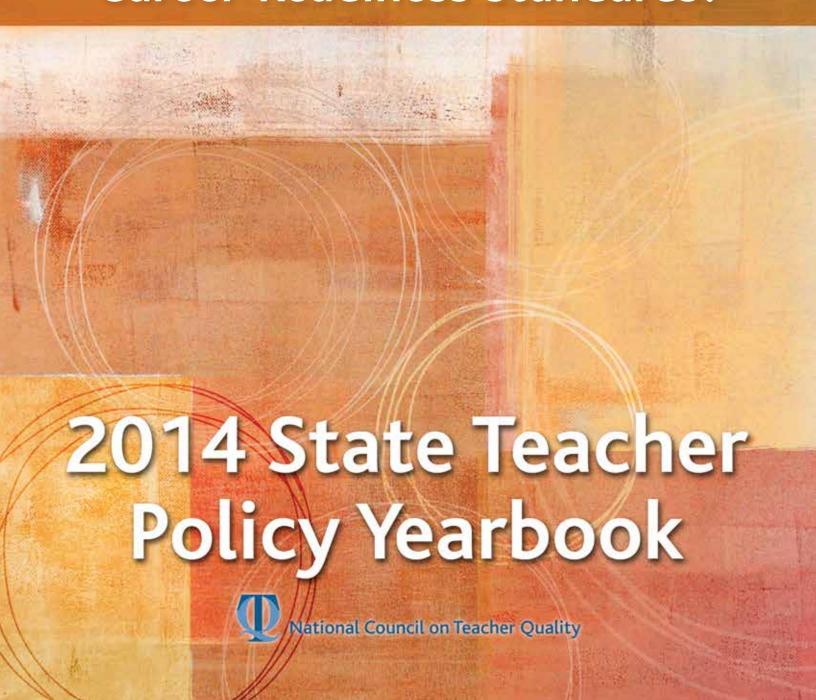
# Wyoming

Are New Teachers Being Prepared for College- and Career-Readiness Standards?



### Acknowledgments

### **STATES**

State education agencies remain our most important partners in this effort, and their gracious cooperation has helped to ensure the factual accuracy of the final product. Although this year's edition did not require the extensive review that comprehensive editions require, we still wanted to make sure that we captured all relevant policy changes and that states' perspectives were represented. Every state formally received a draft of the policy updates we identified in June 2014 as well as a draft of analyses and recommendations for the new indicators related to college- and career-readiness standards for comment and correction. States also received a final draft of their reports a month prior to release. All but two states responded to our inquiries. While states do not always agree with our recommendations, their willingness to engage in dialogue, explain their differing points of view and often acknowledge the imperfections of their teacher policies are important steps in moving forward.

#### **FUNDERS**

The primary funders for the 2014 Yearbook were:

- Bill and Melinda Gates Foundation
- Carnegie Corporation of New York
- Gleason Family Foundation
- J.A. and Kathryn Albertson Foundation
- The Joyce Foundation
- The Walton Family Foundation

The National Council on Teacher Quality does not accept any direct funding from the federal government.

#### **STAFF**

Sandi Jacobs, *Project Director*Kathryn M. Doherty, *Special Contributor*Kelli Lakis, *Lead Researcher*Phil Lasser and Lisa N. Staresina, *Researchers* 

Special thanks to Leigh Zimnisky and Justin Rakowski at Ironmark for their design of the 2014 *Yearbook*. Thanks also to Colleen Hale and Jeff Hale at EFA Solutions for the original *Yearbook* design and ongoing technical support.



### Teacher Preparation Policy Priorities for Wyoming

# Prepare all teachers to meet the instructional shifts of college- and career-readiness standards for students.

- Strengthen preparation requirements to ensure teacher candidates have the ability to address the use of informational texts as
  well as incorporate complex informational texts into classroom instruction.
   Priority for elementary, middle, secondary and special education teacher preparation.
- Through testing frameworks or teacher standards, include literacy skills and using text to build content knowledge in history/ social studies, science, technical subjects and the arts.
   Priority for elementary, middle, secondary and special education teacher preparation.
- Ensure teachers are prepared to intervene and support students who are struggling with reading.
   Priority for elementary, middle, secondary and special education teacher preparation.

### Additional priorities for elementary teacher preparation:

- Require a rigorous assessment in the science of reading instruction.
- Require early childhood education teachers who teach at the elementary level to pass a content test with separate passing scores for each of the core subject areas.
- Require a content specialization in an academic subject area.

### Additional priorities for middle school teacher preparation:

• Require teacher candidates to pass a content test in every core area they are licensed to teach.

### Additional priorities for secondary teacher preparation:

- Require secondary candidates to pass a content test in each subject they are licensed to teach.
- Require secondary science and social studies teachers to pass a content test for each discipline they are licensed to teach.

### Additional priorities for special education teacher preparation:

- Eliminate the K-12 special education certificate, and require licenses that differentiate between preparation of elementary and secondary teacher candidates.
- Require elementary special education candidates to pass a rigorous content test as a condition of initial licensure, as well as a
  rigorous assessment in the science of reading instruction.
- Ensure secondary special education teachers possess adequate content knowledge for the grades and subjects they teach.

### Raise admission requirements:

• Limit admission to teacher preparation programs to candidates in the top half of the college-going population, measured by a test normed to the general college-bound population or minimum GPA.

### Hold preparation programs accountable:

- Collect performance data to monitor programs, including student achievement gains.
- Set minimum standards for program performance with consequences for failure to meet those standards.
- Publicly report performance data.

### Teacher Preparation in Wyoming

The 2014 State Teacher Policy Yearbook keeps the spotlight on the critical issue of teacher preparation. In addition to updating the full set of teacher preparation policies reviewed in last year's comprehensive edition, the 2014 Yearbook casts a critical eye on whether states have established requirements for teacher preparation and licensure that help to ensure that teachers are ready for the increased demands of states' college- and career-readiness standards for K-12 students.

### Current Status of Wyoming Teacher Prep Policy

Prior Grades: **F** 2013 **F** 2012 **F** 2011

Yearbook Goal	Торіс	2014 Score	2013 Score
1-A	Admission into Preparation Programs		0
1-B	Elementary Teacher Preparation	•	0
1-C	Elementary Teacher Preparation in Reading Instruction		
1-D	Elementary Teacher Preparation in Mathematics		
1-E	Middle School Teacher Preparation		
1-F	Secondary Teacher Preparation	•	
1-G	Secondary Teacher Preparation in Science		
1-H	Special Education Teacher Preparation	•	0
1-I	Assessing Professional Knowledge	•	
1-J	Student Teaching		0
1-K	Teacher Preparation Program Accountability	0	0

### 2014 Teacher Prep Policy Update for Wyoming

Based on a review of state legislation, rules and regulations, NCTQ has identified the following recent teacher prep policy changes in Wyoming:

### Elementary Teacher Preparation

Wyoming now requires all elementary teacher candidates to pass the Praxis II Elementary Education: Multiple Subjects (5001) test, which is comprised of four subtests with individual scores in math, reading and language arts, science and social studies. Candidates must pass each subtest to be eligible for licensure.

Praxis Test Requirement www.ets.org

### Wyoming Response to Policy Update

States were asked to review NCTQ's identified updates and also to comment on policy changes related to teacher preparation that have occurred in the last year, pending changes, or teacher preparation in the state more generally.

Wyoming confirmed that there were no policy changes related to teacher preparation. The testing requirement update was made subsequent to the state's review.

	Repared teachers         2014 GRADE         2013 GRADE         2012 GRADE         2012 GRADE         2013 GRADE         2012 GRADE         2014 GRADE         2012 GRADE         2014 GRADE         2014 GRADE         2014 GRADE         2012 GRADE         2	gure A				
Repared teachers         2014 GRADE         2013 GRADE         2012 GRADE         2	Alabama	elivering well-				
Alaska  F F F F F C Arizona  D D D D Arkansas  C+ C+ C+ C C C C C C C C C C C C C C	Alaska  F F F F F F Arizona  D D- D- D- D- Arkansas  C+ C+ C+ C C California  D+ D+ D+ D D D Colorado  D- Connecticut  B- Delaware  B- C+ District of Columbia  C- District of Columbia  C- Hawaii  D- F F D Idaho D+ D+ D+ D D D Idaho D+ D+ D+ D D Idinois D+ D+ D+ D D D Idinois D+ D+ D+ D D D Idinois D+ D+ D+ D D D Idinois D+ D+ D+ D+ D D D Idinois D+	repared teachers		2013 GRADE	2012 GRADE	2011 GRADE
Arizona	Arizona  Arizona  D  D  California  D+  D+  D-  Colorado  D-  Connecticut  B-  Delaware  B-  C+  C+  C-  Delaware  B-  C+  C+  C-  Delistrict of Columbia  C-  Hawaii  D-  Idaho  D+  D+  D-  D-  Illinois  D+  D+  D-  D-  Illinois  D+  D+  D-  D-  Indiana  B+  B+  B-  C+  C-  Lousiana  C-  C-  C-  Maine  D+  D+  D+  D+  D+  Maryland  D+  D+  D+  D+  Massachusetts  B-  Michigan  D+  D+  D+  D+  Minnesota  C+  C+  C-  C-  Missouri  B-  Montana  F  F  Nebraska  D-  New Hampshire  C-  New Jersey  B-  New Mexico  D+  New Hampshire  C-  C-  C-  C-  New Hampshire  C-  C-  C-  C-  C-  C-  New Jersey  B-  B-  C-  D-  D-  New Hampshire  C-  C-  C-  C-  C-  C-  C-  C-  C-  C	Alabama	B-	В	B-	С
Arkansas         C+         C+         C         C           California         D+         D+         D         D           Colorado         D-         D-         D         D-           Connecticut         B-         B-         C+         C-           Delaware         B-         C+         D-         D-           District of Columbia         C-         D+         D         D           Florida         B+         B+         B-         B-           Georgia         C+         C+         C+         C           Hawaii         D-         F         D         D           Idaho         D+         D+         D         D           Ildiana         B+         B+         B-         C+         C+           Ildiana         B+         B+         B-         C+         C-         C-           Ildiana         B+	Arkansas         C+         C+         C         C           California         D+         D+         D         D           Colorado         D-         D-         D         D-           Connecticut         B-         B-         C+         C-           Delaware         B-         C+         D-         D-           District of Columbia         C-         D+         D         D           Florida         B+         B+         B-         B-         Georgia         C+         C+         C+         C         C         C         CH         Hawaii         D-         F         D<	Alaska	F	F	F	F
California         D+         D+         D         D           Colorado         D-         D-         D         D-           Connecticut         B-         B-         C+         C-           Delaware         B-         C+         D-         D-           District of Columbia         C-         D+         D         D           Florida         B+         B+         B-         B-           Georgia         C+         C+         C+         C           Hawaii         D-         F         D         D           Idaho         D+         D+         D         D           Illinois         D+         D+         D         D         I           Illinois         D+         D+         D         D         Indiana         B+         B+         B-         C+         C+         Louland         D         D         D         Indiana         B+         B+         B-         C+         C+         C-         D	California         D+         D+         D         D           Colorado         D-         D-         D         D-           Connecticut         B-         B-         C+         C-           Delaware         B-         C+         D-         D-           District of Columbia         C-         D+         D         D           Florida         B+         B+         B-         B-           Georgia         C+         C+         C-         C           Hawaii         D-         F         D         D           Idaho         D+         D+         D         D           Illinois         D+         D+         D+         D         D           Illinois         D+         D+         D+         D         D         D <t< td=""><td>Arizona</td><td>D</td><td>D-</td><td>D-</td><td>D-</td></t<>	Arizona	D	D-	D-	D-
Colorado         D-         D-         D-         D-           Connecticut         B-         B-         C+         C-           Delaware         B-         C+         D-         D-           District of Columbia         C-         D+         D         D           Florida         B+         B+         B-         B-           Georgia         C+         C+         C         C           Hawaii         D-         F         D         D           Idaho         D+         D+         D         D           Illinois         D+         D+         D         D           Illinois         D+         D+         D         D           Illinois         D+         D+         D+         D         D           Illinois         D+	Colorado         D-         D-         D-           Connecticut         B-         C+         C-           Delaware         B-         C+         D-           District of Columbia         C-         D+         D         D           Florida         B+         B+         B-         B-           Georgia         C+         C+         C         C           Hawaii         D-         F         D         D           Idaho         D+         D+         D         D           Illinois         D+         D+         D+         D+	Arkansas	C+	C+	С	С
Connecticut         B-         B-         C+         C-           Delaware         B-         C+         D-         D-           District of Columbia         C-         D+         D         D           Florida         B+         B+         B-         B-           Georgia         C+         C+         C         C           Hawaii         D-         F         D         D           Idaho         D+         D+         D         D           Illinois         D+         D+         D         D           Illinois         D+         D+         D         D           Illinois         D+         D+         D         D         D           Illinois         D+         D+         D+         D	Connecticut         B-         C+         C-           Delaware         B-         C+         D-         D-           District of Columbia         C-         D+         D         D           Florida         B+         B+         B-         B-           Georgia         C+         C+         C         C           Hawaii         D-         F         D         D           Idaho         D+         D+         D         D           Illinois         D+         D+         D         D           Illinois         D+         D+         D         D           Indiana         B+         B+         B-         C+           Illinois         D+         D+         D+         D         D           Illinois         D+	California	D+	D+	D	D
Delaware         B-         C+         D-         D-           District of Columbia         C-         D+         D         D           Florida         B+         B+         B-         B-           Georgia         C+         C+         C         C           Hawaii         D-         F         D         D           Idaho         D+         D+         D         D           Illinois         D+         D+         D+         D         D           Illinois         D+         D+         D+         D+         D+         D+         D+         D         D         D         D         D         D         D         D         D         D+	Delaware         B-         C+         D-         D-           District of Columbia         C-         D+         D         D           Florida         B+         B+         B-         B-           Georgia         C+         C+         C         C           Hawaii         D-         F         D         D           Idaho         D+         D+         D         D           Illinois         D+         D+         D+         D         D           Illinois         D+         D+ <td< td=""><td>Colorado</td><td>D-</td><td>D-</td><td>D</td><td>D-</td></td<>	Colorado	D-	D-	D	D-
District of Columbia         C-         D+         D         D           Florida         B+         B+         B-         B-           Georgia         C+         C+         C         C           Hawaii         D-         F         D         D           Idaho         D+         D+         D         D           Ildaho         D+         D+         D         D           Illinois         D+         D+         D         D           Illinois         D+         D+         D         D           Illinois         D+         D+         D+         D         D           Illinois         D+         D+ <td>District of Columbia         C-         D+         D         D           Florida         B+         B+         B-         C-         C         C         C         C         C         C         D-         D</td> <td>Connecticut</td> <td>B-</td> <td>B-</td> <td>C+</td> <td>C-</td>	District of Columbia         C-         D+         D         D           Florida         B+         B+         B-         C-         C         C         C         C         C         C         D-         D	Connecticut	B-	B-	C+	C-
Florida  Georgia  C+ C+ C+ C  Hawaii  D- F  D D  Idaho  D+ D+ D+ D  Illinois  D+ D+ D+ D  Indiana  B+ B+ B- C+ C  Iowa  D+ D+ D+ D  Indiana  B+ B+ B- C+ C  Iowa  D+ D+ D+ D  Indiana  B+ B+ B- C+ C- C  Iowa  D+ D+ D+ D+ D  Indiana  B+ B- C+ C- C  Iowa  D+ D+ D+ D+ D+ D  Kansas  D+ D	Florida  Georgia  C+ C+ C+ C  C  Hawaii  D- F  D  Idaho  D+ D+ D+ D  Illinois  D+ D+ D+ D  Indiana  B+ B+ B- C+ C  Iowa  D+ D+ D+ D  Indiana  B+ B+ B- C+ C- C  Iowa  D+ D+ D+ D+ D  Indiana  B+ B+ B- C+ C- C  Iowa  D+ D	Delaware	B-	C+	D-	D-
Georgia         C+         C+         C         C           Hawaii         D-         F         D         D           Idaho         D+         D+         D         D           Illinois         D+         D+         D+         D+           Illinois         D+         D+         D+         D+           Illinois         D+         D+         D+         D+           Illinois         D+         D+         D+         D+         D+           Illinois         D+	Georgia         C+         C+         C         C           Hawaii         D-         F         D         D           Idaho         D+         D+         D         D           Illinois         D+         D+         D+         D         D           Illinois         D+	District of Columbia	C-	D+	D	D
Hawaii	Hawaii         D-         F         D         D           Idaho         D+         D+         D+         D         D           Illinois         D+         D+         D         D         D           Illinois         D+         D+         D+         D	Florida	B+	B+	B-	B-
Hawaii         D-         F         D         D           Idaho         D+         D+         D         D           Illinois         D+         D+         D         D           Indiana         B+         B+         B-         C+           Iowa         D+         D+         D+         D+           Iowa         D+         D+         D+         D+           Kansas         D+         D+         D+         D+           Kentucky         B-         B-         C+         C-           Louisiana         C         C-         C         C           Maine         D+         D+         D+         D+         D+           Maine         D+         D+ <t< td=""><td>Hawaii         D-         F         D         D           Idaho         D+         D+         D+         D         D           Illinois         D+         D+         D         D         D           Indiana         B+         B+         B-         C+         C+         C+         C+         C+         D+         D+</td><td>Georgia</td><td>C+</td><td>C+</td><td>С</td><td>С</td></t<>	Hawaii         D-         F         D         D           Idaho         D+         D+         D+         D         D           Illinois         D+         D+         D         D         D           Indiana         B+         B+         B-         C+         C+         C+         C+         C+         D+	Georgia	C+	C+	С	С
Illinois	Illinois	-	D-	F	D	D
Indiana  B+ B+ B- C+ C+ Iowa  Nematic Nation    Indiana  B+ B+ B+ B- C+ C+ D+	Indiana	Idaho	D+	D+	D	D
IowaD+D+D+D+KansasD+D+D+D+KentuckyB-B-C+C-LouisianaCC-CCMaineD+D+D+D+MarylandD+D+D+D+MarylandD+D+D+D+MassachusettsB-B-C+C+MichiganD+DD+D+MinnesotaC+C+C+C-MissouriB-C-C-CMissouriB-C-D+D+MontanaFFFFNebraskaD-FD-D-New HampshireC-C-C-D-New HexicoD+DD+D+New YorkBB-C-D+North CarolinaC+C+D-D-North DakotaDDDDOhioCCCCCOklahomaCCCCCOklahomaCCCCCOregonD+DD-D-D-PennsylvaniaCCCCCSouth CarolinaC+CCCCSouth DakotaDDDDDTennesseeB-B-B-B-B-TexasBBC+C+C+ <td< td=""><td>Nowa D+ D+ D+ D+ D+ D+ CKANSAS D+ D+</td><td>Illinois</td><td>D+</td><td>D+</td><td>D</td><td>D</td></td<>	Nowa D+ D+ D+ D+ D+ D+ CKANSAS D+	Illinois	D+	D+	D	D
IowaD+D+D+D+KansasD+D+D+D+KentuckyB-B-C+C-LouisianaCC-CCMaineD+D+D+D+MarylandD+D+D+D+MarylandD+D+D+D+MassachusettsB-B-C+C+MichiganD+DD+D+MinnesotaC+C+C+C-MissouriB-C-C-CMissouriB-C-D+D+MontanaFFFFNebraskaD-FD-D-New HampshireC-C-C-D-New HexicoD+DD+D+New YorkBB-C-D+North CarolinaC+C+D-D-North DakotaDDDDOhioCCCCCOklahomaCCCCCOklahomaCCCCCOregonD+DD-D-D-PennsylvaniaCCCCCSouth CarolinaC+CCCCSouth DakotaDDDDDTennesseeB-B-B-B-B-TexasBBC+C+C+ <td< td=""><td>Nowa D+ D+ D+ D+ D+ D+ CKANSAS D+ D+</td><td>Indiana</td><td>B+</td><td>B+</td><td>B-</td><td>C+</td></td<>	Nowa D+ D+ D+ D+ D+ D+ CKANSAS D+	Indiana	B+	B+	B-	C+
Kentucky  B- Louisiana  C C- C- C Maine D+ D+ D+ D+ D+ D+ D+ Maryland D+ Massachusetts B- Michigan D+ D+ D+ D+ Minnesota C+ C- C- Missouri B- C- Montana F F F Nebraska D- Nevada D- New Hampshire C- C- C- C- New Jersey B- North Carolina C+ C+ C+ C-	Kentucky  B-B-B-C+C- Louisiana  C C-C-C Maine D+D+D+D+D+ D+Maryland D+D+D+D+D+D+ Massachusetts B-B-C+C+ Michigan D+D-D+D+D+D+D+ Minnesota C+C+C+C+C-C Mississisppi C C-C-C-C-Missouri B-C-D+D+D+D-D-D-D-D-D-D-D-D-D-D-D-D-D-D-D	lowa	D+	D+	D	D
Kentucky B-B-B-C-C-C Louisiana C C-C-C Maine D+D+D+D+D+D+ Maryland D+D+D+D+D+D+ Massachusetts B-B-C+C+ Michigan D+D-D+D+D+D+ Minnesota C+C+C+C+C-C Mississisppi C C-C-CC Missouri B-C-D+D-D-D-D- Mevada D-D-D-D-D-D- New Hampshire C-C-C-D-New Jersey B-B-B-C-D+New Mexico D+D-D-D-New Mexico D+D-D-D-D-C-D-C-C-D+D-C-C-C-C-D-C-C-C-C-	Kentucky  B-B-B-C+C- Louisiana  C C-C-C Maine D+D+D+D+D+ D+Maryland D+D+D+D+D+D+ Massachusetts B-B-C+C+ Michigan D+D-D+D+D+D+D+ Minnesota C+C+C+C+C-C Mississisppi C C-C-C-C-Missouri B-C-D+D+D+D-D-D-D-D-D-D-D-D-D-D-D-D-D-D-D				D+	
Louisiana  C Maine D+ D+ D+ D+ D+ D+ Maryland D+ D+ Massachusetts B- Michigan D+ D Minnesota C+ C+ C+ C+ C+ C+ C- Mississippi C C- C- Missouri B- C- Montana F F F Nebraska D- Nevada D- New Hampshire C- C- C- New Jersey B- New Mexico D+ D- New York B B- C- North Carolina C+ C+ C+ C-	Louisiana  C C- C- C Maine D+ D+ D+ D+ D+ Maryland D+ D+ D+ D+ Massachusetts B- B- C+ C+ Michigan D+ D D+ D+ Minnesota C+ C+ C+ C+ C- C Mississisppi C C- C- C Missouri B- C- D+ D+ Montana F F F F Nebraska D- F D- New Hampshire C- C- C- D- New Jersey B- B- C- D+ New Mexico D+ D D- New York B B- C- D+ North Carolina C+ C+ D- North Dakota D D D D C C C- C	Kentucky		B-	C+	C-
Maine D+ D+ D+ D+ D+ Maryland D+ D+ D+ D+ D+ D+ Massachusetts B- B- C+ C+ Michigan D+ D D+ D+ D+ Minnesota C+ C+ C+ C+ C- Mississippi C C C- C- C- Missouri B- C- D+ D+ D+ Montana F F F F F F F Nebraska D- F D- D- New Hampshire C- C- C- D+ New Jersey B- B- C- D+ New Mexico D+ D D+ D+ D+ New York B B- C- D+ North Carolina C+ C+ C+ D- D- North Dakota D D D D D D D D D D D D D D D D D D D	Maine D+ D+ D+ D+ D+ D+ Maryland D+	-	С	C-	С	
Maryland  D+ D+ D+ D+ D+ D+ Massachusetts  B- B- C+ C+ Michigan  D+ D D+ D+ D+ D+ Minnesota  C+ C+ C+ C+ C+ C- C  Mississispipi  C C- C- C- C- C- Missouri  B- C- D+ D-	Maryland  Massachusetts  B-  Michigan  D+  D+  D+  D+  D+  Minnesota  C+  C+  C+  C+  C-  Mississisppi  C  C-  Missouri  B-  C-  Mebraska  D-  Nebraska  D-  New Hampshire  C-  New Jersey  B-  New Mexico  D+  D-  New Mexico  D+  D-  New York  B-  North Carolina  C+  C+  C-  C-  C-  C-  C-  C-  C-  C-	Maine	D+	D+	D+	
Massachusetts B- Michigan D+ D D+ D+ D+ Minnesota C+ C+ C+ C+ C+ C+ C- Mississispi C C Missouri B- C- Montana F F F F F Nebraska D- Nevada D- New Hampshire C- C- C- C- D+ New Jersey B- New York B B- C- North Carolina C+ C+ C+ C-	Massachusetts  Michigan  D+  D+  D+  D+  D+  Minnesota  C+  C-  Mississippi  C  C-  Missouri  B-  Montana  F  F  Nebraska  D-  Nevada  D-  New Hampshire  C-  New Jersey  B-  New Mexico  D+  D-  New York  B  B-  C-  D+  North Carolina  C+  C+  C-  C-  C-  C-  C-  C-  C-  C-			D+	D+	D+
Michigan  Minnesota  C+  C+  C+  C+  C+  C  Mississippi  C  C-  Missouri  B-  Montana  F  F  F  Nebraska  D-  Nevada  D-  New Hampshire  C-  New Jersey  B-  New Mexico  D+  North Carolina  C+  C+  C-  C-  C-  C-  C-  C-  C-  C-	Michigan  Minnesota  C+  C+  C+  C+  C-  Mississippi  C  C-  C-  Missouri  B-  Montana  F  F  Nebraska  D-  Nevada  D-  New Hampshire  C-  New Jersey  B-  New Mexico  D+  New York  B  B-  C-  North Carolina  C+  C+  C-  C-  C-  C-  C-  C-  C-  C-	-				
Minnesota  C+ C+ C+ C  Mississippi  C C- C- C  Missouri  B- C- D+ D+ D+ D+ Montana  F F F F F  Nebraska  D- F D- D- D- D- Nevada  D- D- D- D- D- D- New Hampshire  C- C- C- D+ D+ D+ D+ D+ New Mexico  D+ D D+ D+ D+ D+ D- North Carolina  C+ C+ C+ D- D- North Dakota  D D D D D D D D D D D D D D D D D D D	Minnesota  C+ C+ C+ C+ C  Mississippi C C- C- C  Missouri B- C- D+ D+ D+ Montana F F F F F  Nebraska D- F D- D- D- D- New Hampshire C- C- C- C- D+ New Jersey B- B- C- D+ D+ D+ New Mexico D+ D D+ D+ D+ D+ New York B B- C- D+ North Carolina C+ C+ C+ D- D- North Dakota D D D D D D D D D D D D D D D D D D D					
Mississippi C C C- C- C Missouri B- C- D+ D+ D+ Montana F F F F F F F Nebraska D- Nevada D- D- D- New Hampshire C- C- C- C- D+ New Jersey B- New Mexico D+ D- New York B B- C- D+ North Carolina C+ C+ C-	Mississippi C C- C- C Missouri B- C- D+ D+ Montana F F F F F Nebraska D- F D- Nevada D- D- D- New Hampshire C- C- C- D+ New Jersey B- B- C- D+ North Carolina C+ C+ D- North Dakota D- D- New D- D- North Dakota D D D D- C C C- D+ North Carolina C C C C- C	•		_	= -	
Missouri  Montana  F F F F F F Nebraska D- Nevada D- New Hampshire C- C- C- C- D+ New Jersey B- New Mexico D+ D- North Carolina C+ C+ C-	Missouri  Missouri  Montana  F F F F F F Nebraska  D- Nevada  D- New Hampshire  C- C- C- New Jersey  B- New Mexico  D+ D- New Mexico  D+ D- North Carolina  C+ C+ C- C- C- D+ North Dakota  D D D D D D Ohio  C C C C C C C C C C C C C C C C C C					
Montana F Nebraska D- F D- D- Nevada D- New Hampshire C- C- C- D- New Jersey B- New Mexico D+ D- North Carolina C+ C+ C-	Montana F Nebraska D- Nevada D- New Hampshire C- New Jersey B- New Mexico D+ New York B North Carolina C+ C+ C- C- C- C- C- C- D+ North Dakota D D D D D D D D D D D D D D D D D D D		_			
Nebraska  D- F D- D- Nevada  D- D- D- D- New Hampshire  C- C- C- D- New Jersey  B- B- C- D+ New York  B B- C- D+ North Carolina  C+ C+ D- North Dakota  D D D D  Ohio  C C C C- C- Oregon  D+ D D- Pennsylvania  C C C C  Rhode Island  B+ B+ C South Carolina  C+ C- C- South Dakota  D D- D  Tennessee  B- B- B- Texas  B B B C+ C+ Virginia  B- C+ C- Washington  C C- C- Wisconsin  C- C- C- D+ D-	Nebraska  D- F D- D- Nevada  D- D- D- D- New Hampshire  C- C- C- D- New Jersey  B- B- C- D+ New York  B B- C- D+ North Carolina  C+ C+ D- North Dakota  D D D D  Ohio  C C C C- C- Oregon  D+ D D- Pennsylvania  C C C C Rhode Island  B+ B+ C South Carolina  C+ C- C- South Dakota  D D- D  Tennessee  B- B- Texas  B B C- C- Virginia  B- C- C- Washington  C C- Wisconsin  C C- C- C- D-					
Nevada D- D- D- D- D- New Hampshire C- C- C- D- New Jersey B- B- C- D+ D- New Mexico D+ D D+ D+ D+ D+ New York B B- C- D+ North Carolina C+ C+ D-	Nevada D- D- D- D- D- New Hampshire C- C- C- D- New Jersey B- B- C- D+ D- D- New Mexico D+ D D+ D- D- D- New York B B- C- D+ North Carolina C+ C+ D-					
New Hampshire  C- C- C- D  New Jersey B- B- C- D+  New Mexico D+ D  D- D+  North Carolina C+ C+ C+ D- North Dakota D  D  D  D  C  C  C  C  C  C  C  C  C	New Hampshire  C-  New Jersey  B-  New Mexico  D+  D  D+  D+  New York  B  B-  C-  D+  North Carolina  C+  C+  C+  C-  D+  North Dakota  D  D  D  D  D  Ohio  C  C  C  C  C  C  C  C  C  C  C  C  C					
New Jersey         B-         B-         C-         D+           New Mexico         D+         D         D+         D+           New York         B         B-         C-         D+           North Carolina         C+         C+         D-         D-           North Dakota         D         D         D         D           Ohio         C         C         C-         C-           Oklahoma         C         C         C         C           Oregon         D+         D         D-         D-           Pennsylvania         C         C         C         C           Rhode Island         B+         B+         B+         C         D+           South Carolina         C+         C         C-         C-           South Dakota         D         D-         D         D           Tennessee         B-         B-         B-         B-           Texas         B         B         C+         C+           Utah         C-         D+         D         D           Vermont         C         C         C-         D+           Virginia <td>New Jersey  B- New Mexico  D+ D D+ D+ New York  B B- C- D+ North Carolina  C+ C+ D- D- North Dakota  D D D D D D Ohio C C C C C C C C C C C C C C C C C C C</td> <td></td> <td></td> <td></td> <td></td> <td></td>	New Jersey  B- New Mexico  D+ D D+ D+ New York  B B- C- D+ North Carolina  C+ C+ D- D- North Dakota  D D D D D D Ohio C C C C C C C C C C C C C C C C C C C					
New Mexico  D+  D-  New York  B  B-  C-  D+  North Carolina  C+  C+  C+  D-  D-  North Dakota  D  D  D  D  Ohio  C  C  C  C-  Oregon  D+  D-  Pennsylvania  C  C  C  C  C  Rhode Island  B+  B+  C  C  C  C  C  C  C  C  C  C  C  C  C	New Mexico  D+  D+  D+  D+  New York  B  B-  C-  D+  North Carolina  C+  C+  C+  D-  D-  North Dakota  D  D  D  D  D  Ohio  C  C  C  C-  Oregon  D+  D-  Pennsylvania  C  C  C  C  C  Rhode Island  B+  B+  C  South Carolina  C+  C-  South Dakota  D  D-  D  D  Tennessee  B-  B-  Texas  B  B  C+  C+  Utah  C-  Vermont  C  C  C  C  C  C  C  C  C  C  C  C  C	· ·				
New York  B B-C-D+ North Carolina C+C+C+D-D- North Dakota D D D D Ohio C C C C C-D+ Oklahoma C C C C C C C C C C C C C C C C C C C	New York  B B-C-D+ North Carolina C+C+C+D-D- North Dakota D D D D D Ohio C C C C C C C C C C C C C C C C C C C	-				
North Carolina         C+         C+         D-         D-           North Dakota         D         D         D         D         D           Ohio         C         C         C-         D+         D         D+         D+         D+         D+         D-         D-         D-         D-         D-         D-         D-         D+         D+         D+         D+         D+         D+         D+         D+         D+         D-	North Carolina  C+ C+ D- D-  North Dakota  D D D D  Ohio  C C C C- D+  Oklahoma  C C C C  Oregon  D+ D D-  Pennsylvania  C C C C  Rhode Island  B+ B+ C  South Carolina  C+ C C-  South Dakota  D D- D  Tennessee  B- B- B-  Texas  B B C+ C+  Utah  C- D+ D  Vermont  C C C-  Washington  D+ D+  West Virginia  C+ C-  Wisconsin  C C-  C-  WYOMING  D-  D  D  D  D  D  D  D  D  D  D  D  D					
North Dakota         D         D         D           Ohio         C         C         C-         D+           Oklahoma         C         C         C         C         C           Oregon         D+         D         D-         D-         D-           Pennsylvania         C         C         C         C         C           Rhode Island         B+         B+         B+         C         D+           South Carolina         C+         C         C-         C-           South Dakota         D         D-         D         D           Tennessee         B-         B-         B-         B-           Texas         B         B         C+         C+           Utah         C-         D+         D         D           Vermont         C         C         C-         D+           Virginia         B-         C+         C-         C-           Washington         D+         D+         D+         D+           West Virginia         C+         C-         D+         D	North Dakota         D         D         D           Ohio         C         C         C-         D+           Oklahoma         C         C         C         C           Oregon         D+         D         D-         D-           Pennsylvania         C         C         C         C           Rhode Island         B+         B+         C         D+           South Carolina         C+         C         C-         C-           South Dakota         D         D-         D         D           Tennessee         B-         B-         B-         B-           Texas         B         B         C+         C+           Utah         C-         D+         D         D           Vermont         C         C         C-         D+           Virginia         B-         C+         C-         C-           Washington         D+         D+         D+         D+           WYOMING         D-         F         F         F					
Ohio         C         C         C-         D+           Oklahoma         C         C         C         C         C           Oregon         D+         D         D-         D-         D-           Pennsylvania         C         C         C         C         C         C           Rhode Island         B+         B+         C         D+         D+           South Carolina         C+         C         C-         C-           South Dakota         D         D-         D         D           Tennessee         B-         B-         B-         B-         B-           Texas         B         B         C+         C+           Utah         C-         D+         D         D           Vermont         C         C         C-         D+           Virginia         B-         C+         C-         C-           West Virginia         C+         C+         C-         C-           Wisconsin         C         C-         D+         D	Ohio C C C- D+ Oklahoma C C C C Oregon D+ D D- Pennsylvania C C C C Rhode Island B+ B+ C D+ South Carolina C+ C C- South Dakota D D- D D Tennessee B- B- B- Texas B B C+ C+ Utah C- D+ D D Vermont C C C C- Wirginia B- C+ C- Washington D+ D+ D+ D+ West Virginia C+ C+ C- Wisconsin C C- D+ D WYOMING D- F F F					
Oklahoma C C C C C C C C C C C C C C C C C C C	Oklahoma C C C C C C Oregon D+ D D- Pennsylvania C C C C C C Rhode Island B+ B+ C D+ South Carolina C+ C C C South Dakota D D D Tennessee B- Texas B B C+ C+ Utah C- Vermont C C C C C C C C C C C C C C C C C C C					
Oregon D+ D D- D- Pennsylvania C C C C C Rhode Island B+ B+ C D+ South Carolina C+ C C- South Dakota D D- D D Tennessee B- B- B- Texas B B B C+ C+ Utah C- D+ D D Vermont C C C C- Wirginia B- C+ C- Washington D+ D+ D+ D+ West Virginia C+ C- Wisconsin C C C C- D+	Oregon  D+ D- Pennsylvania C C C Rhode Island B+ B+ C D+ South Carolina C+ C C- South Dakota D D- D Tennessee B- Texas B B C+ C- Utah C- Vermont C C C C C C C C C C C C C C C C C C C					
Pennsylvania         C         C         C         C           Rhode Island         B+         B+         C         D+           South Carolina         C+         C         C-         C-           South Dakota         D         D-         D         D           Tennessee         B-         B-         B-         B-           Texas         B         B         C+         C+           Utah         C-         D+         D         D           Vermont         C         C         C-         D+           Virginia         B-         C+         C-         C-           Washington         D+         D+         D+         D+           West Virginia         C+         C-         C-         D+           Wisconsin         C         C-         D+         D	Pennsylvania C C C C C C C C C C C C C C C C C C C					
Rhode Island         B+         B+         C         D+           South Carolina         C+         C         C-         C-           South Dakota         D         D-         D         D           Tennessee         B-         B-         B-         B-           Texas         B         B         C+         C+           Utah         C-         D+         D         D           Vermont         C         C         C-         D+           Virginia         B-         C+         C-         C-           West Virginia         C+         C+         C-         C-           Wisconsin         C         C-         D+         D	Rhode Island         B+         B+         C         D+           South Carolina         C+         C         C-         C-           South Dakota         D         D-         D         D           Tennessee         B-         B-         B-         B-           Texas         B         B         C+         C+           Utah         C-         D+         D         D           Vermont         C         C         C-         D+           Virginia         B-         C+         C-         C-           Washington         D+         D+         D+         D+           Wisconsin         C         C-         D+         D           WYOMING         D-         F         F         F					
South Carolina  C+ C  C- South Dakota D D- D D Tennessee B- B- B- Texas B B C+ C+ Utah C- Vermont C C C C C C D+ Virginia B- C+ C- Washington D+ D+ D+ D+ D+ West Virginia C+ C- C- Wisconsin C C C C- C- D+ D- D	South Carolina         C+         C         C-         C-           South Dakota         D         D-         D         D           Tennessee         B-         B-         B-         B-           Texas         B         B         C+         C+           Utah         C-         D+         D         D           Vermont         C         C         C-         D+           Virginia         B-         C+         C-         C-           Washington         D+         D+         D+         D+           Wisconsin         C         C-         D+         D           WYOMING         D-         F         F         F					
South Dakota         D         D-         D         D           Tennessee         B-         B-         B-         B-           Texas         B         B         C+         C+           Utah         C-         D+         D         D           Vermont         C         C         C-         D+           Virginia         B-         C+         C-         C-           Washington         D+         D+         D+         D+           West Virginia         C+         C+         C-         C-           Wisconsin         C         C-         D+         D	South Dakota         D         D-         D         D           Tennessee         B-         B-         B-         B-           Texas         B         B         C+         C+           Utah         C-         D+         D         D           Vermont         C         C         C-         D+           Virginia         B-         C+         C-         C-           Washington         D+         D+         D+         D+           Wisconsin         C         C-         D+         D           WYOMING         D-         F         F         F					
Tennessee         B-         B-         B-           Texas         B         B         C+         C+           Utah         C-         D+         D         D           Vermont         C         C         C-         D+           Virginia         B-         C+         C-         C-           Washington         D+         D+         D+         D+           West Virginia         C+         C+         C-         C-           Wisconsin         C         C-         D+         D	Tennessee         B-         B-         B-           Texas         B         B         C+         C+           Utah         C-         D+         D         D           Vermont         C         C         C-         D+           Virginia         B-         C+         C-         C-           Washington         D+         D+         D+         D+           West Virginia         C+         C+         C-         C-           Wisconsin         C         C-         D+         D           WYOMING         D-         F         F         F					
Texas         B         B         C+         C+           Utah         C-         D+         D         D           Vermont         C         C         C-         D+           Virginia         B-         C+         C-         C-           Washington         D+         D+         D+         D+           West Virginia         C+         C+         C-         C-           Wisconsin         C         C-         D+         D	Texas         B         B         C+         C+           Utah         C-         D+         D         D           Vermont         C         C         C-         D+           Virginia         B-         C+         C-         C-           Washington         D+         D+         D+         D+           West Virginia         C+         C+         C-         C-           Wisconsin         C         C-         D+         D           WYOMING         D-         F         F         F					
Utah         C-         D+         D         D           Vermont         C         C         C-         D+           Virginia         B-         C+         C-         C-           Washington         D+         D+         D+         D+           West Virginia         C+         C+         C-         C-           Wisconsin         C         C-         D+         D	Utah         C-         D+         D         D           Vermont         C         C         C-         D+           Virginia         B-         C+         C-         C-           Washington         D+         D+         D+         D+         D+         D+           West Virginia         C+         C+         C-         C-         D+         D           WYOMING         D-         F         F         F         F					
Vermont         C         C         C-         D+           Virginia         B-         C+         C-         C-           Washington         D+         D+         D+         D+           West Virginia         C+         C+         C-         C-           Wisconsin         C         C-         D+         D	Vermont         C         C         C-         D+           Virginia         B-         C+         C-         C-           Washington         D+         D+         D+         D+         D+           West Virginia         C+         C+         C-         C-           Wisconsin         C         C-         D+         D           WYOMING         D-         F         F         F					
Virginia         B-         C+         C-         C-           Washington         D+         D+         D+         D+           West Virginia         C+         C+         C-         C-           Wisconsin         C         C-         D+         D	Virginia         B-         C+         C-         C-           Washington         D+         D-         D-         F					
Washington         D+         D+         D+         D+           West Virginia         C+         C+         C-         C-           Wisconsin         C         C-         D+         D	Washington         D+         D+         D+         D+           West Virginia         C+         C+         C-         C-           Wisconsin         C         C-         D+         D           WYOMING         D-         F         F         F					
West Virginia         C+         C+         C-         C-           Wisconsin         C         C-         D+         D	West Virginia         C+         C+         C-         C-           Wisconsin         C         C-         D+         D           WYOMING         D-         F         F         F					
Wisconsin C C- D+ D	Wisconsin         C         C-         D+         D           WYOMING         D-         F         F         F					
	WYOMING D- F F F					
WYOMING D- F F	_					
	Average State Grade C C- D+ D					

Figure B	
Delivering well-	
prepared teachers	2014 GRADE
Florida	B+
Indiana	B+
Rhode Island	B+
New York	В
Texas	В
Alabama	B-
Connecticut	B-
Delaware	B-
Kentucky	B-
Massachusetts	B-
Missouri	B-
New Jersey	B-
Tennessee	B-
Virginia	B-
Arkansas	C+
Georgia	C+
Minnesota	C+
North Carolina	C+
South Carolina	C+
West Virginia	C+
Louisiana	С
Mississippi	С
Ohio	С
Oklahoma	С
Pennsylvania	С
Vermont	C
Wisconsin District of Columbia	C-
New Hampshire	C-
Utah	C-
California	D+
Idaho	D+
Illinois	D+
lowa	D+
Kansas	D+
Maine	D+
Maryland	D+
Michigan	D+
New Mexico	D+
Oregon	D+
Washington	D+
Arizona	D
North Dakota	D
South Dakota	D
Colorado	D-
Hawaii	D-
Nebraska	D-
Nevada	D-
WYOMING	D-
Alaska	F
Montana	F
Average State Grade	С

# **Elementary Teacher Preparation**

### **Key Components**

(The factors considered in determining the states' ratings for this topic.)

- 1. The state should ensure that all elementary teachers are sufficiently prepared for the ways that college- and career-readiness standards affect instruction of all subject areas. Specifically,
  - A. The state should require that all new elementary teachers are prepared to incorporate complex texts and academic language into instruction.
  - B. The state should ensure that all new elementary teachers are prepared to incorporate literacy skills as an integral part of every subject.
  - C. The state should ensure that all new elementary teachers of English language arts are prepared to support struggling readers.
- 2. The state should require that new elementary teachers, including those who can teach elementary grades on an early childhood license, pass a rigorous test of reading instruction in order to attain licensure.
- 3. The state should ensure that all elementary teacher candidates, including those who can teach elementary grades on an early childhood license, possess sufficient content knowledge in all core subjects, including mathematics.
- 4. The state should require that its approved teacher preparation programs deliver a comprehensive program of study in broad liberal arts coursework. An adequate curriculum is likely to require approximately 45 credit hours to ensure appropriate depth in the core subject areas of English, mathematics, science, social studies and fine arts.
- 5. The state should require elementary teacher candidates to complete a content specialization in an academic subject area. In addition to enhancing content knowledge, this requirement ensures that prospective teachers have taken higher-level academic coursework.



### Elementary Teacher Prep Analysis: Wyoming

### PREPARING ELEMENTARY TEACHERS FOR COLLEGE- AND **CAREER-READINESS STANDARDS**

The new demands of college- and career-readiness standards for students heighten the need for elementary teachers to have a strong content background in all of the subject matter taught in the elementary grades. Wyoming, like most states, has adopted such standards and must ensure that its preparation and licensure requirements for new teachers address this need.

Currently, Wyoming offers an elementary license to teach grades K-6. The state also offers an early childhood license for birth to grade 3. Key licensing requirements for elementary school teachers in Wyoming include:



### WYOMING **ELEMENTARY TEACHER PREP SNAPSHOT**



State requires passing a content test in each of the four core subjects.



State requires adequate test on the science of reading.



State requires academic content specialization.



State has adequate/appropriate requirements for teachers who teach elementary grades on an early childhood license.



Yes



In addition to the strong content background called for by collegeand career-readiness standards, teacher candidates must also be prepared for the key instructional shifts that differentiate these standards from their predecessors. Elementary teachers in Wyoming are now required to pass the revised Praxis II Elementary Education: Multiple Subjects (5001) test. The reading and language arts subtest includes some of the instructional shifts toward building content knowledge and vocabulary through careful reading of informational and literary texts associated with these standards. However, although the framework now also addresses complex texts, it does so only in the context of measuring text complexity and does not address how to also incorporate increasingly complex texts into instruction.

Early childhood education teachers are not required to pass a content test.

Neither teacher standards nor testing requirements address incorporating literacy into all academic subjects.

Wyoming does not address the needs of struggling readers.

### **RECOMMENDATIONS**

Ensure that elementary teachers are prepared to meet the instructional requirements of college- and careerreadiness standards for students.

Incorporate informational text of increasing complexity into classroom instruction.

Wyoming's adoption of the new Multiple Subjects test is a step in the right direction. However, the testing framework does not adequately capture all of the major instructional shifts of college- and career-readiness standards. Wyoming is therefore encouraged to strengthen its teacher preparation requirements and ensure that all elementary candidates have the ability to incorporate complex informational texts into classroom instruction. The state's early childhood education teachers should also possess the ability to address the use of informational texts as well as incorporate complex informational texts into classroom instruction.

Incorporate literacy skills as an integral part of every subject.

To ensure that elementary students are capable of accessing varied information about the world around them, Wyoming should also—either through testing frameworks or teacher standards—include literacy skills and using text to build content knowledge in history/social studies, science, technical subjects and the arts.

### Support struggling readers.

Wyoming should articulate specific requirements ensuring that elementary teachers are prepared to intervene and support students who are struggling. The early elementary grades are an especially important time to address reading deficiencies before students fall behind.

Require all teacher candidates who teach elementary grades to pass a rigorous assessment in the science of reading instruction.

Wyoming should require a rigorous reading assessment tool to ensure that its elementary teacher candidates are adequately prepared in the science of reading instruction before

### **Supporting Research**

Praxis Test www.ets.org/praxis PTSB Rules and Regulations, Chapters 2, 3 and 4

### WYOMING RESPONSE TO ANALYSIS

Wyoming was helpful in providing NCTQ with facts that enhanced this analysis. The state added that early childhood education teachers who teach in the public schools are required to pass the Praxis II Early Childhood: Content Knowledge (5022) test.

### LAST WORD FROM NCTQ

It appears that this assessment is only required when adding the early childhood endorsement via an alternate route.

#### **RECOMMENDATIONS CONTINUED**

entering the classroom. The assessment should clearly test knowledge and skills related to the science of reading and address all five instructional components of scientifically based reading instruction: phonemic awareness, phonics, fluency, vocabulary and comprehension. If the test is combined with an assessment that also tests general pedagogy or elementary content, it should report a subscore for the science of reading specifically. Elementary teachers who do not possess the minimum knowledge in this area should not be eligible for licensure. Wyoming should also require all early childhood education teacher candidates who teach elementary grades to pass a rigorous assessment to ensure that they are adequately prepared in the science of reading instruction before entering the classroom.

### Require elementary teacher candidates to complete a content specialization in an academic subject area.

In addition to enhancing content knowledge, this requirement would ensure that prospective teachers in Wyoming take higher-level academic coursework. The requirement also provides an important safeguard in the event that candidates are unable to successfully complete clinical practice requirements. With an academic concentration (or better still a major or minor), candidates who are not ready for the classroom and do not pass student teaching can still be on track to complete a degree.

### Ensure that teacher preparation programs deliver a comprehensive program of study in broad liberal arts coursework.

Wyoming should either articulate a more specific set of standards or establish more comprehensive coursework requirements for elementary teacher candidates that align with college- and career-readiness standards to ensure that candidates will complete coursework relevant to the common topics in elementary grades. An adequate curriculum is likely to require approximately 45 credit hours in the core subject areas of English, mathematics, science, social studies and fine arts.

Figure 1		MCORPORATIONALTEXT	SUPPORTING STRUGGING
Are states ensuring that new		§ / ¿	
elementary teachers are prep	ared .	½ \ ₹	257
for the instructional shifts	,o	\$ \ \ \ \ \ \ \ \ \ \ \ \ \ \ \ \ \ \ \	
associated with college- and	, <b>*</b>	/ & &	120
career-readiness standards?	£0,	\ \Q\z\	\\\\\\\\\\\\\\\\\\\\\\\\\\\\\\\\\\\\\\
carcer readiness standards:	S /	< 35	1 2 5
Alabama			
Alaska			
Arizona			
Arkansas			
California			
Colorado			
Connecticut			
Delaware			
District of Columbia			
Florida			
Georgia			
Hawaii			
Idaho			
Illinois			
Indiana			
lowa			
Kansas			
Kentucky			
Louisiana			
Maine			
Maryland			
Massachusetts			
Michigan			
Minnesota			
Mississippi			
Missouri			
Montana			
Nebraska			
Nevada			
New Hampshire			
New Jersey			
New Mexico			
New York			
North Carolina			
North Dakota			
Ohio			
Oklahoma			
Oregon			
Pennsylvania			
Rhode Island			
South Carolina			
South Dakota			
Tennessee			
Texas			
Utah			
Vermont			
Virginia			
Washington			
West Virginia			
Wisconsin			
WYOMING			

# SUMMARY OF ELEMENTARY TEACHER PREP FIGURES

■ Figure 1

Requirements for instructional shifts associated with college- and career-readiness standards

- Figure 2

  Content test requirements
- **Figure 3**Specific subject-matter requirements
- **Figure 4**Science of reading requirements
- Figure 5

  Math requirements
- **Figure 6**Requirements for academic concentrations
- Figure 7

  Requirements for early childhood teachers
- Figure 8

  Teacher Prep Review findings about elementary teacher prep

Figure 2	<i>L</i>	Lementary Content (ex-	Elementary conters	<i>ts.</i> /
Do states ensure that			850	2 / L
elementary teachers	9	7. 7. 7. 7. 7. 7. 7. 7. 7. 7. 7. 7. 7. 7		No test required
know core content?	\$3	Z / Z #		liss / nba
Kilow core coment.	££0	i epar	enta ome	354
		Son Site	, i.e., i.e.	/ 0/4
	725	70	AZ 1	/ <
Alabama				
Alaska				1
Arizona				
Arkansas				
California				
Colorado				
Connecticut				
Delaware				
District of Columbia				
Florida				
Georgia				
Hawaii				
Idaho				
Illinois				
Indiana				
lowa				
Kansas				
Kentucky				
Louisiana				
Maine				
Maryland				
Massachusetts			2	
Michigan				
Minnesota				
Mississippi	Ш			
Missouri				
Montana				
Nebraska				
Nevada				
New Hampshire				Ц
New Jersey				
New Mexico				
New York			2	
North Carolina				
North Dakota				
Ohio				3
Oklahoma				
Oregon				
Pennsylvania				
Rhode Island				
South Carolina				
South Dakota				
Tennessee				
Texas				
Utah				
Vermont				
Virginia				
Washington				
West Virginia				
Wisconsin				
WYOMING				
	21	9	17	4



### **EXAMPLES OF BEST PRACTICE**

Both Arkansas and California ensure that elementary teachers are prepared to meet the instructional requirements of collegeand career-readiness standards for students. These states specify that elementary teacher candidates must have the ability to not only build content knowledge and vocabulary through careful reading of informational and literary texts, but also to challenge students with texts of increasing complexity.

Candidates are also required to incorporate literacy skills as an integral part of every subject and are prepared to intervene and support students who are struggling.

In addition, Indiana ensures that all candidates licensed to teach the elementary grades, including early childhood education candidates, possess the requisite knowledge of core content and of the key elements of scientifically based reading instruction before entering the classroom. Elementary and early childhood teacher candidates are required to pass a content test comprised of four independently scored subtests, including mathematics. In addition, these candidates are required to pass a comprehensive assessment that tests the five elements of scientifically based reading instruction: phonemic awareness, phonics, fluency, vocabulary and comprehension. Elementary teacher candidates in Indiana must also earn either a major or minor in an academic content area.

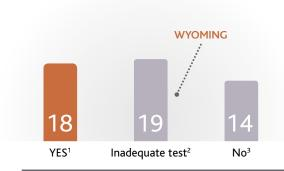
Massachusetts's MTEL mathematics subtest continues to set the standard in this area by evaluating mathematics knowledge beyond an elementary school level and challenging candidates' understanding of underlying mathematics concepts.

- 1. Alaska does not require testing for initial licensure.
- 2. Massachusetts and North Carolina require a general curriculum test that does not report scores for each elementary subject. A separate score is reported for math.
- 3. Only teachers of grades 4 and 5 are required to pass a content test in Ohio.

ENGLISH	/ SCIENCE	SOCIAL STUDIES	FINE / ARTS
Writing/Cammar/ Compositionmar/ Childen's Literature Chemistry	Physics General Physical Science Biology/Life Science	American History I American History II World History (Ancient) World History (Modern) World History (Modern) Coegaraphy	/ / / / /
iter; ima, ratu,	1/s <sub>C</sub>		
ish (	70e / 15e /	7   Hist   15   15   15   15   15   15   15   1	$//_{A}//$
	Scie	(a)	
Writing Cammar/ Compositionmar/ Children's Literature Chemistry	Physics General Physical Science Biology/Life Science	American History I American History II World History (Anciem World History (Modern (Non-Western) Geography	Art History Music
<b>★</b> □ □ □			
<b>*</b>			
<b>†</b>			
* • * 1	* * * * *	* * * * \ 🗆 *	
<b>★</b> □ □ 1			
<b>★</b> □   <b>★</b> □			
<b>★</b> □   <b>★</b> □			
<b>★</b> □ □ □			
<b>*</b> • • • • • • • • • • • • • • • • • • •			
* * □	<b>→</b> ★ ★ □		
* * □			
* * -	* * * *		
	<b>★ ★ ★ ★</b>		*
			<b></b>
		A CONTRACTOR OF THE CONTRACTOR	
1,1		, ,	
<b>★</b> □ □ 1	* * * * *		
<b>★</b> □ □ 1	<b>★</b> □ <b>★</b> ★   <b>★</b>		
, ,	* * * *		
<b>*</b> • • • • • • • • • • • • • • • • • • •	$\star$ $\star$ $\star$		* *
	<b>*</b> • <b>* *</b>		
	* * * *	* * * * * *	
	$ \\  \\  \\  \\  \\  \\  \\  \\  \\  \\  \\  \\  \\ $		
		Subject mentioned	bject covered in dep

Figure 4

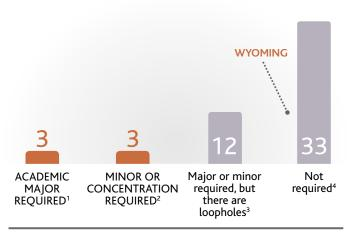
Do states measure new elementary teachers' knowledge of the science of reading?



- Strong Practice: Alabama, California<sup>4</sup>, Connecticut, Florida, Indiana, Massachusetts, Minnesota, Mississippi, New Hampshire, New Mexico, New York, North Carolina<sup>5</sup>, Ohio, Oklahoma, Tennessee, Virginia, West Virginia, Wisconsin
- Arizona, Arkansas, Delaware, District of Columbia, Georgia, Idaho, Kentucky, Maine, Missouri, New Jersey, Oregon, Pennsylvania, Rhode Island, South Carolina, Texas, Utah, Vermont, Washington, Wyoming
- 3. Alaska, Colorado, Hawaii, Illinois, Iowa, Kansas, Louisiana, Maryland, Michigan, Montana, Nebraska, Nevada, North Dakota, South Dakota
- California allows an exemption from the state's reading test for teachers who already have a single subject credential.
- 5. Teachers have until their second year to pass the reading test.

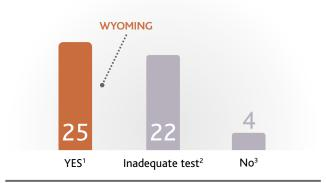
Figure 6

Do states expect elementary teachers to complete an academic concentration?



- 1. Strong Practice: Colorado, Massachusetts, New Mexico
- 2. Strong Practice: Indiana, Mississippi, Oklahoma
- California, Connecticut, Iowa, Maryland, Michigan, Missouri, New Jersey, New York, Tennessee, Texas, Vermont, Virginia
- These states require a major, minor or concentration but there is no assurance it will be in an academic subject area.
- 4. Alabama, Alaska, Arizona, Arkansas, Delaware, District of Columbia, Florida, Georgia, Hawaii, Idaho, Illinois, Kansas, Kentucky, Louisiana, Maine, Minnesota, Montana, Nebraska, Nevada, New Hampshire<sup>5</sup>, North Carolina, North Dakota, Ohio, Oregon, Pennsylvania, Rhode Island, South Carolina, South Dakota, Utah, Washington, West Virginia, Wisconsin, Wyoming
- Only K-8 teachers must complete an area of concentration in a field such as humanities, fine arts, social sciences and sciences.

Do states measure new elementary teachers' knowledge of math?



- Strong Practice: Alabama, Arkansas, Connecticut, Delaware, District of Columbia, Florida, Idaho, Indiana, Kentucky, Maine, Massachusetts, Minnesota, Missouri, New Hampshire, New Jersey, New York, North Carolina, Rhode Island, South Carolina, Texas, Utah, Vermont, Virginia, West Virginia, Wyoming
- Arizona, California, Colorado, Georgia, Illinois, Iowa, Kansas, Louisiana, Maryland, Michigan, Mississippi, Nebraska, Nevada, New Mexico, North Dakota, Oklahoma, Oregon, Pennsylvania, South Dakota, Tennessee, Washington, Wisconsin
- 3. Alaska<sup>4</sup>, Hawaii, Montana, Ohio<sup>5</sup>
- 4. Testing is not required for initial licensure.
- 5. Only teachers of grades 4 and 5 are required to pass an adequate content test.



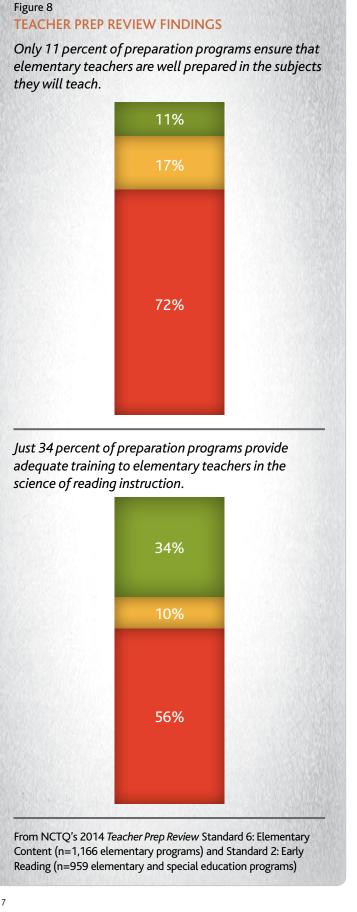


Figure 7

- 1. These states do not offer a standalone early childhood certification that includes elementary grades or the state's early childhood certification is the de facto license to teach elementary grades.
- Early childhood candidates may pass either multiple subjects (subscores) or content knowledge (no subscores) test.

# Middle School Teacher Preparation

### **Key Components**

(The factors considered in determining the states' ratings for this topic.)

- The state should ensure that all middle school teachers are sufficiently prepared for the ways that college- and career-readiness English language arts standards affect instruction of all subject areas. Specifically,
  - A. The state should require that all new middle school teachers are prepared to incorporate complex texts and academic language into instruction.
  - B. The state should ensure that all new middle school teachers are prepared to incorporate literacy skills as an integral part of every subject.
  - C. The state should ensure that all new middle school teachers of English language arts are prepared to support struggling readers.
- 2. The state should require that new middle school teachers pass a licensing test in every core academic area they are licensed to teach.
- 3. The state should not permit middle school teachers to teach on a generalist license that does not differentiate between the preparation of middle school teachers and that of elementary teachers.



How well are states ensuring that middle school teachers are prepared for college- and career-readiness standards?

- Alaska, Arizona, California, Hawaii,
  Idaho, Maine, Michigan, Montana,
  Nebraska, New Mexico, Oklahoma,
  Oregon, South Dakota, Utah,
  Washington, WYOMING
- Colorado, Massachusetts,
  Nevada, North Dakota, Wisconsin
  - Alabama, Connecticut, Delaware,
    District of Columbia, Iowa, Kansas,
    Kentucky, Louisiana, Maryland,
    Minnesota, Mississippi, Missouri,
    New Hampshire, New Jersey, New York,
    North Carolina, Ohio, Rhode Island,
    South Carolina, Vermont, Virginia,
    West Virginia
- Florida, Georgia, Illinois, Pennsylvania, Tennessee, Texas
- Arkansas, Indiana

### Middle School Teacher Prep Analysis: Wyoming

### PREPARING MIDDLE SCHOOL TEACHERS FOR COLLEGE-AND CAREER-READINESS STANDARDS

The middle school years are critical to students' education, but, too often, states fail to distinguish the knowledge and skills needed by middle school teachers from those needed by an elementary teacher. Middle school teachers should not only be prepared to teach grade-level content, but should also be prepared to meet the increased instructional requirements of college- and career-readiness standards for students.

Currently, Wyoming offers a middle school license to teach grades 5-8. Key licensing requirements for middle school teachers in Wyoming include:



# WYOMING MIDDLE SCHOOL TEACHER PREP SNAPSHOT



State requires teachers to pass a content test for each subject they teach.



State requires middle school teachers to hold a middle grade or secondary license.



Yes



Preparation and licensure requirements for middle school teachers must address more than just content knowledge; the key instructional shifts articulated in college- and career-readiness standards must also be incorporated. Wyoming's preparation and licensure requirements for middle school teachers are not aligned with the state's college- and career-readiness standards for students.

The state only requires middle school social studies teachers to pass a content test, which does not address incorporating literacy skills. Teacher standards also do not address these skills associated with its standards for students.

Wyoming has no requirements for the preparation of middle school teachers that address struggling readers.

#### Supporting Research

**Praxis Tests** 

www.ets.org/praxis

PTSB Rules and Regulations, Chapters 3 and 4

#### WYOMING RESPONSE TO ANALYSIS

Wyoming recognized the factual accuracy of this analysis.

#### **RECOMMENDATIONS**

Ensure that middle school teachers are prepared to meet the instructional requirements of college- and careerreadiness standards for students.

Incorporate informational text of increasing complexity into classroom instruction.

Either through testing frameworks or teacher standards, Wyoming should specifically address the instructional shifts toward building content knowledge and vocabulary through increasingly complex informational texts and careful reading of informational and literary texts associated with the state's college- and career-readiness standards for students.

Incorporate literacy skills as an integral part of every subject.

To ensure that middle school students are capable of accessing varied information about the world around them, Wyoming should include literacy skills and using text to build content knowledge in history/social studies, science, technical subjects and the arts.

### Support struggling readers.

Wyoming should articulate requirements ensuring that middle school teachers are prepared to intervene and support students who are struggling. While college- and career-readiness standards will increase the need for all middle school teachers to be able to help struggling readers to comprehend grade-level material, training for English language arts teachers in particular must emphasize identification and remediation of reading deficiencies.

### **RECOMMENDATIONS CONTINUED**

Require content testing in all core areas.

Wyoming should require subject-matter testing for all middle school teacher candidates in every core academic area they intend to teach as a condition of initial licensure. To ensure meaningful middle school content tests, the state should set its passing scores to reflect high levels of performance.

Close the loophole that allows teachers to add elementary grade levels to an existing license without demonstrating content knowledge.

Wyoming allows teachers to add new grade levels to certificates through institutional recommendation, without having to pass a content test. The state is urged to require that all teachers who add the middle grade levels to their certificates pass a rigorous subject-matter test to ensure content knowledge of all subject areas before they are allowed in the classroom.

gure 9 re states ensuring that new niddle school teachers are repared for the instructiona hifts associated with college nd career-readiness standar Alabama Alaska Arizona Arkansas California	Á	MCOROBATING LITE	SUPPORTING STRICE
iddle school teachers are	, %	, \ \\ \\ \\ \\ \\ \\ \\ \\ \\ \\ \\ \\	
repared for the instructiona	ا کی	\ \\ \&\ \&\ \&\ \&\ \&\ \&\ \&\ \&\ \&	
nifts associated with college		\ \Q'\\ \Z'\\ \Z'\\ \Z'\\ \Z'\\ \Z'\\ \Z'\\ \Z'\\ \Z'\\ \Z'\\\ \Z'\\ \Z'\\\ \Z'\\\ \Z'\\\ \Z'\\ \Z'\\\ \Z'\\\\	\\\\\\\\\\\\\\\\\\\\\\\\\\\\\\\\\\\\\\
nd career-readiness standar	ds? Si /	€ 8°	\ \ \ \ \ \ \ \ \ \ \ \ \ \ \ \ \ \ \
Alabama			
Alaska			
Arizona			
Arkansas			
California			
Colorado			
Connecticut			
Delaware			
District of Columbia			
Florida			
Georgia			
Hawaii			
Idaho			
Illinois			
Indiana			
lowa			
Kansas			
Kentucky			
Louisiana			
Maine			
Maryland			
Massachusetts			
Michigan			
Minnesota			
Mississippi			
Missouri			
Montana			
Nebraska			
Nevada			
New Hampshire			
New Jersey			
New Mexico			
New York			
North Carolina			
North Dakota			
Ohio			
Oklahoma			
Oregon			
Pennsylvania			
Rhode Island			
South Carolina			
South Dakota			
Tennessee			
Texas			
Utah			
Vermont			
Virginia			
Washington			
West Virginia			
Wisconsin			
WYOMING			

# SUMMARY OF MIDDLE SCHOOL TEACHER PREP FIGURES

### Figure 9

Requirements for instructional shifts associated with college- and career-readiness standards

### ■ Figure 10

Distinctions in licenses betweeen middle and elementary teachers

### Figure 11

Content test requirements

### ■ Figure 12

*Teacher Prep Review* findings about middle school teacher prep

Figure 10	K-8 LICENSE NOT C.	K-8 license offered for	swo
Do states distinguish	0,70		lassio ered
middle grade preparation from	SF.	100	% / % / % / % / % / % / % / % / % / % /
	Ž.	Programme Progra	ense /
elementary preparation?	K-81/k	K-816 Self-CO	K-8 license offered
Alabama			
Alaska			
Arizona			1
Arkansas			
California		2	
Colorado			
Connecticut			
Delaware			
District of Columbia			
Florida			
Georgia			
Hawaii Idaho			
Illinois			
Indiana			
lowa			
Kansas			
Kentucky			
Louisiana			
Maine			
Maryland			
Massachusetts			
Michigan	$\overline{}$		
Minnesota			
Mississippi			
Missouri			
Montana			
Nebraska			
Nevada			
New Hampshire			
New Jersey			
New Mexico			
New York			
North Carolina			
North Dakota			1
Ohio			
Oklahoma			3
Oregon			4
Pennsylvania			
Rhode Island			
South Carolina			
South Dakota			
Tennessee			
Texas			
Utah			
Vermont			
Virginia			
Washington West Virginia			
Wisconsin			1
WYOMING			
WIOLING			
	32	5	14



### **EXAMPLES OF BEST PRACTICE**

**Illinois** ensures that middle school teachers are prepared to meet the instructional requirements of college- and career-readiness standards for students. The state's new standards for the middle grades include the instructional shifts toward building content knowledge and vocabulary through increasingly complex texts and careful reading of informational and literary texts associated with these standards. The standards also address the needs of struggling readers.

Illinois's requirements connecting literacy to all subject areas are particularly noteworthy. All middle school teachers must understand "the role, perspective and purpose of text in specific disciplines" and be able to perform tasks such as scaffolding reading to allow students to understand and learn from challenging text; guiding reading discussions that require students to identify key ideas and details of a text; analyze craft and structure and critically evaluate the text; and model reading strategies to improve comprehension.

In addition, **Georgia**, **Mississippi**, **New Jersey** and **South Carolina** ensure that all middle school teacher candidates are adequately prepared to teach middle school-level content. None of these states offers a K-8 generalist license and all require passing scores on subject-specific content tests. Georgia, Mississippi and South Carolina explicitly require at least two content-area minors, and New Jersey requires a content major along with a minor for each additional area of certification.

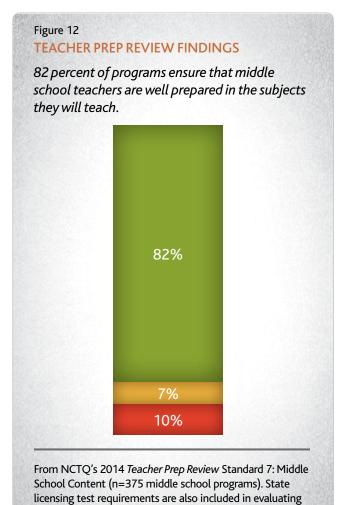
<sup>1.</sup> Offers 1-8 license.

<sup>2.</sup> California offers a K-12 generalist license for all self-contained classrooms.

 $<sup>\ \ 3.</sup> With the \ exception \ of \ mathematics.$ 

<sup>4.</sup> Oregon offers 3-8 license.

Figure 11  Do middle school teachers have to pass an appropriate content test in every core subject they are licensed to teach?  Alabama Alaska Arizona Arizona Colorado Color	Figure 11			ibje <sub>ct</sub>	હ્યું /
Alaska	Do middle school teachers		/ 4	Ses /	test ,
Alaska			Sho	)]je / sk/	
Alaska	content test in every core		\$ 60°		
Alaska			\ \ \ \ \ \ \ \ \ \ \ \ \ \ \ \ \ \ \	(e,e,e)	, tes
Alaska	to teach?	ž. \	<i>S S S</i>	1 2/2	1 5 5
Arizona	Alabama				
Arkansas	Alaska				<b>1</b>
California	Arizona				
Colorado Connecticut Delaware District of Columbia Florida Georgia Hawaii Idaho Illinois Illi					
Delaware					2
Delaware					
District of Columbia					
Florida  Georgia  Hawaii  Idaho  Illinois  Illinois  Indiana  Iowa  Kansas  Kentucky  Louisiana  Maine  Maryland  Maryland  Massachusetts  Illinois  Indiana  Indiana					
Georgia					
Hawaii					
Idaho	_				
Illinois				<u></u> □ 3	
Indiana					
Cowa					
Kansas					_
Kentucky					
Maine					_
Maine		-			
Maryland         5  <					
Massachusetts		5			
Michigan					_
Minnesota			$\overline{\Box}$		
Missouri			П		
Missouri	Mississippi				
Nebraska					
Nevada	Montana				
New Hampshire	Nebraska				
New Jersey	Nevada				
New Mexico	New Hampshire			6	
New York         7  <	New Jersey				
North Carolina  North Dakota  Ohio  Oklahoma  Oregon  Pennsylvania  Rhode Island  South Carolina  South Dakota  Tennessee  Texas  Utah  Vermont  Virginia  Washington  WYOMING	New Mexico				
North Dakota					
Ohio		8			
Oklahoma                                 Oregon                               Pennsylvania                             Rhode Island                             South Carolina                             South Dakota                               Tennessee                               Texas                               Utah                               Vermont                               Virginia                                 Washington                                 West Virginia                                   Wisconsin					
Oregon					
Pennsylvania Rhode Island South Carolina South Dakota Tennessee Texas Utah Vermont Virginia Washington Wyoming Wyoming					
Rhode Island  South Carolina  South Dakota  Tennessee  Texas  Utah  Vermont  Virginia  Washington  West Virginia  Wyoming  Wyoming  Wyoming  Wyoming  Wyoming  Ulan  Ula					
South Carolina  South Dakota  Tennessee  Texas  Utah  Vermont  Virginia  Washington  West Virginia  Wisconsin  WYOMING					
South Dakota					
Tennessee					
Texas					
Utah  Vermont  Virginia  Washington  West Virginia  Wisconsin  WYOMING					
Vermont  Virginia  Washington  West Virginia  Wisconsin  WYOMING					
Virginia  Washington  West Virginia  Wisconsin  WYOMING					
Washington					
West Virginia					
WYOMING   WYOMING					
WYOMING					
		27	2	15	7



1. Alaska does not require content tests for initial licensure.

this standard.

- 2. Candidates teaching multiple subjects only have to pass the elementary test. Single-subject credential does not require content test.
- 3. For K-8 license, Idaho also requires one single-subject test.
- 4. Illinois requires candidates to take a middle level core content test if a test is available. It is not clear that this will result in teachers passing a test in each subject and draft test frameworks are not yet available for review.
- 5. Maryland allows elementary teachers to teach in departmentalized middle schools if not less than 50 percent of the teaching assignment is within the elementary grades.
- 6. New Hampshire requires K-8 candidates to pass a middle school content test in one core area.
- 7. For nondepartmentalized classrooms, generalist in middle childhood education candidates must pass the new assessment with three subtests.
- 8. Teachers may have until second year to pass tests, if they attempt to pass them during their first year.

# **Secondary Teacher Preparation**

### **Key Components**

(The factors considered in determining the states' ratings for this topic.)

- The state should ensure that all secondary teachers are sufficiently prepared for the ways that collegeand career-readiness English language arts standards affect instruction of all subject areas. Specifically,
  - A. The state should require that all new secondary teachers are prepared to incorporate complex texts and academic language into instruction.
  - B. The state should ensure that all new secondary teachers are prepared to incorporate literacy skills as an integral part of every subject.
  - C. The state should ensure that all new secondary teachers of English language arts are prepared to support struggling readers.
- 2. The state should require that secondary teachers pass a licensing test in every subject they are licensed to teach.
- 3. The state should require secondary general science and general social studies teachers to pass a subject-matter test of each discipline they are licensed to teach.
- 4. The state should require that secondary teachers pass a content test when adding subject-area endorsements to an existing license.



### Secondary Teacher Prep Analysis: Wyoming

### PREPARING SECONDARY TEACHERS FOR COLLEGE- AND **CAREER-READINESS STANDARDS**

To be prepared to meet the instructional requirements of college- and career-readiness standards for their students, secondary teachers must be experts in the subject matter they teach. States should ensure that secondary teachers have sufficient content knowledge in all the subjects they are licensed to teach.

Currently, Wyoming offers single-subject secondary licenses to teach grades 6-12. Key licensing requirements for secondary school teachers in Wyoming include:



### **WYOMING** SECONDARY TEACHER PREP SNAPSHOT



State requires a content test to teach any single core subject.



State offers only single-subject science certifications or has appropriate requirements for teachers with general science license.



State offers only single-subject social studies certifications or has appropriate requirements for teachers with general social studies license.



State requires a content test in order to add an endorsement to a license.



Yes



Not only must secondary teachers possess strong backgrounds in content knowledge as required by college- and career-readiness standards, they must also be able to address the key instructional shifts associated with the standards. Regrettably, Wyoming's preparation and licensure requirements for secondary teachers do not ensure that teachers will be prepared to teach the state's college- and career-readiness standards for students.

Only secondary social studies are required to pass a content assessment, the Praxis II Social Studies: Content Knowledge test, which does not includes the instructional shifts toward building content knowledge and vocabulary through increasingly complex informational texts and careful reading of informational and literary texts associated with these standards.

Neither teacher standards nor secondary tests in other content areas address incorporating literacy skills.

Wyoming has no requirements for the preparation of secondary teachers that address struggling readers.

#### **RECOMMENDATIONS**

Ensure that secondary teachers are prepared to meet the instructional requirements of college- and careerreadiness standards for students.

Incorporate informational text of increasing complexity into classroom instruction.

Either through testing frameworks or teacher standards, Wyoming should specifically address the instructional shifts toward building content knowledge and vocabulary through increasingly complex informational texts and careful reading of informational and literary texts associated with the state's college- and career-readiness standards for students.

Incorporate literacy skills as an integral part of every subject.

To ensure that secondary students are capable of accessing varied information about the world around them, Wyoming should also include specific requirements regarding literacy skills and using text as a means to build content knowledge in history/social studies, science, technical subjects and the arts.

### Support struggling readers.

Wyoming should articulate requirements ensuring that secondary teachers are prepared to intervene and support students who are struggling. While college- and career-readiness standards will increase the need for all secondary teachers to be able to help struggling readers to comprehend grade-level material, training for English language arts teachers in particular must emphasize identification and remediation of reading deficiencies.

### **Supporting Research**

**Praxis Tests** 

www.ets.org/praxis

Wyoming Professional Teaching Standards Board Testing Requirements http://ptsb.state.wy.us/Licensure/TestingRequirements/tabid/73/Default.aspx

#### WYOMING RESPONSE TO ANALYSIS

Wyoming recognized the factual accuracy of this analysis.

#### **RECOMMENDATIONS CONTINUED**

### Require subject-matter testing for secondary teacher candidates.

As a condition of licensure, Wyoming should require its secondary teacher candidates to pass a content test in each subject area they plan to teach to ensure that they possess adequate subject-matter knowledge and are prepared to teach grade-level content.

### Require secondary teachers with umbrella certifications to pass a content test for each discipline they are licensed to teach.

By allowing general social studies and general science certifications—and only requiring general knowledge exams for each—Wyoming is not ensuring that these secondary teachers possess adequate subject-specific content knowledge. The state's required general social studies assessment combines all topical areas (e.g., history, geography, economics), and its required general science assessment combines subject areas that include biology, chemistry and physics. Neither assessment reports separate scores for each area. Therefore, candidates could answer many—perhaps all—chemistry questions, for example, incorrectly, yet still be licensed to teach chemistry to high school students. Further, Wyoming should require content tests as a condition of initial licensure.

### Require subject-matter testing when adding subject-area endorsements.

Wyoming should require passing scores on subject-specific content tests, regardless of other coursework or degree requirements, for teachers who are licensed in core secondary subjects and wish to add another subject area, or endorsement, to their licenses. While coursework may be generally indicative of background in a particular subject area, only a subject-matter test ensures that teachers know the specific content they will need to teach.

Figure 13  Are states ensuring that	ed ed	MI	SUPPORTING STRUCTS READERS
new secondary teachers		$\delta / \frac{1}{2}$	
are prepared for the	Š		15.
instructional shifts associate	ed 👸	25	
with college-and career-		\\ \\ \\ \\ \\ \\ \\ \\ \\ \\ \\ \\ \\	\ \\ \\ \\ \\ \\ \\ \\ \\ \\ \\ \\ \\ \
readiness standards?	¥5,		135
Alabama		, -, .	
Alaska			
Arizona			
Arkansas			
California			
Colorado			
Connecticut			
Delaware			
District of Columbia			
Florida			
Georgia			
Hawaii			
Idaho			
Illinois			
Indiana			
lowa			
Kansas			
Kentucky			
Louisiana			
Maine			
Maryland			
Massachusetts			
Michigan			
Minnesota			
Mississippi			
Missouri			
Montana Nebraska			
Nevada			
New Hampshire			
New Jersey			
New Mexico			
New York			
North Carolina			
North Dakota			
Ohio			
Oklahoma			
Oregon			
Pennsylvania			
Rhode Island			
South Carolina			
South Dakota			
Tennessee			
Texas			
Utah			
Vermont			
Virginia			
Washington			
West Virginia			
Wisconsin			
WYOMING			

# SUMMARY OF SECONDARY TEACHER PREP FIGURES

■ Figure 13

Requirements for instructional shifts associated with college- and career-readiness standards

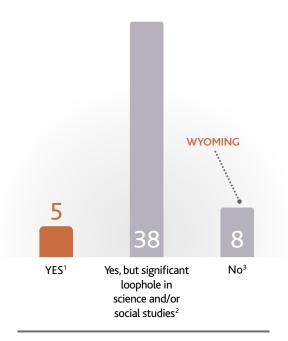
- **Figure 14**Content test requirements
- Figure 15

  Requirements for general science teachers
- Figure 16

  Requirements for general social studies teachers
- Figure 17

  Teacher Prep Review findings about secondary teacher prep

Figure 14 Do secondary teachers have to pass a content test in every subject area for licensure?



- 1. Strong Practice: Indiana, Minnesota, Missouri, South Dakota, Tennessee
- 2. Alabama, Arkansas, Connecticut, Delaware, District of Columbia, Florida, Georgia, Idaho, Illinois, Iowa, Kansas, Kentucky, Louisiana, Maine, Maryland, Massachusetts, Michigan, Mississippi, Nebraska, Nevada, New Hampshire, New Jersey, New Mexico, New York, North Carolina<sup>4</sup>, North Dakota, Ohio, Oklahoma, Oregon, Pennsylvania, Rhode Island, South Carolina, Texas, Utah, Vermont, Virginia, West Virginia, Wisconsin [For more on loopholes, see Figure 15 (science) and Figure 16 (social studies).}
- 3. Alaska<sup>5</sup>, Arizona<sup>6</sup>, California, Colorado, Hawaii, Montana, Washington, Wyoming
- 4. Teachers may have until second year to pass tests, if they attempt to pass them during their first year.
- 5. Alaska does not require content tests for initial licensure.
- 6. Candidates with a master's degree in the subject area do not have to pass a content test.



### **EXAMPLES OF BEST PRACTICE**

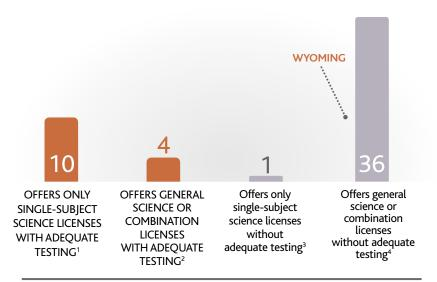
Arkansas has done more than other states to ensure that secondary teachers are prepared to meet the instructional requirements of college- and career-readiness standards for students. Not only does the state address the instructional shifts toward building content knowledge and vocabulary through increasingly complex informational texts and careful reading of informational and literary texts associated with these new standards in its educator competencies for secondary English language arts teachers, it also requires teachers to incorporate literacy skills into all content areas. For example, the secondary social studies competency to "incorporate disciplinary literacy" states that "reading competencies for literacy in history/social studies for grades 7-12 include the ability to read informational texts in history and social studies closely and critically to analyze the key ideas and details as well as craft and structure with the purpose of integrating knowledge and ideas both within and across texts." A similar competency exists for both the life science and physical science secondary certifications.

Indiana, Minnesota and Tennessee require that all secondary teacher candidates pass a content test to teach any core subject both as a condition of licensure and to add an additional field to a secondary license. Further, neither of these states offers secondary certification in general social studies or science; all teachers must be certified in a specific discipline.

Also worthy of mention is Missouri, which requires general social studies teachers to pass a multi-content test with six independently scored subtests. Missouri also offers a general science license that can only be used to teach general science courses. All other science teachers must be certified in a specific discipline.

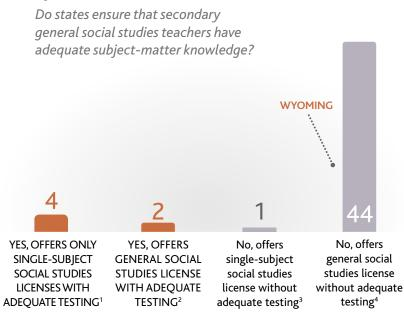
Figure 15

Do states ensure that secondary general science teachers have adequate subject-matter knowledge?

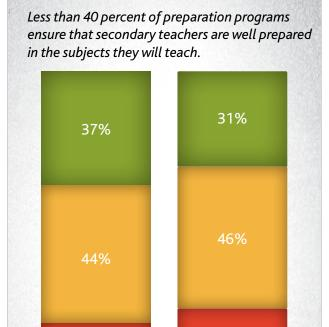


- 1. Strong Practice: Florida, Indiana, Kansas, Kentucky, Massachusetts, Minnesota, New York, South Dakota, Tennessee, Virginia
- 2. Strong Practice: Missouri, New Jersey, Rhode Island<sup>5</sup>, West Virginia<sup>5</sup>
- 3. California
- 4. Alabama, Alaska, Arizona<sup>6</sup>, Arkansas, Colorado, Connecticut, Delaware, District of Columbia, Georgia<sup>7</sup>, Hawaii, Idaho, Illinois, Iowa, Louisiana, Maine, Maryland, Michigan, Mississippi, Montana, Nebraska, Nevada, New Hampshire, New Mexico, North Carolina, North Dakota, Ohio, Oklahoma, Oregon, Pennsylvania, South Carolina, Texas, Utah, Vermont, Washington, Wisconsin, Wyoming
- 5. Teachers with the general science license may only teach general science courses.
- Arizona limits teachers with the general science license to teaching only general science courses.However, candidates with a master's degree in the subject area do not have to pass a content test.
- 7. Georgia's science test consists of two subtests.

Figure 16



- 1. Strong Practice: Georgia, Indiana, South Dakota, Tennessee
- 2. Strong Practice: Minnesota<sup>5</sup>, Missouri
- 3. Arizona<sup>6</sup>
- 4. Alabama, Alaska, Arkansas, California, Colorado, Connecticut, Delaware, District of Columbia, Florida, Hawaii, Idaho, Illinois, Iowa, Kansas, Kentucky, Louisiana, Maine, Maryland, Massachusetts, Michigan, Mississippi, Montana, Nebraska, Nevada, New Hampshire, New Jersey, New Mexico, New York, North Carolina, North Dakota, Ohio, Oklahoma<sup>7</sup>, Oregon, Pennsylvania, Rhode Island, South Carolina, Texas, Utah, Vermont, Virginia, Washington, West Virginia, Wisconsin, Wyoming
- 5. Minnesota's test for general social studies is divided into two individually scored subtests.
- 6. Candidates with a master's degree in the subject area do not have to pass a content test.
- 7. Oklahoma offers combination licenses without adequate testing.



**TEACHER PREP REVIEW FINDINGS** 

Undergraduate (n=765)

18%

Figure 17

Graduate (n=345)

23%

From NCTQ's 2014 *Teacher Prep Review* Standard 8: High School Content (n=1,110 high school programs). State licensing test requirements are also considered in evaluating this standard.

# Special Education Teacher Preparation

### **Key Components**

(The factors considered in determining the states' ratings for this topic.)

- The state should ensure that all special education teachers are sufficiently prepared for the ways that college- and career-readiness English language arts standards affect instruction of all subject areas. Specifically,
  - A. The state should ensure that all new secondary special education teachers are prepared to support struggling readers.
  - B. The state should require that all new secondary special education teachers are prepared to incorporate complex texts and academic language into instruction.
  - C. The state should ensure that all new secondary special education teachers are prepared to incorporate literacy skills as an integral part of every subject.
- 2. The state should require that new elementary special education teachers pass a rigorous test of reading instruction in order to attain licensure.
- 3. The state should not permit special education teachers to teach on a K-12 license that does not differentiate between the preparation of elementary teachers and that of secondary teachers.
- 4. All elementary special education candidates should be required to pass a subject-matter test for licensure that is no less rigorous than what is required of general education candidates.
- The state should ensure that secondary special education teachers possess adequate content knowledge.



### Special Education Teacher Prep Analysis: Wyoming

### PREPARING SPECIAL EDUCATION TEACHERS FOR **COLLEGE- AND CAREER-READINESS STANDARDS**

Although most special education students are expected to meet the same high college- and career-readiness standards as typical students, too many states set an even lower bar for the preparation and licensure requirements of special education teachers. States must ensure that special education teachers are well grounded in all of the subject matter they will be licensed to teach.

Currently, Wyoming offers a K-12 special education certification, in addition to grade-specific options for K-6, 5-8 and 6-12. Key licensing requirements for special education teachers in Wyoming include:



### **WYOMING** SPECIAL ED TEACHER PREP SNAPSHOT



X State only offers discrete elementary and secondary special education licenses.



Elementary subject-matter test required for special education license.



Secondary test in at least one subject area required for secondary special education license.



Yes



Special education teachers must also be prepared for the key instructional shifts that differentiate college- and career-readiness standards from previous student standards. Regrettably, Wyoming's preparation and licensure requirements for special education teachers are not aligned with the state's college- and career-readiness standards for students.

Wyoming does not require its special education teachers who teach the elementary grades to pass a rigorous test of reading instruction. The state does not require content testing, and teacher standards do not address informational texts or literacy skills.

Wyoming has no requirements for the preparation of elementary or secondary special education teachers that address struggling readers.

### **Supporting Research**

**Praxis Test Requirements** www.ets.org

#### WYOMING RESPONSE TO ANALYSIS

Wyoming recognized the factual accuracy of this analysis.

#### **RECOMMENDATIONS**

**Ensure that special education teachers** are prepared to meet the instructional requirements of college- and careerreadiness standards for students.

Require all special education teacher candidates who teach elementary grades to pass a rigorous assessment in the science of reading instruction.

Wyoming should require a rigorous reading assessment tool to ensure that its elementary special education teacher candidates are adequately prepared in the science of reading instruction before entering the classroom. The assessment should clearly test knowledge and skills related to the science of reading and address all five instructional components of scientifically based reading instruction: phonemic awareness, phonics, fluency, vocabulary and comprehension. If the test is combined with an assessment that also tests general pedagogy or elementary content, it should report a subscore for the science of reading specifically. Elementary special education teachers who do not possess the minimum knowledge in this area should not be eligible for licensure.

Incorporate informational text of increasing complexity into classroom instruction.

Either through testing frameworks or teacher standards, Wyoming should specifically address the instructional shifts toward building content knowledge and vocabulary through increasingly complex informational texts and careful reading of informational and literary texts associated with the state's college- and career-readiness standards for students.

Incorporate literacy skills as an integral part of every subject.

To ensure that special education students are capable of accessing varied information about the world around them, Wyoming should also include specific requirements regarding literacy skills and using text as a means to build content knowledge in history/social studies, science, technical subjects and the arts.

#### **RECOMMENDATIONS CONTINUED**

### Support struggling readers.

Wyoming should articulate requirements ensuring that all special education teachers are prepared to intervene and support students who are struggling with reading. With reading difficulties generally representing the primary reason for special education placements, it is essential that all special education teachers have the knowledge and skills to diagnose and support students with literacy needs.

### ■ End licensure practices that fail to distinguish between the skills and knowledge needed to teach elementary grades and secondary grades.

It is virtually impossible and certainly impractical for Wyoming to ensure that a K-12 special education teacher knows all the subject matter he or she is expected to be able to teach, especially considering state and federal expectations that special education students should meet the same high standards as other students. While the broad K-12 umbrella may be appropriate for teachers of low-incidence special education students, such as those with severe cognitive disabilities, it is deeply problematic for the overwhelming majority of high-incidence special education students, who are expected to learn grade-level content.

### ■ Require that elementary special education candidates pass a rigorous content test as a condition of initial licensure.

To ensure that special education teacher candidates who will teach elementary grades possess sufficient knowledge of the subject matter at hand, Wyoming should require a rigorous content test that reports separate passing scores for each content area. Wyoming should also set these passing scores to reflect high levels of performance. Failure to ensure that teachers possess requisite content knowledge deprives special education students of the opportunity to reach their academic potential.

### ■ Ensure that secondary special education teachers possess adequate content knowledge.

Secondary special education teachers are frequently generalists who teach many core subject areas. While it may be unreasonable to expect secondary special education teachers to meet the same requirements for each subject they teach as other teachers who teach only one subject, Wyoming's current policy of requiring no subject-matter testing is problematic and will not help special education students to meet rigorous learning standards. To provide a middle ground, Wyoming should consider a customized HOUSSE route for new secondary special education teachers and look to the flexibility offered by the Individuals with Disabilities Education Act (IDEA), which allows for a combination of testing and coursework to demonstrate requisite content knowledge in the classroom.

Figure 18	e ege- 030		SUPPORTING STATES
Are states ensuring that new special	Š		\$ \ \ \ \ \ \ \ \ \ \ \ \ \ \ \ \ \ \ \
education teachers are prepared for the	, Š	\ \&\ \&\	
instructional shifts associated with colle	ege- 🖫	185	
and career-readiness standards?	5	/ <b>*</b> * * .	32
Alabama			
Alaska			
Arizona			
Arkansas			
California			
Colorado			
Connecticut			
Delaware			
District of Columbia			
Florida			
Georgia			
Hawaii			
Idaho			
Illinois			
Indiana Iowa			
Kansas			
Kentucky			
Louisiana			
Maine			
Maryland			
Massachusetts			
Michigan	Ē		
Minnesota	П		
Mississippi			
Missouri			
Montana			
Nebraska			
Nevada			
New Hampshire			
New Jersey			
New Mexico			
New York			
North Carolina			
North Dakota			
Ohio			
Oklahoma			
Oregon			
Pennsylvania Rhode Island			
South Carolina			
South Dakota			
Tennessee			
Texas			
Utah			
Vermont			
Virginia			
Washington			
West Virginia			
Wisconsin			
WYOMING		П	

### SUMMARY OF SPECIAL EDUCATION **TEACHER PREP FIGURES**

### Figure 18

Requirements for instructional shifts associated with college- and career-readiness standards

### Figure 19

Distinctions in licenses between elementary and secondary teachers

### Figure 20

Content test requirements

### Figure 21

Science of reading requirements

### Figure 22

Teacher Prep Review findings about special education teacher prep



### **EXAMPLES OF BEST PRACTICE**

Although all states have weaknesses when it comes to special education teachers' preparedness to meet the instructional requirements of college- and careerreadiness standards for students, both Indiana and New York are notable for addressing the instructional shifts toward building content knowledge and vocabulary through increasingly complex informational texts and careful reading of informational and literary texts associated with these standards.

Unfortunately, states are also weak in other areas of special education teacher preparation. However, three states—Missouri, New York and Rhode Island—are worthy of mention for taking steps in the right direction in ensuring that all special education teachers know the subject matter they are required to teach. These three states require that elementary special education candidates pass the same elementary content tests, which are comprised of individual subtests, as general education elementary teachers.

Secondary special education teachers in New York must pass a multi-subject content test for special education teachers comprised of three separately scored sections. Rhode Island requires its secondary special education teachers to hold certification in another secondary area. Secondary special education teachers in Missouri can either take a multi-subject test comprised of four separately scored sections or a single-subject secondary assessment.

Figure 19	_	Offes K-12 and	Scation
Do states distinguish	FF.	OF D	Pertit
between elementary	0.1		
and secondary special	5. F. S.	\ \ <del>`</del> \\ \ <del>`</del> \\ \\ \\ \\ \\ \\ \\ \\ \\ \\ \\ \\ \\	\$ 03.75 \$ 03.75
education teachers?	877	7.66 13/6	Offe.
	75	/ 00	, 00
Alabama			
Alaska			
Arizona			
Arkansas California			
Colorado			
Connecticut			
Delaware			
District of Columbia			
Florida			
Georgia			
Hawaii			
Idaho			
Illinois			
Indiana			$\overline{}$
lowa		П	П
Kansas			
Kentucky			
Louisiana			
Maine			
Maryland			
Massachusetts			
Michigan			
Minnesota			
Mississippi			
Missouri	1		
Montana			
Nebraska			
Nevada			
New Hampshire			
New Jersey	1		
New Mexico			
New York			
North Carolina			
North Dakota			
Ohio			
Oklahoma	<u></u> □ 1		
Oregon			
Pennsylvania			
Rhode Island			
South Carolina			
South Dakota			
Tennessee Texas			
Utah			
Vermont	1		
Virginia			
Washington			
West Virginia			
Wisconsin			
WYOMING			
	16	12	23

Figure 20
Which states require subject-matter testing for special education teachers?


Elementary Subject-Matter Test				
Required for an	Alabama, Iowa, Louisiana,			
elementary special education license	Massachusetts, Missouri <sup>1</sup> , New Jersey, New York, Pennsylvania <sup>2</sup> , Rhode Island, West Virginia <sup>3</sup> , Wisconsin			
Required for a K-12 special education license	Colorado, Idaho, North Carolina			
Secondary Subject-Matter Test(s)				
Tests in all core subjects required for secondary special education license	Missouri¹, New York⁴, Wisconsin⁵			
Test in at least one subject required for secondary special education license	Louisiana, New Jersey, Pennsylvania <sup>2</sup> , Rhode Island, West Virginia <sup>3</sup>			
Required for a K-12 special education license	None			
Missouri offers a K-12 certification but candidates must pass either the elementary multi-content assessment or the middle/secondary multi-content assessment.				
2. In Pennsylvania, a candidate who opts for dual certification in elementary or secondary special education and as a reading specialist does not have to take a content test.				
certification in early childhood, which	special education candidates to earn dual would not require a content test. Secondary a dual certification as a reading specialist are			
4. New York requires a multi-subject content test specifically geared to secondary special education candidates. It is divided into three subtests.				
C Wisconsin requires a middle school level content area test which does not report				

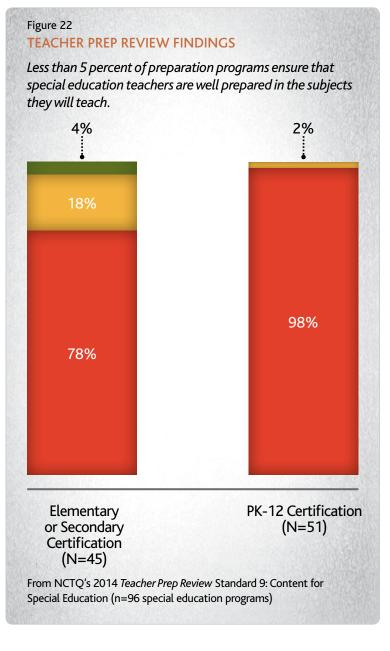
Figure 19

subscores for each area.

5. Wisconsin requires a middle school level content area test which does not report

Missouri, New Jersey, Oregon and Vermont issue a K-12 certificate, but candidates must meet discrete elementary and/or secondary requirements.





These states do not offer a standalone early childhood certification that includes elementary grades or the state's early childhood certification is the de facto license to teach elementary grades.

# **Admission into Teacher Preparation**

### **Key Components**

(The factors considered in determining the states' ratings for this topic.)

- 1. The state should limit admission to teacher preparation programs to candidates in the top half of the college-going population.
- 2. The state should require teacher candidates to pass a test of academic proficiency that assesses reading, writing and mathematics skills as a criterion for admission to teacher preparation programs. Alternatively, academic proficiency could be demonstrated by grade point average.



### Admission into Teacher Prep Analysis: Wyoming

### RAISING THE BAR FOR TEACHER PREP THROUGH HIGHER ADMISSION STANDARDS

NCTQ has repeatedly found that too many teacher preparation programs are in need of major improvement, graduating first-year teachers lacking skills and content knowledge adequate to thrive in the classroom. One important way states can raise the bar for teacher preparation programs is to set more ambitious admission requirements for new elementary, secondary and special education teachers. This is even more relevant and important as the increasing expectations of college- and career-readiness standards demand more from teachers academically. A key criterion for admissions is evidence of a strong academic background, and states should require programs to select candidates from the top half of the college-going population. Countries like Singapore and Finland are even more restrictive in admissions; the top half goal is realistic and achievable while representing a significantly higher standard for programs throughout the United States. Until recently, few states had rigorous academic standards for admission, but with states like Rhode Island and Delaware significantly raising the bar by taking the lead in establishing higher standards and new accreditation requirements from CAEP, this is beginning to change.



### **WYOMING**

**ADMISSION INTO TEACHER PREP SNAPSHOT** 



State requires a minimum GPA of 3.0 for admission into teacher prep.



State requires a test normed to college-bound population prior to admission to prep program.



Yes



No

Wyoming does not require prospective teachers to pass a test of academic proficiency as a criterion for admission to teacher preparation programs or any time thereafter.

### WYOMING RESPONSE TO ANALYSIS

While not asked to respond to the full analysis for this section, Wyoming did not indicate any policy updates related to admission to teacher preparation.

### **RECOMMENDATIONS**

 Require that teacher preparation programs screen candidates for academic proficiency prior to admission.

Teacher preparation programs that do not screen candidates invest considerable resources in individuals who may not be able to successfully complete the program and pass licensing tests. Candidates in need of additional support should complete remediation before entering the program to avoid the possibility of an unsuccessful investment of significant public tax dollars. Wyoming should require candidates to pass a test of academic proficiency that assesses reading, mathematics and writing prior to program admission. Alternatively, the state could require a minimum grade point average to establish that candidates have a strong academic history.

Require that programs use a common admissions test normed to the general college-bound population.

Wyoming should require programs to use an assessment demonstrating that candidates are academically competitive with all peers, regardless of their intended profession. Requiring a common test normed to the general college population would allow for the selection of applicants in the top half of their class while also facilitating program comparison.

 Consider requiring candidates to pass subject-matter tests as a condition of admission into teacher programs.

In addition to ensuring that programs require a measure of academic performance for admission, Wyoming might also want to consider requiring content testing prior to program admission as opposed to at the point of program completion. Program candidates are likely to have completed coursework that covers related test content in the prerequisite classes required for program admission. Thus, it would be sensible to have candidates take content tests while this knowledge is fresh rather than wait two years to fulfill the requirement, and candidates lacking sufficient expertise would be able to remedy deficits prior to entering formal preparation.

Figure 23	, L	42/2	, fet   fet	r / r after am
Do states measure the		ON TO SEE SEE SEE SEE SEE SEE SEE SEE SEE SE	before Progr	No test required
academic proficiency o		E SE	only Prepare	
teacher candidates?	\$ 8		of the state of th	0.40 1
	53		issi A ta Adida	pleti, test
	~ 8 \$	/ ~ & &	§/~ @ §	\$/ 8
Alabama				
Alaska				
Arizona Arkansas				
California				
Colorado				
Connecticut				
Delaware				
District of Columbia	1			
Florida				
Georgia				
Hawaii	1			
Idaho				
Illinois				
Indiana				
lowa				
Kansas				
Kentucky				
Louisiana	1			
Maine				
Maryland				
Massachusetts Michigan	1			
Michigan Minnesota				
Mississippi				
Missouri				
Montana				
Nebraska			П	
Nevada				
New Hampshire				
New Jersey	1			
New Mexico				
New York	1			
North Carolina	1			
North Dakota				
Ohio				
Oklahoma		2		
Oregon				Ц
Pennsylvania  Phodo Island				
Rhode Island South Carolina	1			
South Carolina South Dakota				
Tennessee				
Texas				
Utah	1			
Vermont				
Virginia	1			
Washington				
West Virginia				
Wisconsin				
WYOMING				
	13	18	13	7
		.0		•

# SUMMARY OF ADMISSION INTO TEACHER PREP FIGURES

- Figure 23

  Test of academic proficiency requirements
- Figure 24

  GPA requirements
- Figure 25

  Teacher Prep Review findings about admissions



### EXAMPLES OF BEST PRACTICE

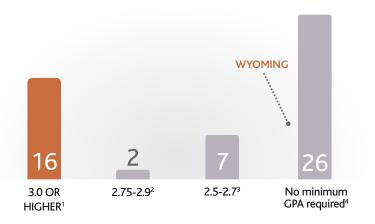
While many states now require CAEP accreditation which includes a standard requiring strong admission practices, **Rhode Island** and **Delaware** have set requirements independent of the accreditation process, ensuring that the states' expectations are clear. Both states require a test of academic proficiency normed to the general college-bound population rather than a test that is normed just to prospective teachers. Delaware also requires teacher candidates to have a 3.0 GPA or be in the top 50th percentile for general education coursework completed. Rhode Island also requires an average cohort GPA of 3.0, and, beginning in 2016, the cohort mean score on nationally-normed tests such as the ACT, SAT or GRE must be in the top 50th percentile. In 2020, the requirement for the mean test score will increase from the top half to the top third.

Requirements for admissions test normed to college-bound population is based on CAEP accreditation standards, not state's own admission policy.

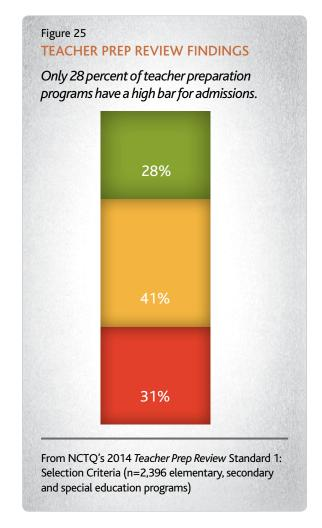
<sup>2.</sup> Candidates in Oklahoma also have the option of gaining admission with a 3.0 GPA.

Figure 24

Do states require a minimum GPA for admission to teacher prep?



- Strong Practice: Delaware, District of Columbia<sup>5</sup>, Georgia<sup>6</sup>, Hawaii<sup>5</sup>, Louisiana<sup>5</sup>, Michigan<sup>5</sup>, Mississippi<sup>6</sup>, New Jersey<sup>6</sup>, New York<sup>5</sup>, North Carolina<sup>5</sup>, Oklahoma<sup>7</sup>, Pennsylvania<sup>8</sup>, Rhode Island, South Carolina<sup>5</sup>, Utah, Virginia<sup>5</sup>
- 2. Kentucky, Texas
- 3. Alabama, Arkansas, Connecticut<sup>9</sup>, Florida, Nebraska, South Dakota, Wisconsin<sup>10</sup>
- Alaska, Arizona, California, Colorado, Idaho, Illinois, Indiana, Iowa, Kansas, Maine, Maryland, Massachusetts, Minnesota, Missouri, Montana, Nevada, New Hampshire, New Mexico, North Dakota, Ohio, Oregon, Tennessee, Vermont, Washington, West Virginia, Wyoming
- 5. Required minimum GPA of 3.0 is based on CAEP accreditation standards, not state's own admission policy.
- 6. The 3.0 GPA requirement is a cohort average; individual candidates in Mississippi and New Jersey must have a 2.75 GPA. Individual candidates in Georgia must have a 2.5 GPA.
- 7. Candidates in Oklahoma also have the option of gaining admission by passing a basic skills test.
- 8. Students can also be admitted with a combination of a 2.8 GPA and qualifying scores on the basic skills test or SAT/ACT.
- 9. Connecticut requires a B- grade point average for all undergraduate courses.
- 10. The GPA admission requirement is 2.5 for undergraduate and 2.75 for graduate programs.



# **Teacher Preparation Program Accountability**

### **Key Components**

(The factors considered in determining the states' ratings for this topic.)

- The state should incorporate preparation to teach to college- and career-readiness standards into its accountability requirements for teacher preparation programs.
- 2. The state should collect data that connects student achievement gains to teacher preparation programs. Such data can include value-added or growth analyses conducted specifically for this purpose or evaluation ratings that incorporate objective measures of student learning to a significant extent.
- 3. The state should establish the minimum standard of performance for each category of data. Programs should be held accountable for meeting these standards, with articulated consequences for failing to do so, including loss of program approval.
- 4. The state should produce and publish on its website an annual report card that shows all the data the state collects on individual teacher preparation programs.
- The state should retain full authority over its process for approving teacher preparation programs.



How well are states ensuring that teacher preparation programs are accountable for their performance?

- Alaska, Connecticut, District of Columbia, Hawaii, Idaho, Minnesota, Nebraska, New York, North Dakota, South Dakota, Utah, WYOMING
- Arizona, Arkansas, California,
  Illinois, Iowa, Kansas, Maine, Maryland,
  Mississippi, Missouri, Montana,
  New Hampshire, Oklahoma, Oregon,
  Pennsylvania, Vermont, Virginia,
  West Virginia
- Alabama, Indiana, Kentucky,
  Massachusetts, Nevada, New Jersey,
  New Mexico, South Carolina,
  Washington, Wisconsin
- Colorado, Delaware, Florida, Georgia,
  Michigan, North Carolina, Ohio,
  Rhode Island, Tennessee, Texas
- 1 Louisiana

### Teacher Prep Program Accountability Analysis: Wyoming

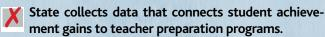
## HOLDING PREPARATION PROGRAMS ACCOUNTABLE FOR RESULTS

The ultimate goal of teacher preparation programs should be to produce teachers who are effective in educating their students and ensure that they are ready for college and career. As programs operate by virtue of state approval, it is the state's responsibility to connect approval to accountability measures that ensure high performance. While this goal may have been hard to assess a few years ago, that is no longer the case. Redesigned evaluations of teacher effectiveness in the majority of states offer an opportunity for states to collect meaningful objective data on the performance of program graduates. To date, few states connect their process of approving teacher preparation programs to measurable outcome data about programs' graduates.



### **WYOMING**

### TEACHER PREP ACCOUNTABILITY SNAPSHOT



- State collects other meaningful data that reflect program performance.
- State has set minimum standards for program performance.
- State publishes an annual report card on its own website.
- X State retains full authority over its approval process.



Yes



No

Wyoming's approval process for its traditional and alternate route teacher preparation programs does not hold programs accountable for the quality of the teachers they produce.

Most importantly, Wyoming does not collect or report data that connect student achievement gains to teacher preparation programs. The state also fails to collect other objective, meaningful data to measure the performance of teacher preparation programs, and it does not apply any transparent, measurable criteria for conferring program approval. Wyoming collects programs' annual summary licensure test pass rates (80 percent of program completers must pass their licensure exams). However, the 80 percent pass-rate standard, while common among many states, sets the bar quite low and is not a meaningful measure of program performance.

#### **RECOMMENDATIONS**

Collect data that connect student achievement gains to teacher preparation programs.

As one way to measure whether programs are producing effective classroom teachers, Wyoming should consider the academic achievement gains of students taught by programs' graduates, averaged over the first three years of teaching. Data that are aggregated to the institution (e.g., combining elementary and secondary programs) rather than disaggregated to the specific preparation program are not useful for accountability purposes. Such aggregation can mask significant differences in performance among programs.

Report other meaningful data that reflect program performance.

Although measures of student growth are an important indicator of program effectiveness, they cannot be the sole measure of program quality for several reasons, including the fact that many programs may have graduates whose students do not take standardized tests. The accountability system must therefore include other objective measures that show how well programs are preparing teachers for the classroom, such as:

- 1. Evaluation results from the first and/or second year of teaching;
- Satisfaction ratings by school principals and teacher supervisors of programs' student teachers, using a standardized form to permit program comparison;
- Average raw scores of teacher candidates on licensing tests, including academic proficiency, subject matter and professional knowledge tests;
- 4. Number of times, on average, it takes teacher candidates to pass licensing tests
- 5. Five-year retention rates of graduates in the teaching profession.

Further, in the past three years, no programs in Wyoming have been identified as low performing—an additional indicator that programs lack accountability. The state's website does not include a report card that allows the public to review and compare program performance.

In Wyoming, there is some overlap of accreditation and state approval. Review teams are comprised solely of CAEP members, and the state has delegated its program review process to CAEP.

### **Supporting Research**

PTSB Rules and Regulations, Chapter 4

Title II State Reports
https://title2.ed.gov
www.ncate.org
Accreditation Framework
http://www.ctc.ca.gov/educator-prep/accred-alignment.html
www.ncate.org

#### WYOMING RESPONSE TO ANALYSIS

While not asked to respond to the full analysis for this section, Wyoming did not indicate any policy updates related to teacher prep program accountability.

#### RECOMMENDATIONS CONTINUED

### Establish the minimum standard of performance for each category of data.

Merely collecting the types of data described above is insufficient for accountability purposes. The next and perhaps more critical step is for the state to establish precise minimum standards for teacher preparation program performance for each category of data. Wyoming should be mindful of setting rigorous standards for program performance, as its current requirement that 80 percent of program completers must pass their licensing exams is too low a bar. Programs should be held accountable for meeting rigorous standards, and there should be consequences for failing to do so, including loss of program approval.

### Publish an annual report card on the state's website.

Wyoming should produce an annual report card that shows all the data the state collects on individual teacher preparation programs, which should be published on the state's website at the program level for the sake of public transparency. Data should be presented in a manner that clearly conveys whether programs have met performance standards.

### Maintain full authority over the process for approving teacher preparation programs.

Wyoming should ensure that it is the state that considers the evidence of program performance and makes the decision about whether programs should continue to be authorized to prepare teachers.

Figure 26	AN.	MECTED	
	\$ \times	15 / S	DATA PUBLICIY
Do states hold teacher	28	\\\\\\\\\\\\\\\\\\\\\\\\\\\\\\\\\\\\\\	7 23
preparation programs			ZZZ
accountable?	8g /	1 5 2 E	Q <sup>₹</sup> / <sub>7</sub>
Alabama Alaska		<b>□</b> 1	
Arizona			
Arkansas			
California			
Colorado			
Connecticut			
Delaware			
District of Columbia			
Florida			2
Georgia			
Hawaii			
Idaho			
Illinois			
Indiana			
lowa			
Kansas			
Kentucky			2
Louisiana			2
Maine	<b>1</b>		
Maryland	3		
Massachusetts			
Michigan		1	
Minnesota			
Mississippi	1		
Missouri			
Montana	1		
Nebraska			
Nevada <sup>1</sup>			
New Hampshire			
New Jersey			
New Mexico			
New York			
North Carolina			2
North Dakota			
Ohio <sup>1</sup>			
Oklahoma			
Oregon			
Pennsylvania Rhode Island	1		
South Carolina <sup>1</sup>			
South Carolina South Dakota			
Tennessee			
Texas			
Utah			
Vermont			
Virginia	1		
Washington			
West Virginia	1		
Wisconsin			
WYOMING			
	35	4	18

### SUMMARY OF TEACHER PREP PROGRAM **ACCOUNTABILITY FIGURES**

Figure 26

Accountability requirements

Figure 27

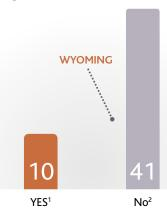
Use of student achievement data



### **EXAMPLES OF BEST PRACTICE**

No state has yet implemented a full accountability system for teacher preparation that features data, including student achievement gains, connected to teacher preparation programs (not just the institution level); has clear minimum standards of performance for those data; and publishes the results for use by prospective teachers, hiring school districts and the general public. Some states are well on their way. Georgia and Louisiana collect student achievement gains and set minimum standards of performance, while Ohio and Tennessee have published report cards that include connections to student achievement gains.

Figure 27 Do states connect student achievement data to teacher preparation programs?



- 1. Strong Practice: Colorado, Delaware, Florida, Georgia, Louisiana, North Carolina, Ohio, Rhode Island, Tennessee, Texas
- 2. Alabama, Alaska, Arizona, Arkansas, California, Connecticut, District of Columbia<sup>3</sup>, Hawaii<sup>3</sup>, Idaho, Illinois, Indiana, Iowa, Kansas, Kentucky, Maine, Maryland³, Massachusetts, Michigan, Minnesota, Mississippi, Missouri, Montana, Nebraska, Nevada, New Hampshire, New Jersey, New Mexico, New York<sup>3</sup>, North Dakota, Oklahoma, Oregon, Pennsylvania, South Carolina, South Dakota, Utah, Vermont, Virginia, Washington, West Virginia,
- 3. Included in state's Race to the Top plan, but not in policy or yet implemented.

- 1. For traditional preparation programs only.
- 2. State does not distinguish between alternate route programs and traditional preparation programs in public reporting.
- 3. For alternate routes only.

### Teacher Preparation Policy Priorities for Wyoming

# Prepare all teachers to meet the instructional shifts of college- and career-readiness standards for students.

- Strengthen preparation requirements to ensure teacher candidates have the ability to address the use of informational texts as
  well as incorporate complex informational texts into classroom instruction.
   Priority for elementary, middle, secondary and special education teacher preparation.
- Through testing frameworks or teacher standards, include literacy skills and using text to build content knowledge in history/ social studies, science, technical subjects and the arts.
   Priority for elementary, middle, secondary and special education teacher preparation.
- Ensure teachers are prepared to intervene and support students who are struggling with reading.
   Priority for elementary, middle, secondary and special education teacher preparation.

### Additional priorities for elementary teacher preparation:

- Require a rigorous assessment in the science of reading instruction.
- Require early childhood education teachers who teach at the elementary level to pass a content test with separate passing scores for each of the core subject areas.
- Require a content specialization in an academic subject area.

### Additional priorities for middle school teacher preparation:

• Require teacher candidates to pass a content test in every core area they are licensed to teach.

### Additional priorities for secondary teacher preparation:

- Require secondary candidates to pass a content test in each subject they are licensed to teach.
- Require secondary science and social studies teachers to pass a content test for each discipline they are licensed to teach.

### Additional priorities for special education teacher preparation:

- Eliminate the K-12 special education certificate, and require licenses that differentiate between preparation of elementary and secondary teacher candidates.
- Require elementary special education candidates to pass a rigorous content test as a condition of initial licensure, as well as a rigorous assessment in the science of reading instruction.
- Ensure secondary special education teachers possess adequate content knowledge for the grades and subjects they teach.

### Raise admission requirements:

• Limit admission to teacher preparation programs to candidates in the top half of the college-going population, measured by a test normed to the general college-bound population or minimum GPA.

### Hold preparation programs accountable:

- Collect performance data to monitor programs, including student achievement gains.
- Set minimum standards for program performance with consequences for failure to meet those standards.
- Publicly report performance data.

